## Important Notice Regarding the College Choice Tuition Savings Program

Legislation affecting New York's College Choice Tuition Savings Program was enacted after the instructions for nonresident Form IT-203 for tax year 2000 were printed.

The new rules covering amounts you contributed or withdrew under this program are spelled out in <u>Notice N-00-22</u>, which can be viewed at this location. **If you are a participant in the College Choice Tuition Savings Program, please be sure and see Notice N-00-22, and follow the instructions it contains.** 



New York State Department of Taxation and Finance

## Nonresident and Part-Year Resident Income Tax Return

New York State • City of New York • City of Yonkers

## **Instructions for Form IT-203**

#### Highlights for 2000 (see page 2 for more detailed information)

- E-file direct debit payment option added
- Credit card payment option added (see page 9)
- · Estimated tax account reconciliation on Web site
- New York City nonresident earnings tax eliminated
- Lottery winnings now taxable for nonresidents in certain cases
- Your social security number(s) must be entered on your form
- New York State earned income and child and dependent care credits increased

• You may contribute to the new Alzheimer's Disease Assistance Fund

IT-203-I

Instructions

- New York City school tax credit increased for part-year residents under 65
- New York City resident tax rate reduced
- Yonkers tax rates reduced
- New industrial and manufacturing business (IMB) credit
- Two new qualified emerging technology company (QETC) credits
- Merger and acquisition rules changed

# NEW YORK

## Think e-file... It's easy, fast, and safe.

See page 9 and log on to **www.tax.state.ny.us/elf** for more information.

## This booklet also contains:

- Instructions for Form IT-203-ATT, Income Allocation and Itemized Deduction
- Instructions for Form IT-203-B, Other New York State and City of New York Taxes and Tax Credits
- Instructions for Form IT-215, Claim for Earned Income Credit
- Instructions for Form IT-216, Claim for Child and Dependent Care Credit
- Form IT-2104, Employee's Withholding Allowance Certificate
- Form IT-2104.1, New York State, City of New York, and City of Yonkers Certificate of Nonresidence and Allocation of Withholding Tax

## From Commissioner Arthur J. Roth: Dear New York Taxpayer....

The last six years have been a time of tremendous revitalization in the Empire State under Governor Pataki's leadership. Employment is up, and we lead the nation in cutting taxes, allowing us all to enjoy the benefits of a robust and expanding economy. The key to this revitalization has been the return of New York State to a sound financial foundation. At the same time, we have made government more responsive to the people we serve.

Here at the Department of Taxation and Finance, I'm proud of the role we've been able to play in those achievements. The tax regulations are simpler and easier to understand – in part because we took a hard look at all of our regulations, eliminating one quarter of them and simplifying others. Virtually every major tax has been cut, resulting in nearly \$41 billion in cumulative tax cuts. Businesses have responded positively to these changes, creating more than 700,000 new jobs, while New Yorkers are keeping more of their hard-earned pay. Clearly, New York is in the midst of an exciting renaissance.

But I feel strongly that the best is yet to come, and the Department will do its part in making that a reality.

That's why we have focused much of our energy on providing the very best customer service possible. Our employees are better trained and equipped than ever before to provide taxpayers with any assistance they may need. Advances in technology are resulting in a "Department Without Walls," where taxpayers may conduct much of their business from the comfort of their homes or offices. For example, you can now check your estimated tax balance and reconcile your

account by accessing our Web site at *www.tax.state.ny.us* and clicking the *Online Services* tab. You can also *e-file* now and pay electronically later. By harnessing the power of the Internet and modern telecommunications, taxpayers may request and print forms and publications, calculate tax liabilities, file returns and extensions, and inquire about the status of a pending refund. The directory of our online services expands monthly.

We have found that our blueprint for change has received invaluable input from our customers and staff. Taxpayers and tax practitioners have provided crucial feedback regarding our efforts, while our staff, in turn, has devised innovative strategies to address any concerns. The results of this partnership have been nothing short of extraordinary and hold even greater potential for the future.

I encourage you to visit our Web site at *www.tax.state.ny.us* and avail yourself of the tremendous resources at your fingertips. In addition, the Tax Department's staff stands ready to help you in any way we can. If you need assistance, we can also be reached toll free at 1 800 CALL TAX. Thank you for helping us achieve our goal of being a world-class service provider.

Sincerely,

Arthur J. Roth Commissioner

## <sup>2</sup> Form IT-203 highlights for tax year 2000

#### E-file direct debit payment option

At the time your return is electronically prepared, you can now choose to electronically pay the amount you owe using direct debit from your bank account.

#### Credit card payment option

Scheduled for March 1, 2001, you can choose to pay the amount you owe by credit card. For more information, see page 9.

#### Estimated tax account balances on our Web site

You can now check your balance and reconcile your estimated tax account by accessing our Web site and clicking on the *Online Services* tab.

#### New York City nonresident earnings tax

As a result of a New York State Court of Appeals decision, the New York City nonresident earnings tax was eliminated for New York State nonresidents, effective July 1, 1999.

If you had 2000 New York City nonresident earnings tax withheld by your employer in tax year 2000 and filed Form NYC-203-R, *Claim for Refund of New York City Nonresident Earnings Tax Withheld*, to obtain an early refund of the tax withheld, you must still include the New York City nonresident earnings tax withheld in the total city of New York tax withheld on line 58 of Form IT-203. You must enter the amount of the refund you received on line 62. If you did not file for an early refund of the New York city nonresident earnings tax withheld in the total city of New York city nonresident earnings tax withheld in the total city of New York tax withheld on line 58. Form IT-203-R, include the New York tax withheld on line 58. Form IT-203-R cannot be filed after December 31, 2000.

If you need to amend your 1999 Form NYC-203, *City of New York Nonresident Earnings Tax Return*, to receive a refund of overpaid 1999 New York City nonresident earnings tax, complete Form NYC-203-X, *Amended City of New York Nonresident Earnings Tax Return*. See the instructions for Form NYC-203-X to determine if you need to amend your 1999 Form NYC-203. You do not have to file an amended New York State return if you use Form NYC-203-X to amend your 1999 New York City nonresident earnings tax.

#### Lottery winnings

Lottery winnings won in the New York State lottery, if the prize was won on or after October 1, 2000, and the total proceeds of the prize are more than \$5,000, are now considered New York source income and must be included in the *New York State amount* column on line 15 of Form IT-203.

#### Social security number(s)

The peel-off label no longer displays your social security number(s). You (and if married, your spouse, whether filing a joint return or married filing separately) must enter your social security number(s) in the boxes in the top right corner of Form IT-203.

#### New York State earned income credit increased

The New York state earned income credit is increased from 20% of the federal earned income credit to 22  $\frac{1}{2}$ % of the federal credit.

#### New York State child and dependent care credit changed

The child and dependent care credit is increased as follows: taxpayers with New York adjusted gross income of \$25,000 or less will be allowed a New York State child and dependent care credit of 110% of the federal child and dependent care credit. The New York credit is gradually phased down from 110% to 20% of the federal credit for taxpayers with New York adjusted gross income between \$25,000 and \$65,000. The rate is 20% of the federal credit for taxpayers with New York adjusted gross income over \$65,000.

#### Gift for Alzheimer's Disease Assistance Fund

There is a new entry on line 53 of Form IT-203 where you can contribute to the Alzheimer's Disease Assistance Fund (Alzheimer's Fund). The Alzheimer's Fund will enhance support services for people with Alzheimer's disease and their caregivers. If you want to contribute, see the instructions for line 53 on page 28.

#### City of New York school tax credit

The city of New York school tax credit increases for city of New York residents under the age of 65 as of January 1, 2001. See the instructions for line 55 on page 28.

#### New York City tax rate reduced

The city of New York highest effective tax rate is reduced to 3.7791%.

#### Yonkers resident income tax surcharge rate decreased

For tax year 2000, the city of Yonkers resident income tax surcharge rate has been decreased from 10% to 5% of your New York State tax, reduced by certain credits.

#### Yonkers nonresident earnings tax reduced

The city of Yonkers nonresident earnings tax has been reduced to .25% on wages and net earnings from self employment.

#### College choice tuition savings program

As we went to print, there was pending legislation, that, if enacted, would change addition modification **A-22** on page 22, and subtraction modification **S-26** on page 25. For up-to-date information, visit our Web site at **www.tax.state.ny.us** or see *Need help?* on the back cover.

#### Industrial or manufacturing business (IMB) credit

This credit is available for gross receipt taxes that were either paid by, or passed through to the IMB, but only in regard to gas, electricity, steam, water or refrigeration, or gas, electric, steam, water or refrigeration services, consumed or used by the IMB in New York State. For more information, see page 39 and Form DTF-623, *Claim for Industrial or Manufacturing Business (IMB) Credit.* 

## Two new qualified emerging technology company (QETC) credits

- The qualified emerging technology company employment credit grants a credit of \$1,000 per full-time employee that a qualified emerging technology company employs in excess of 100% of the company's base-year employment. The credit is available for up to three years. For more information, see Form DTF-621, *Claim for QETC Employment Credit*.
- The qualified emerging technology company capital tax credit provides a credit of 10% of investments in qualified emerging technology companies held for four years from the close of the tax year, and 20% for investments held for nine years. The credit is claimed in the year the investment is initially made. For more information see Form DTF-622, *Claim for QETC Capital Tax Credit.*

#### Repeal of mergers and acquisitions

The addition modification for mergers and acquisitions has been repealed for tax years beginning on or after January 1, 1997. However, amended returns based on this repeal may not be filed before April 1, 2001. If the statute of limitations for filing an amended return has expired by April 1, 2001, the statute of limitations is extended until March 31, 2002.

## Advance notice of change for tax year 2001 – Residential fuel oil storage tank credit

A credit is available, effective for taxable years beginning in 2001 and 2002, for the removal, permanent closure, or installation of a belowground or above-ground residential fuel oil storage tank used to provide heating fuel for single- to four-family residences located in New York. The amount of the credit is equal to the sum of: (a) the costs of removal of an existing unprotected below-ground or above-ground residential fuel oil tank, not to exceed \$250; (b) the costs of permanently closing an existing unprotected below-ground or above-ground residential fuel oil tank, not to exceed \$250; and (c) the purchase and installation costs of a new below-ground or above-ground residential fuel oil storage tank where the tank is used in place of a formerly used unprotected belowground or above-ground residential fuel oil tank and provided that the unprotected tank was removed or permanently closed during the taxable year or the immediately preceding taxable year, not to exceed \$250. The costs of (a), (b), and (c) may be used only once with respect to a particular residence in computing the credit. The credit may be carried over.

For up-to-the-minute information on New York State tax matters, including matters that may affect your New York State personal income tax return, visit our Web site at *www.tax.state.ny.us* 

• Notice to estimated tax filers — The Tax Department plans to begin mailing estimated tax vouchers in mid-February. Estimated tax filers can expect to receive their IT-2105 payment vouchers in late February or early March. The first installment is due on or before April 16, 2001.

Commissioner's message front co	ver
Highlights for tax year 2000	. 2
General information	4
How to avoid mistakes	. 4
Your rights under the Tax Law	
How nonresidents and part-year residents are taxed	
Americans with Disabilities Act	
Who must file	
New York nonresidents and part-year residents	. 5
Child's investment income	
(federal Forms 8814 and 8615)	. 5
New York source income	. 5
Special accruals	. 5
Resident, nonresident and part-year	
resident defined	. 6
Joint and separate returns for	
married taxpayers	
Members of the armed forces	
Foreign earned income	. 7
U.S. nonresident aliens	. 8
Deceased taxpayers	. 8
Estates and trusts	
Partnerships and LLP, LLC, LLIC, LLTC	
How to get New York City forms	
Nonresidents of Yonkers	
Part-year residents of New York City and Yonkers	
City of New York school tax credit	
E-file electronic tax filing	
Credit card payments scheduled to start March 1, 2001	
Other forms you may have to file	
New York State net operating loss (NOL)	
Amended return (Form IT-203-X)	
Reminders	
When to file	
Where to file	12

#### Steps 1, 2, and 3 for preparing your return ... 12

Line instructions for Form IT-203	12
Filling in your tax return	12
Name and address box	13
Items A, B, D, and E	13
Federal income and adjustments (lines 1-18)	13
Part-year resident income allocation	
worksheet and instructions	14
New York additions and subtractions/	
New York adjusted gross income	19
New York additions (lines 19-21)	19
Public employee 414(h) retirement	
contributions (line 20)	20
New York City flexible benefits program -	
IRC 125 amounts (line 21, A-19)	21
New York subtractions (lines 23-28)	22
Pensions of New York State, local and	
federal governments (line 24)	22
Pension and annuity income exclusion (line 27)	22
Long-term care insurance (line 28, S-24)	25

#### Line instructions for Form IT-203 (continued)

Tax computation (lines 32-36)	. 26
Standard or itemized deduction (line 32)	. 26
Dependent exemption worksheet (line 34)	. 26
Tax computation worksheets 1 and 2 (line 36)	. 26
Credits and other taxes (lines 37-51)	. 27
NYS household credit tables (line 37)	. 27
NYS child and dependent care credit (line 39)	. 27
NYS earned income credit (line 41)	. 27
Voluntary gifts/contributions (line 53)	. 28
Payments and refundable credits (lines 55-60)	28
City of NY school tax credit (line 55)	. 28
Refund of New York City nonresident tax (line 62)	. 29
Refund or amount you owe (lines 64-68)	. 29
Collection of debts from your refund	. 30
Direct deposit (lines 65a, 65b, and 65c)	. 30
Underpayment (estimated tax) penalty (line 68)	. 31
Items F and G	. 31

Steps 4 and 5 for preparing your return	31
Peel-off label	31
Death of taxpayer	32
Steps 6, 7, 8, and 9 for preparing your return	
Sign your return return accomply about	22

Sign your return, return assembly checklist	32
Mailing instructions	33
Private delivery services	33

Amending your New York State return .......33

Line instructions for Form IT-203-ATT	34
Schedule A, Allocation of income Schedule B, Nonresident living quarters Schedule C, New York State itemized	
deduction (lines 1-14) Adjustment worksheets 1, 2, A, and B	
Line instructions for Form IT-203-B	36
Other New York State taxes (lines 1-23)	36
Other city of New York taxes (lines 24-26)	
Other tax credits (lines 27-58)	37
Interest and penalties New York State tax tables (tan pages)	
Instructions for Form IT-215 Instructions for Form IT-216 School district names and code numbers	51
	55
Form IT-2104.1, New York State, City of New York, and C of Yonkers Certificate of Nonresidence and Allocation Withholding Tax	City
of Yonkers Certificate of Nonresidence and Allocation	City of
of Yonkers Certificate of Nonresidence and Allocation of Withholding Tax Form IT-2104, Withholding Allowance Certificate	City of ver

#### • If you do not need a tax packet:

If you use a paid preparer, or if you use computer software to prepare your return, or if for any other reason you do not need a tax packet mailed to you for next year's taxes, please check the box at item D of your Form IT-203. By checking this box, you will help us reduce printing and mailing costs.

When you check the box, we will send you a peel-off label that you or whoever prepares your return should use on your 2001 return. Be sure to use your preprinted peel-off label; if you do not, it may cause a delay in processing your return and your refund, if you are entitled to one.

#### How to avoid mistakes that slow down the processing of your return and refund:

#### • Use your preprinted peel-off label.

The peel-off label on the inside front cover of your income tax packet is designed to speed processing and prevent common errors that may delay refund checks. But do not attach the label until you have completed and checked your return. See Step 5 on page 31 of these instructions.

• Enter your social security number(s) in the boxes to the right of the peel-off label.

The peel-off label no longer displays your social security number(s). Be sure to enter your social security numbers in the same order as your name(s).

 Be sure to check either the Yes or No box at Item C.

Item C asks whether or not you can be claimed as a dependent on another taxpayer's federal return. Be sure to check either the Yes or No box, especially if you are single, since the answer determines the amount of standard deduction allowed.

## • Public employee 414(h) retirement contributions must be entered on line 20.

If you are a Tier 3 or Tier 4 member of the New York State and Local Retirement Systems (including the New York State Employees' Retirement System and the New York State Policemen's and Firemen's Retirement System), New York State Teachers' Retirement System, or an employee of the State or City University of New York who belongs to the Optional Retirement Program or a member of the Manhattan and Bronx Surface Transit Authority (MABSTOA) pension plan or any tier member of the New York City Employees' Retirement System, the New York City Teachers' Retirement System, the New York City Board of

Education Retirement System, the New York City Police Pension Fund or the New York City Fire Department Pension Fund, you must enter the amount of public employee 414(h) retirement contributions you made in 2000 on line 20.

 New York City IRC 125 flexible benefits program must be included on line 21.

IRC section 125 amounts deducted or deferred from your salary under a flexible benefits program established by the city of New York and certain other New York City public employers must be included as an other addition on line 21 of Form IT-203.

#### Long Island Railroad Company pensions are not taxable to New York State and should be subtracted on line 24.

Any pension you received, or distributions made to you from a pension plan, which represents a return of contributions in a year prior to retirement as an officer, employee, or beneficiary of an officer or an employee from the Long Island Railroad Company are not taxable to New York State. You should subtract these pension amounts from your federal adjusted gross income at line 24. See the instructions for line 24 on page 22.

 Check the New York standard deduction table on page 26 and make sure that you have claimed the correct standard deduction for your filing status on line 32.

For example, do not claim a head of household filing status and then claim a standard deduction for a single or married filer.

• Complete the New York *dependent* exemption worksheet on page 26 and enter the line *c* number on line 34. Some taxpayers make the mistake of entering the number of exemptions that they claimed on their federal return on line 34 of their Form IT-203. In general, federal exemptions include both personal and dependent exemptions. However, only dependent exemptions are allowed on your New York State return. The value of each New York dependent exemption is \$1,000. To ensure that you receive credit for the correct number of New York dependent exemptions, complete the worksheet on page 26 of these instructions before making an entry at line 34 of your return.

• Enter your refund or amount you owe on the correct line of your return.

Taxpayers sometimes enter the amount they owe on the **refund** line (line 65) instead of on the **amount you owe** line (line 67). The taxpayer then expects a refund, when in fact he or she owes tax. This will result in a bill for the tax owed plus interest and possible penalty. This situation can be avoided by making sure that if you owe tax, you enter the amount owed on the correct line and pay this amount when you file your return.

#### Nonobligated spouses should attach Form IT-280 to their returns.

If you are a nonobligated spouse who is filing Form IT-280 to disclaim your spouse's debt, use the original Form IT-280. **Do not** use a photocopy. If you need to get this form, see *Need help?* on the back page of these instructions.

• Amount applied to 2001 estimated tax

If you elect to apply all or part of the amount overpaid to your 2001 estimated tax, that election generally **cannot** be changed after April 16, 2001 (April 17, 2001, if you file your federal return in Andover, Massachusetts).

Your rights under the Tax Law — The Taxpayer Bill of Rights requires, in part, that the Tax Department advise you, in writing, of your rights and obligations during an audit, when appealing a Tax Department decision and when your appeal rights have been exhausted and you need to understand enforcement capabilities available to the Tax Department to obtain payment. For a complete copy of the information contained in all of these statements, you may request Publication 131, *Your Rights and Obligations Under the Tax Law*. For a copy of Publication 131, see *Need help?* on the back cover of these instructions.

## How nonresidents and part-year residents are taxed

If you were a nonresident of New York State and received income in 2000 from New York State sources, or if you moved into or out of New York State in 2000, you must file Form IT-203, *Nonresident and Part-Year Resident Income Tax Return*. You are subject to New York State tax on income you received from New York sources while you were a nonresident and on all income you received while you were a New York State resident.

First, you must compute a base tax as if you were a resident of New York for the entire year, including items of income, gain, loss and deduction from all sources. You must then divide your New York source amount of New York adjusted gross income by your federal amount of New York adjusted gross income to determine an income percentage. The base tax is multiplied by the income percentage to arrive at the amount of tax apportioned to New York based on New York source income.

If you were a resident of New York for all of 2000, you must use a resident income tax return, Form IT-100, Form IT-200 or Form IT-201.

Americans with Disabilities Act — In compliance with the Americans with Disabilities Act, we will ensure that our lobbies, offices, meeting rooms and other facilities are accessible to persons with disabilities. If you have questions about special accommodations for persons with disabilities, please call the tax information number listed under the Need help? section on the back cover of these instructions.

## Who must file

#### New York nonresidents and

#### part-year residents

You must file a New York State nonresident and part-year resident return, Form IT-203, if you meet any of the following conditions:

00
00
00
00
00

New York source income is the sum of the net amount of items of income, gain, loss and deductions derived from or connected with New York sources, including your share of those items from partnerships, S corporations and estates and trusts. See *New York source income*, below, for more information.

New York adjusted gross income is simply federal adjusted gross income increased or reduced by any required New York additions and subtractions.

New York additions and subtractions are explained on pages 19 through 26 of these instructions; see the federal instructions to find your filing status and figure your federal adjusted gross income if you do not have to file a federal return.

- You want to claim a refund of any New York State, city of New York or city of Yonkers income taxes withheld from your pay.
- You want to claim a refund of the following New York State, city of New York or Yonkers refundable credits:
  - Part-year resident refundable child care credit
  - Part-year resident refundable earned income credit
  - Farmers' school tax credit
  - Investment credit for new businesses
  - Financial services industry investment credit for new businesses
  - EZ investment tax credit for new businesses and EZ employment incentive credit for new businesses
  - Financial services industry EZ investment tax credit for new businesses and financial services industry EZ employment incentive credit for new businesses
  - EZ wage tax credit for new businesses

- ZEA wage tax credit for new businesses
- QETC employment credit for new business
- IMB credit for energy taxes; or
- Claim of right credit (New York State, city of New York and Yonkers)
- You are subject to the minimum income tax on tax preference items derived from or connected with New York sources. For further information, see Other forms you may have to file (Form IT-220, Minimum Income Tax) on page 9 of these instructions.
- You were a part-year resident and you are subject to a separate tax on any lump-sum distributions for your resident period derived from or connected with New York sources.
   See Other forms you may have to file (Form IT-230, Separate Tax on Lump-Sum Distributions) on page 9.
- You incurred a net operating loss for New York State personal income tax purposes for the tax year without incurring a similar net operating loss for federal income tax purposes. See New York State net operating loss on page 10 for more information.

#### Did you use federal Form 8814 or federal Form 8615 to report your child's investment income?

If you elected to file federal Form 8814 with your federal return, the amount of your child's investment income over \$1,400 that was included in your federal gross income must be reported in the Federal amount column of your Form IT-203 and taxed at your rate. In this case, you will not file a New York return for your child. However, it will be to your advantage to file a New York return for your child since there will not be any New York tax on the first \$3,000 of your child's investment income. To qualify for filing a New York return for your child, you must first file a federal income tax return and federal Form 8615 (instead of federal Form 8814) to report your child's investment income.

#### New York source income Nonresident

The New York source income of a nonresident is the sum of the income, gain, loss or deduction derived from or connected with New York State included in your New York adjusted gross income. This includes income from:

- real or tangible personal property located in New York;
- services performed in New York;
- a business, trade, profession or occupation carried on in New York;
- a corporation in which you are a shareholder and which makes an election under section 660 of the Tax Law to be taxed as an S corporation;
- your distributive share of New York State partnership income or gain;
- your share of New York State estate or trust income or gain; and
- lottery winnings won in the New York State lottery, if the prize was won on or after October 1, 2000, and the total proceeds of the prize are more than \$5,000.

New York source income of a nonresident does **not** include the following income even if it was included in your federal adjusted gross income:

- certain pensions that are exempt from New York State taxation by reason of section 114 of Title 4 of the U.S. Code (see line 10 instructions on page 16), and annuities and pensions which meet the New York State definition of an annuity, unless the annuity is employed in or used as an asset of a business, trade, profession or occupation carried on in New York;
- interest, dividends or gains from the sale or exchange of intangible personal property, unless they are part of the income you received from carrying on a business, trade, profession, or occupation in New York;
- compensation you received for active service in the United States military (see Members of the armed forces on page 7);
- your income as a shareholder of a corporation which did **not** have an election in effect to be taxed as an S corporation under section 660 of the Tax Law; or
- compensation you received from an interstate rail carrier, interstate motor carrier or an interstate motor private carrier for regularly assigned duties performed in more than one state.

#### Part-year resident

The New York source income of a part-year resident is the sum of the following with adjustments for the special accruals defined below:

- all income reported on your federal return for the period you are a resident of New York State; and
- 2. the New York source income for the period you were a nonresident of New York State.

#### **Special accruals**

Your accrued income as an individual moving out of New York State is income you earned in your New York resident period but received after you became a nonresident of New York State. Your accrued income as an individual moving into New York State is non-New York source income you earned in your nonresident period but received after you became a New York State resident. Income accrues to you as a taxpayer when the amount becomes fixed and determinable and you have an unrestricted right to receive it. An accrued expense is a cost that has been incurred but not yet paid.

If you **moved out** of New York State, you must accrue any item of income, gain, loss or deduction which, under an accrual method of accounting, would be reportable at the time you changed your residence. This includes income or gain you elected to report on the installment basis. You also have to accrue to New York State items of tax preference subject to the minimum income tax (Form IT-220) and the total taxable amount of lump-sum distributions (Form IT-230).

## Who must file (continued)

#### Special accruals (continued)

Accruals are not required if you file a bond or other acceptable security in an amount equal to or greater than the amount of additional New York State income tax that would be due if the accrued items were included on your part-year resident return, and you include the accrued amounts on your New York nonresident return for subsequent tax years as if no change in resident status occurred. If you elect to file a bond or other acceptable security instead of accruing income, you will need Form IT-260, Surety Bond Form, or Form IT-260.1, Change of Resident Status -Special Accruals. For more information on how to file a bond or other acceptable security, see Form IT-260-I, Instructions for Forms IT-260 and IT-260.1.

As a resident, if you received proceeds from lottery winnings (the amount of winnings less the amount of wager) of more than \$5,000 from the New York State lottery, the proceeds are subject to New York State, New York City (if applicable) and Yonkers (if applicable) income tax withholding. Continued withholding (as reported on Form W2-G, *Certain Gambling Winnings*) will serve as an acceptable security in making a special accrual of lottery winnings as required by section 639 of the Tax Law.

#### If you became a New York State resident

during the tax year, you must accrue any item of income, gain, loss or deduction which, under an accrual method of accounting, would be reportable at the time you changed your residence, except that no accrual is required or allowed for items of income, gain, loss or deduction derived from or connected with New York State sources.

Any item of income, gain, loss or deduction accrued up to the time you changed your residence must be excluded in determining your New York source income, New York adjusted gross income, minimum taxable income or total taxable amount of lump-sum distributions, for the year of change or any subsequent year.

The New York adjusted gross income of a part-year resident must include special accruals and any applicable modifications (see *New York additions* beginning on page 19 and *New York subtractions* beginning on page 22) as if the accrued items were includable or allowable for federal income tax purposes.

## Resident, nonresident and part-year resident defined

You may have to pay income tax as a New York State resident even if you are not considered a resident for other purposes. For income tax purposes, your resident status depends on where you were domiciled and where you maintained a permanent place of abode during the taxable year. In general, your *domicile* is the place you intend to have as your permanent home. Your domicile is, in effect, the **state** where your permanent home is located. It is the place you intend to return to whenever you may be away (as on vacation abroad, business assignment, education leave, or military assignment).

You can have only one domicile. Your New York domicile is not changed until you can demonstrate that you have abandoned your New York domicile and established a new permanent domicile outside New York.

A change of domicile must be clear and convincing. Easily controlled factors such as where you vote, where your driver's license and registration are issued, where your will is located or similar items are not the primary factors to be taken into consideration in determining where you are domiciled. To properly determine whether you have changed your domicile, you should first consider a comparison of your primary ties in both locations. For example, compare (1) the size, value, and nature of use of your first residence to the size, value, and nature of use of your newly acquired residence, (2) your employment and/or business connections in both locations; (3) the amount of time spent in both locations; (4) the physical location of items that have significant sentimental value to you in both locations; and, (5) your close family ties in both locations. A change of domicile is clear and convincing only when your primary ties are clearly greater in the new location. When weighing your primary ties, keep in mind that depending upon your overall lifestyle, some ties may weigh more heavily than others. It is the responsibility of the taxpayer to make available, if requested by the Department, documentation showing that the necessary intention to effect a change of domicile existed.

If you move to a new location but intend to stay there only for a limited amount of time (no matter how long), your domicile does not change. For example: *Mr. Green of ABC Electronics in Elmira, New York was temporarily assigned to the Atlanta, Georgia branch office for two years. After his stay in Atlanta, he returned to his job in New York. His domicile did not change during his stay in Georgia; it remained New York State.* 

If your domicile is New York State and you go to a foreign country because of a business assignment by your employer, or for study, research or any other purpose, your domicile does not change unless you show that you definitely do not intend to return to New York State.

A *permanent place of abode* is a residence (a building or structure where a person can live) you permanently maintain, whether you own it or not, and usually includes a residence your husband or wife owns or leases. A place of abode is not permanent if you maintain it only during a temporary or limited period of time for a particular purpose.

#### Resident

You are a New York State resident if:

- a) Your domicile is **not** New York State, but you maintain a permanent place of abode in New York and spend *184 days or more* in New York during the taxable year. However, if you are a member of the armed forces, and your domicile is not New York State, you are not a resident under this definition; or
- b) Your domicile is New York State unless you meet all three of the conditions in either Group A or Group B as follows:

#### Group A

- You did not maintain any permanent place of abode in New York State during the taxable year; and
- You maintained a permanent place of abode outside New York State during the entire taxable year; and
- 3) You spent *30 days or less* in New York State during the taxable year.

#### Group B

- You were in a foreign country for at least 450 days during any period of 548 consecutive days; and
- 2) You spent 90 days or less in New York State during this 548-day period, and your spouse (unless legally separated) or minor children spent 90 days or less in New York during this 548-day period in a permanent place of abode maintained by you; and
- 3) During the nonresident portion of the taxable year in which the 548-day period begins and during the nonresident portion of the taxable year in which the 548-day period ends, you were present in New York State for no more than the number of days which bears the same ratio to 90 as the number of days in such portion of the taxable year bears to 548.

This condition is illustrated by the following formula:

Number		
of days		Maximum
in the		number
nonresident		of days
portion	× 90 =	allowed in
548		New York State

#### Nonresident

You are a New York State nonresident if you were not a resident of New York State for any part of the year.

#### Part-year resident

You are a New York State part-year resident if you meet the definition of resident or nonresident for only part of the year.

7

## Who must file (continued)

#### Joint and separate returns for married taxpayers

#### If you filed a joint federal return and:

- both spouses are nonresidents and both have New York source income, **or**
- one spouse is a part-year resident and the other is a nonresident with New York source income, **or**
- both spouses are part-year residents,

you must file a joint New York State return using filing status <sup>®</sup>. Both spouses must sign the return and will generally be jointly and severally (individually) liable for the entire tax, penalty or interest due. This means that if one spouse does not pay the tax due, the other may have to. **Do not complete or attach Form IT-203-C to your return.** 

**Exception:** If you meet one of the preceding three conditions but are unable to file a joint New York return because the address or whereabouts of your spouse is unknown or your spouse refuses to sign a joint New York return, you **may** file a separate New York return using filing status ③.

A separate return may be filed using the above exception **only** if you meet at least one of the following conditions:

- you can demonstrate that the address and whereabouts of your spouse are unknown, reasonable efforts have been made to locate your spouse, and good cause exists for the failure to file a joint New York return; or
- reasonable efforts have been made to have your spouse sign a joint return, there exists objective evidence of alienation from your spouse, such as judicial order of protection, legal separation under a decree of divorce or separate maintenance, or living apart for the twelve months immediately preceding application to file a separate return, or commencement of an action for divorce or commencement of certain family court proceedings, and good cause exists for the failure to file a joint New York return.

#### If you filed a joint federal return and:

- both spouses are nonresidents but only one has New York source income, or
- one spouse is a part-year resident and the other is a nonresident with no New York source income,

you must file a joint New York State return using filing status <sup>®</sup> and include in the *Federal amount* column the joint income as reported on your federal income tax return. However, only the spouse with New York source income (or the part-year resident spouse) should sign Form IT-203. **That spouse must also complete Form IT-203-C**, *Nonresident or Part-Year Resident Spouse's Certification*, and attach it to the front of Form IT-203. In this case, any refund or notice of tax, penalty or interest due will be issued only in the name of the spouse required to sign Form IT-203.

#### Innocent spouse relief

You may qualify for relief from liability for tax on a joint return if (1) there is an understatement of tax because your spouse omitted income or claimed false deductions or credits, (2) you are divorced, separated, or no longer living with your spouse, or (3) given all the facts and circumstances, it would be unfair to hold you liable for the tax. See Form IT-285, *Request for Innocent Spouse Relief (and Separation of Liability and Equitable Relief),* for more information. Form IT-285 is used only for innocent spouse relief under the three circumstances stated above. Do **not** file Form IT-285 with your return.

If you want to disclaim your spouse's past-due support or a past-due legally enforceable debt to the Internal Revenue Service (IRS) or a New York State agency because you do not want to apply your part of a joint refund or refundable credit to a debt owed solely by your spouse, use Form IT-280, *Nonobligated Spouse Allocation.* Form IT-280 must be completed and attached to the back of your original return when filed. (Also see *disclaiming of spouse's debt* at line 65 on page 30.)

If you filed a joint federal return and one spouse is a New York State resident and the other is a nonresident or part-year resident, you must file separate New York State returns, using filing status 3. The New York State resident must use either Form IT-200 or Form IT-201; the nonresident or the part-year resident, if required to file a New York return, must use Form IT-203. However, if both of you choose to file as New York residents, you may elect to file a joint New York State resident return, using filing status 2 on Form IT-100, IT-200, or IT-201. Both spouses must sign the joint return and will be jointly and severally (individually) liable for the entire tax, penalty, or interest due.

Generally, you must file a joint New York return if you wish to claim the New York State child and dependent care credit. However, if one spouse is a nonresident or part-year resident and the other spouse is a resident and both spouses have New York source income, and they file separate New York returns, the credit may be claimed on the separate return of the spouse with the lower taxable income.

If you each filed a separate federal return, each spouse having New York source income must file a separate New York State return.

#### Members of the armed forces

If your permanent home (domicile) was outside New York State when you entered the military, you do not become a New York State resident even if you were assigned to duty in New York State and establish a place of abode in New York State. If you are a New York State nonresident, your military pay is not subject to New York State tax. However, if you must file a New York State return on Form IT-203, your military pay must be entered in the Federal amount column even if it is not taxable to New York State. Any other income that you receive from New York State sources while vou are a nonresident (including your spouse's income) may be subject to tax. If you have a civilian job in New York during your off-duty hours, the income you receive is subject to income tax. Income or gain from property located in New York or from a business, trade or profession carried on in this state is also subject to tax.

If your permanent home (domicile) was in New York State when you entered the military, you are still a New York State resident and must file a resident return even if you are presently assigned to duty in another state or country.

Generally, your domicile does not change when you are serving temporarily in the armed forces of the United States. However, **if you meet all three conditions in Group A** on page 6 and want to file for a refund of any New York State income tax withheld, file nonresident Form IT-203 and attach an explanation which contains the following information:

- a statement that you had no permanent place of abode in New York State during the taxable year; and
- the location and a brief description of the permanent place of abode you maintained outside New York State and the beginning and ending dates of your stay there; and
- the exact number of days you were in New York State during the tax year.

Your barracks, bachelor officer's quarters or quarters on ship generally do not qualify as a permanent place of abode.

**If you meet all three conditions in Group B** on page 6 and want to file for a refund, file Form IT-203 and attach a statement explaining how you meet the three conditions.

If you are stationed in a foreign country when your return is due and you qualify for an automatic two-month extension of time to file your federal return, you are automatically granted a two-month extension of time to file your New York return.

For more information, see Publication 361, New York State Income Tax Information for Military Personnel and Veterans.

**City taxes:** If you were a New York City or Yonkers resident when you entered the military and if your military pay is subject to New York State income tax, it is also subject to New York City or Yonkers taxes. However, if you meet the conditions for nonresident status, your military pay is not subject to the Yonkers nonresident earnings tax.

## Exclusion of, or deduction from, foreign earned income

If you are entitled to claim a federal exclusion of, or deduction from, your foreign earned income (as stated under section 911 of the Internal Revenue Code (IRC)), you are also allowed to claim it on your New York State income tax return in the Federal amount column. You would also be allowed to claim that portion of the federal exclusion of, or deduction from, foreign earned income in the New York State amount column to the extent it relates to income reported in the New York State amount column. If you claim either the exclusion or the deduction, attach a copy of your federal Form 2555, Foreign Earned Income, or Form 2555-EZ, Foreign Earned Income Exclusion, to your New York State income tax return.

## Who must file (continued)

If you have not yet qualified for the exclusion or deduction but you have filed a federal return, you must also file a New York State return. You should report all income, including income earned in any foreign country, reported on your federal return. If you later qualify for an exclusion or deduction, you can file a claim for a refund on Form IT-113-X, Claim for Credit or Refund of Personal Income Tax, or you can file an amended return on Form IT-203-X. Amended Nonresident and Part-Year Resident Income Tax Return. Attach a copy of federal Form 2555 or 2555-EZ to your Form IT-113-X or to your Form IT-203-X. See Amending your New York State return on page 33 in these instructions.

#### U.S. nonresident aliens

If you are a U.S. nonresident alien for federal income tax purposes and are required to file federal Form 1040NR, U.S. Nonresident Alien Income Tax Return, you may be required to file a New York State nonresident return, Form IT-203. See New York nonresidents and part-year residents under Who must file on page 5 of these instructions.

If you must file a New York return and you checked filing status box 3, 4 or 5 on federal Form 1040NR, you must compute your New York State tax as married filing separately and check box 3 at item A on your Form IT-203. It is important to note that some income items and line references used on Form IT-203 do not correspond with those shown on federal Form 1040NR. The Dependent exemption worksheet for line 34 (on page 26) asks you to enter the number of exemptions from line 6d of your federal Form 1040 or 1040A. For a nonresident alien, the corresponding line to obtain this information is line 7d of federal Form 1040NR. Line 12 of federal Form 1040NR is used to report income from scholarships and fellowships. Since there is no corresponding line on the New York nonresident return, this income should be reported as other income on line 15 of Form IT-203.

Also, if you filed federal Form 1040NR you should claim the New York deduction (itemized or standard) that is more advantageous to you.

Complete your return using the steps and line instructions beginning on page 12.

#### **Deceased taxpayers**

If a taxpayer died before filing a return for 2000, the taxpayer's spouse or personal representative may have to file and sign a return for that taxpayer. A personal representative can be an executor, administrator or anyone who is in charge of the deceased taxpayer's property. If a taxpayer did not have to file a federal return but had New York State tax withheld, a New York return must be filed to get a refund. If a joint federal income tax return was filed for the deceased taxpayer and the surviving spouse, a joint New York State return can be filed on Form IT-203. The filing due date is the same as if the taxpayer had lived. The person who files the return for the deceased should write the taxpayer's first name and date of death in the area indicated at the top of the return.

If a fiduciary or court-appointed representative is filing a return claiming a refund for a deceased taxpayer, the fiduciary or representative must attach a copy of the certificate showing his or her appointment. If you are the surviving spouse and the refund is not more than \$1,000, the refund will be issued to you. As a surviving spouse, if the refund is more than \$1,000, you must complete Form AU-281.17, Survivor's Affidavit. Others, such as a child, father or mother, brother or sister, or niece or nephew of the decedent, must attach Form AU-281.17, regardless of the refund amount. Call or write us for this form. See Need help? on the back page of these instructions.

#### Estates and trusts

Estates and trusts are subject to New York State personal income tax. The fiduciary for an estate or trust must file Form IT-205, *New York State Fiduciary Income Tax Return.* 

Each nonresident and part-year resident beneficiary of an estate or trust must include his or her share of the estate or trust income, if any portion of that income is derived from or connected with New York sources, on Form IT-203. For more information on responsibilities of beneficiaries, see *Beneficiaries (estates and trusts)* on page 19 of these instructions.

## Partnerships/limited liability partnerships or companies

Partnerships, limited liability partnerships (LLP) and limited liability companies (LLC), limited liability investment companies (LLIC) and limited liability trust companies (LLTC) that are treated as partnerships for federal purposes, are not subject to the New York State personal income tax but individual members of the partnership are. If your partnership has a partner who is a New York State resident, or if the partnership has any income from New York State sources, it must file Form IT-204, Partnership Return. If you were a partner with New York source income, transfer your share of income or loss, deductions and adjustments from Form IT-204 to your Form IT-203. If your partnership carried on a business in New York City, it may also be required to file Form NYC-204, City of New York Unincorporated Business Tax Partnership Return. For more information, see the instructions for Form NYC-204. You can get this form and its instructions by calling the NYC Department of Finance. See How to get New York City forms below.

Since New York State does not administer the New York City unincorporated business tax, do not file your Form NYC-204 with your state return.

#### How to get New York City forms

If you need to get tax forms and instructions from the NYC Department of Finance, you can access the NYC government Web site, NYC Link, at

#### www.nyclink.org/finance

You can also get forms by calling *New York City Tax Fax* at (718) 935-6114 from the telephone connected to your fax machine or modem (24 hours a day, 7 days a week); by calling *New York City Taxpayer Assistance* at (718) 935-6000 Monday through Friday between the hours of 9:00 a.m. and 4:30 p.m.; or by using the *Access Finance Kiosk* to print the forms you need (for hours and locations, call (718) 935-6736 and select message 143).

#### Nonresidents of Yonkers

If you were not a Yonkers resident for 2000 but you earned wages or self-employment income from Yonkers and you have to file a New York State income tax return, you must also file Form Y-203, *City of Yonkers Nonresident Earnings Tax Return.* 

If you are married, you cannot file jointly on Form Y-203. If you each have taxable earnings, you must each file a separate Form Y-203. Form Y-203 is due at the same time as your state return and must be attached to it. For more information, see the Form Y-203 instructions.

#### Part-year residents of New York City and Yonkers

If you changed your New York City or Yonkers resident status during the year, you must complete Form IT-360.1, *Change of City Resident Status*, and pay New York City resident Status, and pay New York City resident tax or Yonkers resident income tax surcharge for the part of the year that you lived in New York City or Yonkers. If you earned wages in Yonkers or conducted a trade or business there (either as an individual or a member of a partnership) during the part of the year that you were not a Yonkers resident, you must complete Form Y-203, *City of Yonkers Nonresident Earnings Tax Return*, and pay any tax due. For more information, see Form IT-360.1-I, *Instructions for Form IT-360.1*.

#### City of New York school tax credit

If you or your spouse (if married) are a New York City part-year resident, and cannot be claimed as a dependent on another taxpayer's federal return, you may be entitled to the city of New York school tax credit. See the instructions for line 55 on page 28.



#### Even if you do not have to file an income tax return, you may still claim the city of New York school tax credit by

filing only Form NYC-210, *City of New York School Tax Credit*. For more information, see Form NYC-210. If you are filing a tax return on Form IT-100, IT-200, IT-201, or IT-203, **do not** complete Form NYC-210; you claim the credit directly on your return (on Form IT-100, it is computed automatically for you).



## TIP You may be eligible for free *e-file*!!

E-file is faster and more accurate than paper filing, and now, if you qualify, it may be free. Several tax preparers and tax preparation software providers are offering free or discounted electronic tax filing. You may also be able to file your return over the Internet. For more details, visit our electronic filing Web site at: www.tax.state.ny.us/elf

You can file your income tax return electronically, using your personal computer and one of the many commercially available software packages, or you can choose to have a tax professional electronically file your return for you. Electronic filing is the fastest way to receive your refund, if you are entitled to one. The speed and accuracy of computers allow electronic returns to be processed faster than paper returns, and since all electronic returns are prepared using software programs that have been approved by the Tax Department, the possibility of errors and delays is greatly reduced. To receive your refund even faster, you can choose to have it deposited directly into your savings or checking account.

The following forms may be filed electronically:

- IT-200, Resident Income Tax Return
- IT-201, Resident Income Tax Return
- IT-201-ATT, Itemized Deduction, and Other Taxes and Tax Credits
- IT-203, Nonresident and Part-Year Resident Income Tax Return
- IT-203-ATT, Income Allocation and Itemized Deduction
- IT-203-B, Other New York State and City of New York Taxes and Tax Credits
- IT-203-C, Nonresident or Part-Year Resident Spouse's Certification
- IT-112-R, New York State Resident Tax Credit

- IT-112.1, New York State Resident Credit Against Separate Tax on Lump-Sum Distributions
- IT-212, Investment Credit
- IT-212-ATT, Claim for Historic Barn Rehabilitation and Employment Incentive Credit
- IT-214, Claim for Real Property Tax Credit for Homeowners and Renters
  - IT-215, Claim for Earned Income Credit
- IT-216, Claim for Child and Dependent Care Credit
- IT-217, Claim for Farmers' School Tax Credit
- IT-219, Credit for City of New York Unincorporated Business Tax
- IT-220, Minimum Income Tax
- IT-230, Separate Tax on Lump-Sum Distributions
- IT-280, Nonobligated Spouse Allocation
- IT-360.1, Change of City Resident Status
- IT-370, Request for Extension of Time
- to File — IT-2105.9, Underpayment of Estimated Income Tax by Individuals and Eiduaian
- Income Tax by Individuals and Fiduciaries — Y-203, City of Yonkers Nonresident
  - Earnings Tax Return.

**Note:** Not all software packages and preparers may be able to file all of these forms electronically for 2000, so you should verify that the one you select can file the forms that you need.

Electronically filed returns with a balance due may be paid by submitting a check or money order with Form IT-201-V, Payment Voucher for Income Tax Returns Filed Electronically, by credit card (see below), or by authorizing the Tax Department to withdraw the payment from your bank account (direct debit). Authorization and account information for direct debit must be included with your electronic return and cannot be changed once it is transmitted. The direct debit payment will be withdrawn on the date you indicate on your electronic return. To avoid interest and penalties, your check or money order must be mailed, credit card payment authorized, or direct debit withdrawal made, by the filing deadline.

#### New — Scheduled for March 1, 2001, pay your taxes by credit card

Scheduled for March 1, 2001, you will be able to use your American Express Cards <sup>®</sup>, Discover<sup>®</sup>/Novus<sup>®</sup>, or MasterCard<sup>®</sup> to pay the amount you owe on your 2000 New York State income tax return. You can pay your taxes by credit card using a touch-tone phone or through the Internet. The credit card service provider **will charge** you a convenience fee to cover the cost of this service, and you will be told the amount before you confirm the credit card payment. **Please note** that the convenience fee, terms, and conditions may vary between the credit card service providers. These are the same credit card service providers that have agreements with the IRS to process income tax payments.

You can make your payment by credit card regardless of how you file your income tax return. While credit card payments may be made at any time after you file the return, payments made after the due date of the income tax return may result in interest and penalty charges (see *Interest and penalties* on page 40).

0R

You can pay your income taxes using either of the two credit card service providers listed below.

#### Official Payments Corp.sm

Call toll free **1 800 2PAYTAX<sup>sm</sup> (1 800 272-9829)**, or Visit their Web site at **www.officialpayments.com**  PhoneCharge, Inc.

Call toll free **1 877 521 8NYS (1 877 521-8697)**, or Visit their Web site at www.paynystatetax.com

You can also connect to either of these Web sites by going to the Tax Department's Web site at **www.tax.state.ny.us** and clicking on *Pay By Credit Card*.

Whether paying by telephone or through the Internet, follow the simple instructions to enter personal identifying information, the credit card number and expiration date, and the amount of the payment (line 67 of Form IT-203). Have a copy of your completed New York State income tax return available. You will be told the amount of the convenience fee that the credit card service provider will charge you to cover the cost of this service. At this point you may elect to accept or cancel the credit card transaction.

## If you accept the credit card transaction you will be given a confirmation number. Please keep this confirmation number as proof of payment.

For additional information on the credit card program, log on to the Tax Department's Web site at www.tax.state.ny.us and click on Pay By Credit Card.

# Other forms you may have to file

#### Form IT-203-ATT, Income Allocation and Itemized Deduction, Attachment to Form IT-203

You must complete **Schedule A** if you worked both in and out of New York State for an employer, and your income is not based on the volume of business transacted. You must complete **Schedule B** if you or your spouse maintained living quarters in New York State during any part of 2000. Complete **Schedule C** of this form if you itemized your deductions on your federal return and are claiming the itemized deduction on your New York return. For more information, see the *Instructions for Form IT-203-ATT*, beginning on page 34. Many lines that were previously on this form may now be found on new Form IT-203-B (see below).

#### New for 2000

#### Form IT-203-B, Other New York State and City of New York Taxes and Tax Credits, Attachment to Form IT-203

Complete this form if you are subject to any other New York State or New York City taxes, or are claiming credits other than those reported on Form IT-203. For more information, see the instructions for Form IT-203-B beginning on page 36.

## Form IT-220, *Minimum Income Tax*

Complete this form if you have New York State tax preference items totaling more than the allowable specific deduction of \$5,000 (\$2,500 if you are married and filing separately). The tax preference items are: depreciation (pre-1987), intangible drilling costs, section 1202 exclusion, and New York addition for restoration of net operating loss deduction. You may have to file Form IT-220 even if you are not required to file federal Form 6251, *Alternative Minimum Tax - Individuals.* For more information, see the instructions for Form IT-220.

#### Form IT-221, Disability Income Exclusion

Complete this form to figure the amount of your disability income that may be excluded from income on Form IT-203. To qualify, you must have retired due to permanent and total disability and you must not have reached age 65 when your tax year ended. If you claim this exclusion, the *Physician's statement* at the bottom of Form IT-221 may also have to be completed and signed by your doctor. For more information, see Form IT-221.

#### Form IT-230, Separate Tax on Lump-Sum Distributions

Complete Form IT-230 if you used federal Form 4972 to figure your federal tax on a lump-sum distribution from a qualified retirement plan. For more information, see the instructions for Form IT-230.

## Other forms you may have to file (continued)

## Form IT-399, *New York State Depreciation Schedule*

Complete this form if you are an individual, partnership, estate, or trust to calculate your New York depreciation deduction for property placed in service during taxable years beginning in 1981, 1982, 1983, and 1984. New York State does not allow ACRS depreciation for property placed in service (whether inside or outside New York State) during these years.

For property placed in service outside New York State for taxable years beginning after December 31, 1984, but before January 1, 1994, see addition A-13 on page 21.

#### Form IT-2105, *Estimated Income Tax Payment Voucher*

The total amount you must pay for 2001 through withholding and estimated tax is the lesser of:

- 1. 90% of the tax shown on the 2001 return, or
- 100% of the tax shown on the 2000 return (110% of that amount if you are not a farmer or fisherman and the New York adjusted gross income (*Federal amount* column) shown on that return is more than \$150,000 or, if married filing separately, more than \$75,000).

However, if you did not file a 2000 tax return, or if your 2000 return did not cover all 12 months, item 2 above does not apply.

For more information, see Form IT-2105-I, Instructions for Form IT-2105 (Estimated Income Tax Payment Voucher For Individuals).

You do not have to pay estimated tax for 2001 if you expect to owe less than \$300 of New York State or New York City or Yonkers tax after deducting tax withheld and credits you are entitled to claim.

If you paid estimated tax for 2000 and filed a 1999 New York State income tax return, you will automatically receive a 2001 estimated tax packet in the mail (see the Notice at the bottom of page 2). Included in your packet will be your account statement for tax year 2000. It will show the total amount recorded in your account as of the date shown on the statement. Review this statement carefully. If you disagree with any of the information, complete Form IT-2105.1 and fax or mail it immediately. Fax: (518) 457-2249 or mail: NYS Tax Department, Estimated Tax Unit, Building 8 Room 531, W A Harriman Campus, Albany NY 12227. Do not use a pre-addressed peel-off label for this form or attach Form IT-2105.1 to your Form IT-203.

If you do not receive your 2001 estimated tax packet by the date your first payment is due (generally April 15) or you would like to begin making estimated tax payments, call or write us for forms and instructions. See *Need help?* on the back cover of these instructions.

**New for 2000** — You can now check your balance and reconcile your estimated tax account by accessing our Web site and clicking on the *Online Services* tab, instead of using Form IT-2105.1.

#### Estimated income tax for estates and

trusts – Estates and trusts are required to make estimated tax payments. However, estates (and certain grantor trusts that receive the residue of the decedent's estate under the decedent's will) are exempt from paying estimated tax for the first two years after the decedent's death. Generally, an estate or trust must pay estimated tax if the estate or trust is expected to owe, after subtracting its withholdings and credits, at least \$300 in New York income tax for 2001.

A fiduciary of an estate or trust who makes an election to allocate any portion of the estate's or trust's estimated tax payment among the beneficiaries must file Form IT-205-T, *Allocation of Estimated Tax Payments to Beneficiaries.* For more information, see the instructions for Form IT-205.

## New York State net operating loss (NOL)

Nonresident – The New York State net operating loss to be included in the New York State amount column of a nonresident's Form IT-203 must be figured in the same manner as the corresponding federal deduction, but using only New York State items of income, gain, loss and deduction in the computation. New York modifications are **not** included in the computation of the NOL or in determining the amount of loss to be used in the carryback or carryover year.

It is possible, because of the above rules, for a nonresident to have a New York NOL without having a federal NOL, or to have a New York NOL that is larger or smaller than the corresponding federal NOL. Form IT-203 must be filed for any year that a nonresident individual is claiming a net operating loss for New York purposes but not for federal income tax purposes. See *Who must file* beginning on page 5 of these instructions.

Part-year resident – A part-year resident of New York State who incurs losses in the resident or nonresident period, or both, must make a separate NOL computation for each period (resident and nonresident), using only those items of income, gain, loss or deduction attributable to each period. For the resident period, the NOL is computed using only those items of income, gain, loss and deduction that would have been reported if a separate federal return was filed for the period of New York residence. For the nonresident period, the NOL is computed using the above rules for nonresidents.

To report a net operating loss (NOL) on Form IT-203, see the instructions for *Line 15, Other income*, on page 18.

File Form IT-113-X to claim a personal income tax refund based upon a net operating loss (NOL) carryback if the NOL and any related adjustments are the only changes being made to the carryback year.

The following material should be attached to Form IT-113-X:

- a copy of the federal return for the loss year;
- for part-year residents, a copy of the federal NOL computation for the resident period and

an attachment showing how the New York loss was computed for the nonresident period;

- for nonresidents, a Form IT-203-X, Amended Nonresident and Part-Year Resident Income Tax Return, for the carryback year showing how the loss was computed. Write **Recomputed to reflect the NOL** at the top of the front page of the Form IT-203-X (for the carryback year), and
- a copy of the original New York State return for each year affected by the carryback.

For more information on claiming a personal income tax refund based upon an NOL, see Form IT-113-X.

#### Form IT-203-X, Amended Nonresident and Part-Year Resident Income Tax Return

Generally, an amended return claiming credit for, or a refund of, an overpayment must be filed within three years of the date that the original return was filed, or within two years of the date the tax was paid, whichever is later. However, if you file an amended federal return showing a change in your taxable income, tax preference items, total taxable amount or capital gain or ordinary income portion of a lump-sum distribution, claim for the earned income credit, credit for child and dependent care expenses, or the amount of any federal foreign tax credit affecting the computation of the New York State resident credit (does not apply to nonresidents) you must also file an amended New York State return within 90 days from the date you amend your federal return if the change increases or decreases your New York State tax.

You must also file an amended return to correct any error on your original nonresident and part-year resident return and to report changes made by the IRS.

If the IRS changes any of the following:

- taxable income,
- tax preference items,
- total taxable amount or capital gain or ordinary income portion of a lump-sum distribution,
- the amount of your earned income credit,the amount of your credit for child and
- dependent care expenses,
  the amount of any claim of right adjustment,
- the amount of any federal foreign tax credit affecting the computation of the New York State resident credit (does not apply to nonresidents) for taxes paid to a province of Canada, or

 disallows your refund claim, and the change increases or decreases your New York State tax, you must report these changes to the New York State Tax Department within 90 days from the date the IRS makes its final determination.

See page 33 for more information on completing and filing an amended return.

#### Reminders

You may be eligible for one or more of the following credits:

following credits:	Ear information and
Credit type	For information see instructions on page
••	matricetions on page
Credits that reduce tax	
(but cannot be carried forward	,
New York State household Part-year city of New York	
household credit	*
New York State child and	
dependent care credit	27
New York State earned in	come
credit (nonresident porti	on) 27
Resident credit	
Resident credit against se	
tax on lump-sum distribution	
New York State (and city of	of
New York*) accumulation	27
distribution credit Credit for part-year city of	
York unincorporated bu	
tax (UBT) paid	*
Credits that reduce tax a	
excess (if any) may be c	arried
forward to future years	norotina
Part-year solar electric ge	
equipment credit	
Financial services industry	
investment credit	
Empire zone (EZ) investm	ent tax
credit and EZ employme	ent
incentive credit	
Financial services industry	/ EZ
investment credit and	
employment incentive c	redit 38
EZ wage tax credit	38
ZEA wage tax credit	
EZ capital tax credit	
Qualified emerging techno	ology
company (QĔTČ) emplo	oyment
credit	
QETC capital tax credit	
Special additional mortgag	
recording tax credit carr Solar and wind energy cre	yover 38
carryover	
Employment of persons w	ith
disabilities credit	
Alternative fuels credit	
Refundable credits	
Part-year city of New York	achool
tax credit	
Part-year resident refunda	
portion of NYS child and	
dependent care credit	
Part-year resident refunda	
portion of NYS earned i	ncome
credit	
Farmers' school tax credit	38
Investment credit for new	
businesses	
Financial services industry	
investment credit for ne	
businesses	
EZ investment tax credit a	nd EZ
employment incentive c	
new businesses	
Financial services industry investment tax credit an	
services industry EZ em	plovment
incentive credit for new	ipioyinon.
businesses	
FZ wage tax credit for nev	v
businesses	
ZEA wage tax credit for ne	ew
businesses	39
QETC employment credit	for
new businesses	39

Credit typeFor information see<br/>instructions on pageIndustrial or manufacturing<br/>business (IMB) credit for<br/>energy taxes39New York State claim of right<br/>credit39City of New York claim of right<br/>credit39City of Yonkers claim of right<br/>credit39

Refunds and refundable credits Even if you do not have to file a return, you should file to get a refund if New York State, New York City, or Yonkers income taxes were withheld from your pay or you are eligible to claim one of the refundable credits listed above.

#### Name and social security number

You must enter your name and social security number on all forms you send to us. If you are making a payment, write your social security number and 2000 Income Tax on your check or money order.

**New for 2000** — You (and if married, your spouse, whether filing a joint return or married filing separately) must enter your social security number(s) in the boxes in the top right corner of Form IT-203, even when using the preprinted peel-off label.

#### Whole dollar amounts

You may round all money items on your return to the nearest dollar. For example, round \$10.49 to \$10; round \$10.50 to \$11. If you round to the nearest dollar, round for all amounts.

#### Wage and tax statements

Your employer must give you a wage and tax statement — either federal Form W-2 or New York State Form IT-2102. This statement shows your total earnings and the amount of New York State, New York City, and Yonkers taxes withheld from your pay during the year.

If you received periodic annuity, pension, retired pay or IRA payments and income tax was withheld, the payer must give you a statement, either federal Form 1099-R or New York State Form IT-2102-P. This statement shows the amount of your gross and taxable retirement plan payments, and the New York State, New York City, and Yonkers tax withheld from your payments during the year.

If you received payments of lottery distributions and income tax was withheld from those payments, you will receive federal Form W-2G, *Certain Gambling Winnings*. This statement shows your total payments and the amount of New York State, New York City, and Yonkers taxes withheld during the year.

You must staple the New York State copy of federal Form W-2 (Copy 2) or New York State Form IT-2102 (Copy 1) to the front of your return as shown in Step 7, *Return assembly*, on page 32 of these instructions. If you have not received your wage and tax statement by February 15, 2001, or if the statement you received is incorrect or lost, contact your employer.

#### Estimated tax paid

Enter the amount of estimated tax payments made for New York State, New York City and Yonkers. Before completing this section of your return, review the account statement that was included with your estimated tax packet.

Report any discrepancies by completing Form IT-2105.1, provided in your estimated tax packet, and fax or mail it immediately. Fax: (518) 457-2249 or mail: NYS Tax Department Estimated Tax Unit, Building 8 Room 531, WA Harriman Campus, Albany NY 12227

#### Paid preparers must sign your return

Anyone you pay to prepare your return must sign it and fill in the other blanks in the paid preparer's area of your return. The preparer required to sign your return must sign it by hand; signature stamps or labels are not acceptable. If someone prepares your return and does not charge you, that person should not sign it.

Paid preparers may be subject to a penalty for failure to comply with certain requirements. For more information, see *Interest and penalties* on page 40.

#### Computer filled-in returns

If you use a computer to fill in your return, be sure you meet these requirements:

- If you do not use the official income tax forms that we provide, any computer-generated form you use must comply with the guidelines in Publication 75, Specifications for Reproduction of Nonscannable New York State Income Tax Forms, for tax year 2000.
- Your software must conform to current federal and state income tax laws.

#### Check your withholding for 2001

If you want to change the amount of tax withheld from your paycheck, complete the enclosed Form IT-2104, *Employee's Withholding Allowance Certificate*, and give it to your employer.

Other withholding certificates – If your income is subject to allocation and you want to have your withholding adjusted to reflect the allocation, complete Form IT-2104.1, *New York State, City of New York, and City of Yonkers Certificate of Nonresidence and Allocation of Withholding Tax,* and give it to your employer.

If you change residence, or if you are a nonresident and the percentage of services you perform within the state or city changes substantially, you must notify your employer within 10 days.

#### Keep copies of your tax records

Please remember to keep a copy of your income tax return and all supporting schedules. Also keep any books, records, statements or other related documents.

You may be asked by the Tax Department to provide copies of these records subsequent to filing your income tax return.

\* These credits are claimed on Form IT-360.1.

## When to file

File your return as soon as you can after January 1, 2001, but not later than the filing deadline, **April 16, 2001**. (If you are required to file your 2000 federal return at the IRS service center in Andover, Mass., the deadline to file your New York State return is April 17, 2001.) If you file late, you may have to pay penalties and interest. See *Interest and penalties* on page 40.

#### Extension of time to file

If you know that you cannot meet the filing deadline, ask for an extension of time by filing New York State Form IT-370, *Application for Automatic Extension of Time to File for Individuals*. The time to file will be automatically extended for four months if you file Form IT-370 on time and, if required, pay any tax you owe with it.

Extension requests may also be filed via the internet; access the Tax Department's website for information or to submit an extension request. See *Need help?* on the back cover for the website address.

If you expect to receive a refund or anticipate having no amount of New York State, New York City or Yonkers income tax remaining unpaid as of the due date of the return, we will accept a copy of federal Form 4868, *Application for Extension of Time to File U.S. Individual Income Tax Return*, filed on or before the due date of the return. Attach another copy to your return when you file it. Write **New York State copy** at the top of the federal form.

If you are enclosing a payment with your extension request, mail Form IT-370 with your payment to: Extension Request, PO Box 15106, Albany NY 12212-5106.\*

If the balance due with your extension request is "0," mail Form IT-370 (or the copy of your federal Form 4868) to: Extension Request-NR, PO Box 15105, Albany NY 12212-5105.\*

If you qualify for an automatic two-month extension of time to file your federal income tax return because (1) you are a U.S. citizen or resident and live outside the U.S. and your main place of business or post of duty is outside the U.S. and Puerto Rico, or (2) you are in the military service outside the U.S. and Puerto Rico when your 2000 return is due, you are entitled to a similar two-month automatic extension of time to file your New York income tax return. The time to pay your New York State, New York City and city of Yonkers tax (with interest) is also similarly automatically extended. You must attach to your New York State return a statement showing that you qualify for the federal automatic two-month extension. If you cannot file on or before the end of this automatic two-month extension, file Form IT-370 and pay any tax due (with interest) with it to receive an additional two months to file. If you still need more time, you must file Form IT-372, Application for Additional Extension of Time to File for Individuals.

If you are a U.S. nonresident alien for federal income tax purposes and you qualify to file your federal income tax return on or before June 15, 2000, the filing deadline for your New York State return is June 15, 2000.

## Where to file

Use the preaddressed envelope that came with your tax packet.\* If you do not have one, address your envelope as follows:

For refund returns — STATE PROCESSING CENTER — REFUND '00 PO BOX 61000 ALBANY NY 12261-0001

For all other returns — STATE PROCESSING CENTER PO BOX 61000 ALBANY NY 12261-0001

\* If you use a delivery service other than the U.S. Postal Service, see *Private delivery services* on page 33.

# Steps for preparing your return

Prepare your federal return first; much of the information on your New York State nonresident and part-year resident return will be the same. In many cases when New York State and federal tax laws are similar, the New York instructions do not repeat all the requirements, but instead, explain the differences.

**If you used federal Form 8814 or 8615** to report your child's investment income, see page 5 for more information.

## Step 1

## Get all forms and publications you need.

If you need any forms or publications, see *Need help?* on the back cover.

## Step 2

#### Get your tax records together.

If you received a salary or wages, get all your 2000 wage and tax statements together. These can be either federal Form W-2 or New York Form IT-2102. Only your employer can issue or correct these forms. If you have not received your wage and tax statements by February 15, 2001, or if the form you received is incorrect, contact your employer.

If you had tax withheld from annuities, pensions, retired pay or IRA payments, get together all of your federal Form(s) 1099-R or New York Form(s) IT-2102-P. If you had tax withheld from lottery distributions, you will need your federal Form(s) W-2G.

#### Need help? See the back cover of these instructions.

If you are a part-year resident and you paid income taxes to another state, a local government within another state, the District of Columbia or a province of Canada during your period of New York State residence, get a copy of the income tax return you filed with that taxing authority.

If you made payments during the year for New York State, New York City or Yonkers estimated tax, compare your account statement included in your estimated tax packet with your records.

If you plan to take any credits or deductions, get all the supporting information and records you will need.

## Step 3

#### Fill in your return.

Fill in your return using the line instructions for Form IT-203 that begin on this page. Then continue with Step 4 on page 31.

## Line instructions for Form IT-203

All information on your return, except for your mailing address, should be for the calendar year January 1 through December 31, 2000, or for your fiscal year that began in 2000. If you are filing for a fiscal year, enter the month and day your tax year began, and the month, day and year that it ended in the area provided at the top of the front page. Make your entries in the **white** areas of Form IT-203.

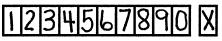
#### Filling in your tax return

You may notice that Form IT-203, its attachment Forms IT-203-ATT and IT-203-B, and other selected forms and attachments (Forms IT-215, IT-216, etc.) are designed to let us use the latest scanning and image-processing equipment.

Boxes have been printed on the forms to guide you in making your handwritten entries. This will enable our scanning equipment to read your return more accurately and let us process it more efficiently. Please spend a moment reviewing the method below for making your entries:

 Please print (using a blue or black ballpoint pen; no pencils, please) or type all "X" marks and money amounts in the boxes and spaces provided.

Write your numbers like this:



 Do not use dollar signs (\$), commas (,), decimal points (.), or any other punctuation marks or symbols. We have already printed the appropriate commas and the decimal points to assist you.

## Line instructions for Form IT-203 (continued)

- Make your money amount entries in the boxes, allowing one numeral for each box.
- Leave blank any spaces and boxes that do not apply to you.
- If you show a loss on lines 1 through 16 or on lines 18, 22 or 30, place a negative sign (—) in the box immediately to the left of the loss amount. Do not use brackets or parentheses. For example, a business loss of \$1,024.81 on line 6 should look as follows:

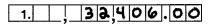
6.	T	-	۱	0	2	4	8	1
	_ ,		· 5			·	·	

Carefully enter your money amounts so that the dollar amount ends in the box immediately to the left of the decimal point and the cents amount starts in the box immediately to the right of the decimal point.

*Example:* If your total amount of *Wages, salaries, tips, etc.* for line 1 of Form IT-203 is \$32,406.18, your money field entry on line 1 of your Form IT-203 should look like this:

1. 32,406.18

 If you are rounding all money items on your return (see Whole dollar amounts on page 11) to the nearest dollar, it should look like this:



 When rounding or when entering a whole dollar amount, please enter "00" in the cents boxes. Do not leave the cents boxes blank.

#### Name and address box

#### Do not write in this box or attach your label until you have completed and checked your return.

#### Be sure to enter your social security number(s) in the boxes provided on Form IT-203.

You may be required to complete the *Permanent home address* lines on the front of Form IT-203.

Step 5 beginning on page 31 of these instructions will tell you how to complete this section of your return.

#### **Item A**

#### **Filing status**

After determining your New York filing status, mark an "X" in only one box at Item A on your New York return. In most cases, you must use the same filing status on your New York State return that you used on your federal return. The only exception to this rule applies to married taxpayers. See *Joint and separate returns for married taxpayers* on page 7 for filing status information for married taxpayers. Joint and several tax liability — If you file a joint return, both you and your spouse are generally responsible for the tax and any interest or penalties due on the return. This means that if one spouse does not pay the tax due, the other may have to. However, see *Joint and separate returns* on page 7 for information about certain relief available for spouses.

#### Item **B**

## Did you itemize your deductions on your 2000 federal return?

If you itemized your deductions on your 2000 federal income tax return, mark an "X" in the *Yes* box. If you claimed the standard deduction on your federal return, mark an "X" in the *No* box.

#### Item D

## If you do not need a tax packet sent to you next year:

If you use a paid preparer, or if you use computer software to prepare your return, or if for any other reason you do not need a tax packet mailed to you for next year's taxes, please mark an "X" in the box at item D. When you mark this box, we will send you a preprinted peel-off label that you or whoever prepares your return should use on your 2001 return. This will help us reduce printing and mailing costs.

Be sure to use your peel-off label; if you do not, it may cause a delay in processing your return and your refund, if you are entitled to one.

#### Item E

If you enter an amount on line 55, *Part-year city of New York school tax credit*, answer question 1 and, if applicable, question 2.

- (1) Were you 65 or older on 1/1/2001? -If you were 65 or older, mark an "X" in the Yes box. If not, mark the No box.
- (2) Was your spouse 65 or older on 1/1/2001? - If you were married and marked an "X" in box 2 of Item A (Married filing joint return) and your spouse was 65 or older, mark an "X" in the Yes box. If your spouse was not 65 or older, mark the No box. However, if your spouse died in 2000 and was 65 or older at the date of death, mark an "X" in the Yes box.

We need this information to ensure that you receive the New York City school tax credit to which you are entitled.

All other taxpayers should leave the boxes at item E blank.

Items **F** and **G** are on the back of Form IT-203, under line 68. The instructions for items F and G are on page 31.

# Federal income and adjustments

Lines 1 through 18 are a summary of the items that make up your federal adjusted gross income.

Be sure to carefully enter your money amounts in the boxes on lines 1 through 68. See *Filling in your tax return*, beginning on page 12.

If you filed your federal return by telephone, report the same information on Form IT-203 that you would have reported had you filed a federal return on paper.

If you did not have to file a federal return, complete Form IT-203 as if you had filed a return for federal income tax purposes.

**Federal amount column** – Enter in the Federal amount column the total amount reported on your federal return for each of the items listed. In general, the reporting of income in the Federal amount column must be reported as it appears on your federal return. However, if you were a part-year resident also include in the Federal amount column all items you would be required to include if you were filing a federal return on the accrual basis. For more information see Special accruals beginning on page 5. If you file a joint federal return but must file a separate return for New York State, calculate the federal column **as if** you had filed a separate federal return.

If you did not file a federal return but are filing a New York return on Form IT-203, you must report in the *Federal amount* column the amounts you would have reported if a federal return were required.

**New York State amount column** – Enter in the New York State amount column the following:

- Nonresidents report all the income included in the *Federal amount* column that you received from New York State sources.
- Part-year residents report the income included in the Federal amount column that you received from all sources earned while you were a New York State resident and your New York State source income for the part of the year you were a nonresident of New York State. Complete the income allocation worksheet provided on page 14 to determine your New York source income. The worksheet instructions are provided after the worksheet.

For more information, see *New York source income* on page 5.

Pa	art-year resident income allocation worksh	eet	(see instruction	ons below)			
Adjusted gross income Married persons filing separate New York State returns should complete separate worksheets.			Federal income (all sources)	New York State resident period	New York State nonresident period		
			Column A Income from federal return	Column B Income from Column A for resident period	Column C Income from Column A for nonresident period	Column D Income from Column C from New York State sources	
2	Wages, salaries, tips, etc Taxable interest income Ordinary dividends	1 2 3					
4 5	Taxable refunds, credits or offsets of state and local income taxes Alimony received	4					
7	Business income or loss (from federal Schedule C or C-EZ) Capital gain or loss (from federal Schedule D) Other gains or losses (from federal Form 4797)	6 7 8					
	Taxable amount of pensions and annuities	9 10					
	Rental real estate, royalties, partnerships, S corporations, trusts, etc. (from federal Schedule E) Farm income or loss (from federal Schedule F)	<u>11</u> 12					
13	Unemployment compensation	13 14					
15 16	Other income Add lines 1 through 15	15 16					
	Total federal adjustments to income         Subtract line 17 from line 16 (see instructions below).         This is your federal adjusted gross income	17 18					

The combined total of Columns B and C should equal Column A. Add the amounts in Column B and D for each line of the worksheet above and transfer the total to the corresponding line of Form IT-203 in the *New York State amount* column.

#### Worksheet instructions

If you moved into or out of New York State during 2000, the Part-year resident income allocation worksheet will help you figure your New York State source income for the entire taxable year. You may round all money amounts on your return to the nearest dollar. For example, round \$10.49 to \$10; round \$10.50 to \$11. If you round to the nearest dollar, round for all amounts.

**Column A** — Enter the amounts of income and adjustments reported on your federal return plus all items you would be required to include if you were filing a federal return on the accrual basis.

**Column B** — Enter that part of the amount from Column A that you received during the period you were a New York State resident.

**Column C** — Enter that part of the amount from Column A that you received during the period you were a New York State nonresident.

Report in Column B if you moved out of New York State, or Column C if you moved into New York State, all items you would be required to report if you were filing a federal return on the accrual basis for the period before you changed your resident status. These accrual amounts are to be combined with the corresponding income on lines 1 through 18. See *Special accruals* on page 5. **Column D** — Enter that part of the amount from Column C that you received during your nonresident period from:

- services you performed in New York State
- property located in New York State; and
- businesses, trades, professions or occupations conducted in New York State.

If your salary or wages were earned partially in New York State, you have to determine how much should be allocated to New York State and enter that amount in Column D. Complete Schedule A on the front of Form IT-203-ATT. Two additional Schedule A sections are provided on the back of this form. If you need to allocate wage and salary income from more than three jobs, complete and attach additional copies of this form.

Refer to each specific line instruction to determine the income from New York State sources earned during your nonresident period.

When you have completed the worksheet, transfer the amount in Column A of the worksheet to the corresponding line on Form IT-203 in the *Federal amount* column.

Add the amounts in Columns B and D for each line of the worksheet. Transfer the total to the corresponding line on Form IT-203 in the *New York State amount* column.

**Example 1** — You moved from Indiana to New York on September 15, 2000. On your federal return, you report \$35,000 in total wages. Of this amount, \$12,000 was earned while you were a New York State resident. On line 1, you would enter \$35,000 in Column A, \$12,000 in Column B, \$23,000 in Column C and \$0 in Column D (no income was earned in New York State prior to the move).

**Example 2** — You moved from New York State to Georgia on June 10, 2000. On June 1, 2000, your employer awarded you a guaranteed bonus of \$2,000 that was paid to you on July 1, 2000. You must enter the \$2,000 bonus in Column B, line 1, since this is income accruable to your resident period.

**Example 3** — You moved from New Jersey to New York on May 10, 2000. You own stock in the XYZ Corporation which, on May 1, 2000, declared a \$1,000 dividend payable on June 1, 2000. You also received \$500 a month from rental property which was sold on April 30, 2000, and located in New York. You must report the \$1,000 dividend income in Column C on line 3, since this is considered to be income accruable to the nonresident period. The rental income is reported in Column C and in Column D on line 11, since this income is derived from New York State sources during your nonresident period.

#### Federal/state tax agreement

Under authority of federal and New York State laws, the New York State Department of Taxation and Finance and the Internal Revenue Service have entered into a federal/state agreement for the mutual exchange of tax information.

#### Line 1

#### Wages, salaries, tips, etc.

Federal amount column - Enter the total of all wages, salaries, fees, commissions, bonuses, tips, fringe benefits, etc., reported on your 2000 federal return. Include all of these items even if they were not reported by your employer on a wage and tax statement or other income statement.

New York State amount column - Enter that part of the Federal amount column that represents services performed in New York State as a nonresident.

If you were a part-year resident, you must also add the part of the federal amount that was earned while you were a resident.

Nonresident income earned partially in New York State - If any amount included in the Federal amount column, line 1, is income earned partly in New York State and does not depend directly on the volume of business transacted, figure the amount earned in New York State by completing Schedule A, Allocation of wage and salary income to New York State, on Form IT-203-ATT.

Using Schedule A, you will figure the amount allocable to New York State by determining the ratio of days (excluding nonwork days such as Saturdays, Sundays, holidays, sick leave, vacation, etc.) you worked in New York State to the total number of days you worked both in and out of the state during the year. This ratio will be applied to your total wage or salary income subject to allocation.

Work days are days on which you were required to perform the usual duties of your job. Any allowance for days worked outside New York State must be based upon the performance of services which, because of necessity (not convenience) of the employer, obligate the employee to out-of-state duties in the service of his employer. Such duties are those which, by their very nature, cannot be performed at the employer's place of business.

Applying the above principles to the allocation formula, normal work days spent at home are considered days worked in New York, and days spent at home that are not normal work days are considered to be nonworking days.

If your income subject to allocation depends entirely on the volume of business transacted, as in the case of a salesperson working on commission, do not use Schedule A. Divide your volume of business transacted in the state by your total volume of business transacted both in and out of New York State. Multiply your total income subject to allocation by this percentage. This is the amount of your income allocated to New York State. The location where the services or sales activities were actually performed determines where business is transacted. Attach a schedule to your return showing how you figured this allocation.

If you allocate your personal service income differently than explained above, attach a separate schedule showing complete details.

#### Form IT-203-ATT, Schedule A -Allocation of wage and salary income to New York State.

If any amount included on line 1 of Form IT-203 in the Federal amount column

represents wage and salary income earned both inside and outside New York State while a nonresident, and that income does not depend directly on the volume of business transacted, figure the amount earned in New York State by completing a Schedule A for each job where such wages or salaries were earned inside and outside New York State.

However, if you changed your residence into or out of New York State during the year, do not allocate any income earned for the resident period.

If you have to allocate wages or salaries received from more than one job, you must complete a separate Schedule A for each job showing the wages or salaries, and workdays, that apply to each job. Total the line o amounts from all Schedule A sections and include the total on line 1 of Form IT-203.

If the period of employment is less than a full year, base the figures you enter in Schedule A on the actual period of employment. For example, if you were employed in and out of New York State for separate periods of 170 days by one employer and 195 days by another employer, enter 170 days on line 1a of the first allocation schedule and 195 days on line 2a of the second schedule.

If you were married and both you and your spouse worked in New York State and earned wages subject to allocation, each of you must complete a separate Schedule A for each job with allocable wages. If you are filing jointly, include the combined amounts of wages allocated to New York from the separate Schedule A's on Form IT-203, line 1, in the New York State amount column.



Failure to complete Schedule A of Form IT-203-ATT and attach it to your return will result in a delay in the processing of your return.

#### Line 2

#### Taxable interest income

Federal amount column - Enter the taxable interest income reported on your federal return.

New York State amount column - Enter that part of the Federal amount column that represents interest income earned as a nonresident that is part of the receipts of a business, trade, profession or occupation carried on in New York State. If you carry on business both in and out of New York State, see the instructions for line 6.

If you were a part-year resident, you must also add the part of the federal amount that was earned while you were a resident.

#### Line 3

#### **Ordinary dividends**

Federal amount column - Enter the ordinary dividends reported on your federal return.

New York State amount column - Enter that part of the Federal amount column that represents ordinary dividends earned as a nonresident that is part of the receipts of a business, trade, profession or occupation carried on in New York State. If you carry on

business both in and out of New York State, see the instructions for line 6.

If you were a part-year resident, you must also add the part of the federal amount that was earned while you were a resident.

#### Line 4

#### Taxable refunds, credits, or offsets of state and local income taxes

Federal amount column - Enter the total taxable state and local income tax refunds, credits, or offsets included as income on your federal return. Also enter this amount on line 23, Federal amount column.

New York State amount column - Enter that part of the Federal Amount column that represents the amount derived from or connected with New York State sources as a nonresident. Also enter this amount on line 23, New York State amount column.

If you were a part-year resident, include that part of the Federal amount column that you received while you were a New York State resident and any amount derived from or connected with New York sources as a nonresident. Also include this amount on line 23, New York State amount column.

#### Line 5

#### Alimony received

Federal amount column - Enter the total alimony received as reported on your federal return.

New York State amount column - Do not enter any alimony received for the period you were a nonresident.

If you were a part-year resident, enter only that part of the Federal amount column which represents the total alimony received while you were a New York resident.

#### Line 6

#### **Business income or loss**

Federal amount column - Enter your business income or loss reported on your federal return and attach a copy of your federal Schedule C or Schedule C-EZ

New York State amount column - Enter the part of the Federal amount column that represents business income or loss you received as a nonresident from a business. trade or profession carried on in New York State

If you were a part-year resident, you must also add the part of the federal amount that represents business income or loss you received while you were a resident.

Business carried on - Your business, trade, profession or occupation (not including personal service as an employee) is considered to be carried on in New York State if you have, maintain, operate or occupy desk space, an office, a shop, a store, a warehouse, a factory, an agency or other place where your affairs are regularly carried on in New York State. This definition is not exclusive. Your business is considered to be carried on in New York State if it is transacted here with a fair measure of permanency and continuity.

Business carried on both in and out of New York State – If your business, trade or profession is carried on both in and out of New York State and you maintain accounts clearly reflecting income from the New York operations, enter the net profit or loss from business carried on in New York State on line 6 in the New York State amount column.

If the New York State income of the business cannot be determined from your books, income from business carried on both in and out of New York State must be allocated according to a prescribed formula or an approved alternative method. Form IT-203-A, *Nonresident Business Allocation Schedule*, containing the statutory formula and other instructions pertaining to the allocation of business income, must be completed for this purpose and attached to Form IT-203. If you submit an alternative method for allocation, you must also complete Form IT-203-A and submit all information about your own method of allocation.

If you are self-employed and carry on a trade, business or profession in New York City, you may also be required to file Form NYC-202, *City of New York Unincorporated Business Tax Return.* For more information, see the Instructions for Form NYC-202. You can get this form and its instructions by calling the NYC Department of Finance. See *How to get New York City forms* on page 8. Since New York State does not administer the New York City unincorporated business tax, **do not** file your Form NYC-202 with your state return.

#### Line 7

#### Capital gain or loss

**Federal amount column** – Enter your capital gain or loss from the sale or exchange of property, including securities, as reported on your federal return. Attach a copy of federal Schedule D, if one was required to be completed for federal purposes, and any related schedules.

#### New York State amount column -

Nonresidents - Figure the amount to be included on line 7, New York State amount column, as capital gain or loss from New York State sources in accordance with federal provisions for determining capital gains and losses. This includes a deduction for any capital loss carryover from New York State sources. Use a copy of federal Schedule D (Form 1040) as a worksheet in determining your New York capital gain or loss. Include in your computations only transactions that were from New York State sources. If these computations result in a net capital loss for New York State purposes, the loss is limited to \$3,000 (\$1,500 if you are married and filing separately) on the New York State return. Any balance of a 2000 net capital loss (in excess of the amount claimed on the 2000 return) will be treated as a carryover loss to be claimed on returns for later years.

**Part-year residents** – Enter that part of the *Federal amount* column that represents capital gains or losses realized during your resident period. Also include any capital gains or losses (included in the *Federal amount* column) realized during your period of nonresidence that are from New York State sources.

Capital transactions from New York sources – Include capital gains or losses derived from real or tangible personal property located

within New York State, whether or not connected with a trade or business, and capital gains or losses from stocks, bonds and other intangible personal property used in or connected with a business, trade, profession or occupation carried on in New York State. Also include your share of any capital gain or loss derived from New York sources of a partnership of which you are a member (from Form IT-204), an estate or trust of which you are a beneficiary (from Form IT-205 or IT-205-A) or an electing New York State S corporation of which you are a shareholder (obtain your share of these items from the S corporation). If any capital gains or losses are from business property (other than real property) of a business carried on both in and out of New York State, apply the business allocation percentage (from Form IT-203-A) or approved alternative method in determining the New York capital gain or loss. Gains and losses from the sale or disposition of real property are not subject to allocation. In all cases, use the federal basis of property in computing capital gains or losses.

#### Line 8

#### Other gains or losses

**Federal amount column** – Enter the other gains or losses from the sale or exchange of assets used in a trade or business, as reported on your federal return. Attach a copy of federal Form 4797.

*New York State amount* column – As a nonresident, figure the amount(s) to be included on line 8, in the *New York State amount* column, as the gain or loss from the sale or exchange of noncapital assets by applying the federal provisions for determining gains or losses from the sale or exchange of other than capital assets to your New York State transactions.

If you were a part-year resident, you must also add the part of the federal amount that was from other gains or losses from the sale or exchange of noncapital assets while you were a resident.

Noncapital transactions from New York State sources are those noncapital transactions includable in your federal return pertaining to property used in connection with a business, trade, profession or occupation carried on in New York State. Also included is your share of any noncapital gain or loss from a partnership of which you are a member (from Form IT-204) or an estate or trust of which you are a beneficiary (from Form IT-205 or IT-205-A) or an electing New York State S corporation of which you are a shareholder (obtain your share of these items from the S corporation). Use Form IT-203-A if an allocation is required.

#### Line 9

#### Taxable amount of IRA distributions

Federal amount column – Enter the amount reported on your federal return.

#### New York State amount column -

**Nonresidents – Do not** enter any part of the *Federal amount* in the *New York State amount* column.

If you were a **part-year resident**, enter only that part of the federal amount that was received while you were a resident.

#### Need help? See the back cover of these instructions.

See the instructions for line 27 on page 22 to see if you qualify for the pension and annuity income exclusion.

#### Line 10

Taxable amount of pensions and annuities *Federal amount* column – Enter the taxable amount of pensions and annuities reported on your federal return.

#### New York State amount column -

**Nonresidents:** Certain pension income received while a nonresident is **not** taxable to New York State and should not be included in the *New York State amount* column.

Section 114 of Title 4 of the U.S. Code creates a limitation on state income taxation of certain pension income. The law prohibits states from taxing certain retirement income of a nonresident. It protects all income received from pension plans recognized as *qualified* under the IRC and also exempts income received under certain deferred compensation plans that are *nonqualified* retirement plans under the tax code, but which meet additional requirements.

Even if your pension or other retirement benefit is not exempt under Title 4 of the U.S. Code, it is still exempt if it meets the New York definition of an annuity.

If the pension and annuity income is **not** exempt from New York tax, as explained above, and is based on services performed inside and outside New York State, enter on line 10 the amount of pension and annuity income received to the extent that the services were performed in New York State.

**Part-year residents:** Enter that part of the *Federal amount* column that represents the taxable amount of pensions and annuities received while a New York State resident.

**Do not enter** that part of the *Federal amount* column that represents a pension or annuity or other retirement benefit that is exempt from New York tax (as described above) because you received it as a nonresident.

If the amount on line 10 represents a pension or other benefit paid by the New York State or a municipal retirement system (including distributions from the TIAA-CREF Optional Retirement Program) or the United States, its territories or possessions, political subdivisions of these territories or possessions, the District of Columbia or any agency or instrumentality of any of the above (including the military), also include this amount on line 24. For more information, see the instructions for line 24 on page 22.

If you entered an amount on line 10, either column, see the instructions for line 27 on page 22 to see if you qualify for the pension and annuity income exclusion.

#### Line 11

Rental real estate, royalties, partnerships, S corporations, trusts, etc.

**Federal amount column** – Enter the amount reported on your federal return and attach a copy of federal Schedule E.

**New York State amount column** – Enter that part of the *Federal amount* column that was derived from or connected with New York State sources as a nonresident. See the

instructions below relating to each type of income received from these sources.

If you were a part-year resident, you must also add the part of the Federal amount column that was received from these sources while you were a resident.

Rent and royalty income - As a nonresident, report in the New York State amount column rents and royalties from: (1) real property located in New York State, whether or not used in connection with a business; (2) tangible personal property not used in a business if such property is located in New York State; and (3) tangible and intangible personal property used in or connected with a business, trade, profession or occupation carried on in New York State.

If a business is carried on both in and out of New York State, apply the business allocation percentage (from Form IT-203-A) or alternate method to items included in item (3) in the preceding paragraph to determine the income from New York State sources. However, do not allocate income from real property. That income must be entirely included if the real property is located in New York State and entirely excluded if the real property is located outside New York State.

Also report in the New York State amount column your share of any rental or royalty income from a partnership of which you are a member (from Form IT-204) or an estate or trust of which you are a beneficiary (from Form IT-205 or IT-205-A).

Partnerships - As a nonresident, enter in the New York State amount column your distributive share of partnership income obtained from Form IT-204. If your distributive share includes any other items of partnership income taxable to a nonresident, those items must be included elsewhere in the New York State amount column on the appropriate lines. For example, your share of a partnership's New York capital gain would be included in determining the amount to be reported on line 7.

S corporation shareholders — As a nonresident, enter in the New York State amount column your pro rata share of an electing New York S corporation's items of income, gain, loss and deduction. Obtain your share of these items from the S corporation. If your share includes any other items of income, such as dividends or capital gains, those items must be included elsewhere in the New York State amount column on the appropriate lines. If the corporation carried on business both in and out of New York State, the corporation's business allocation percentage and investment allocation percentage determined under Article 9-A, or the entire net income allocation percentage determined under Article 32, must be used to figure the amount of your income or loss that was derived from or connected with New York State sources.

Part-year resident of a partnership or part-year resident of an S corporation -If you were a part-year resident, you must determine your distributive share of partnership income and your pro rata share of S corporation income to be reported on the Part-year resident income allocation worksheet (on page 14), according to the

number of days in your resident and nonresident periods. The portion prorated to your nonresident period is limited to the percentage of the distributive share of partnership income and the pro rata share of S corporation income derived from or connected with New York State sources. Based on these rules, the amount of an

individual's distributive or pro rata share of partnership or New York S-corporation income to be included in the New York State amount column is computed using the following formula:

Step 1 (resident period) - To determine the individual's New York income while a resident, multiply the individual's distributive or pro rata share of income for federal income tax purposes for the tax year by a fraction whose numerator is the number of days in the individual's tax year that he or she was a resident of New York State, and whose denominator is the total number of days in the individual's tax year.

Step 2 (nonresident period) - To determine the portion of partnership or the S-corporation income attributable to the period of nonresidence and includable in New York source income, multiply the individual's federal distributive or pro rata share of income for federal income tax purposes by a fraction whose numerator is the number of days in the individual's tax year that he or she was a nonresident of New York, and whose denominator is the total number of days in the individual's tax year. Multiply this result by the partnership's or New York S corporation's New York allocation percentage for the year.

Step 3 – Add the amounts computed in Steps 1 and 2. This is the amount to include in the New York State amount column.

Example - Sam Smith was a partner in partnership Q during 2000. Partnership Q's taxable year ends on December 31, 2000. Partnership Q carried on business both within and outside New York State and has determined that the partnership's New York allocation percentage is 65%. For tax year 2000, the distributive share of income from partnership Q included in Sam's federal and New York adjusted gross income (the Federal amount column on Form IT-203) was \$40,000. Sam changed residence from New York State to New Jersey on September 30, 2000. Using Steps 1 through 3, the amount of partnership income that Sam Smith must include in New York source income (the New York State amount column) on his 2000 Form IT-203, New York State part-year resident return, is computed as follows:

#### Step 1 (resident period)

274 (number of days from <u>1/1/2000 - 9/30/2000)</u> × \$40,000 = \$29,945.35 366

#### Step 2 (nonresident period)

92

(number of days from 10/1/2000 - 12/31/2000)× \$40,000 = \$10,054.64 × .65 = \$6,535.51 366

#### Step 3

Total amount to include in New York State amount column = \$36,480.86

Estates and trusts - Report in the New York State amount column your share of estate or trust income as a nonresident or part-year resident from New York State sources obtained from information provided by the fiduciary from Form IT-205 and Form IT-205-A. If your share includes any items of taxable estate or trust income from

17 Instructions for Form IT-203

New York State sources not reported on line 11, those items should be included elsewhere in the New York State amount column on the appropriate line describing that income.

Passive activity loss limitations - Any deduction for passive activity losses for a nonresident must be recomputed to determine the amounts that would be allowed if the federal adjusted gross income took into account only items of income, gain, loss or deduction derived from or connected with New York sources.

If you were a part-year resident, you must recalculate your passive activity loss limitations as if separate federal returns were filed for your resident and nonresident periods.

#### Line 12

#### Farm income or loss

Federal amount column - Enter the amount reported on your federal return and attach a copy of your federal Schedule F, Form 1040.

New York State amount column - Enter that part of the Federal amount column that represents income or loss from farming carried on in New York State as a nonresident.

Reporting farm income is similar to reporting business income. See the instructions for reporting business income (line 6) on page 15, including the instructions for reporting when business is carried on both in and out of New York State.

If you were a part-year resident, you must also add the part of the federal amount that represents farm income or loss for the period you were a resident.

#### Line 13

#### Unemployment compensation

Federal amount column - Enter the amount reported on your federal return.

New York State amount column - Enter that part of the Federal amount column that represents taxable unemployment compensation received as a nonresident and derived or resulting from employment in New York State.

If the unemployment compensation received from New York State sources is based on wage or salary income earned partly in and partly out of New York State, figure the amount allocable to New York State in the same manner as the wage and salary income on which it is based.

If you were a part-year resident, you must also add the part of the federal amount that was received while you were a resident.

#### Line 14

#### Taxable amount of social security benefits

Federal amount column - Enter the amount of taxable social security (and Tier 1 railroad retirement benefits) reported on your federal return. Also enter this amount on line 25.

#### New York State amount column -

Nonresidents - Do not enter any amount received for the period you were a nonresident.

Part-year residents - If you were a part-year resident, enter that part of the Federal amount column that represents any taxable amount of social security (and Tier 1 railroad retirement

#### 18 Instructions for Form IT-203

benefits) you received while you were a New York State resident. Also enter this amount on line 25.

#### Line 15

#### Other income

**Federal amount column** – Enter the total other income reported on your federal return. Write each type of income and its amount in the white area on line 15. If you need more room, make a list showing each type of income and its amount, and attach the list to your New York return.

*New York State amount* column– Enter that part of the *Federal amount* column derived from or connected with New York State sources as a nonresident.

New York State Lottery winnings – Based upon a recent law change, prizes won by a **nonresident** in the New York State Lottery are New York source income includable in the New York State amount column if:

- the prize was won on or after October 1, 2000, and
- the total proceeds of the prize are more than \$5,000.

*Proceeds* means the total amount of the prize won (not the installment amount, if the prize is payable in installments), less the cost to purchase just the winning ticket. If the prize is won by a group, the total prize won by the group (less the cost of the winning ticket), and not each group member's share of the prize, is used to determine if the proceeds exceed \$5,000.

Accordingly, if you won a New York State Lottery prize on or after October 1, 2000, and the proceeds of that prize were more than \$5,000, the total amount of the prize (not the proceeds) you received during 2000 that was included in the *Federal amount* column on line 15 must also be included in the *New York State amount* column on line 15.

However, if you won more than one lottery prize on or after October 1, 2000, but none of the proceeds of the individual prizes exceeded \$5,000, do not include any of the prize(s) in the *New York State amount* column. This is true even if the total proceeds of all prizes won exceed \$5,000.

The following examples illustrate the reporting of New York State Lottery prizes in the *New York State amount* column:

Example 1: On July 12, 2000, you won a New York State Lottery prize of \$6,350. On December 6, 2000, you won a New York State Lottery prize of \$7,200. The cost to purchase the winning tickets was \$1.00 for each ticket. The proceeds from the July 12, 2000, prize would be \$6,349 (\$6,350 -\$1.00), and the proceeds from the December 6, 2000, drawing would be \$7,199 (\$7,200-\$1.00). You must include the total prize of \$7,200 that you received from the December 6 drawing in the New York State amount column on line 15 because the proceeds exceeded \$5,000 and the prize was won on or after October 1, 2000. The total prize of \$6,350 that you received from the July 12 drawing is not included in the New York State amount column on line 15, even though the proceeds exceeded \$5,000, because the prize was won before October 1, 2000.

Example 2: On October 8, 2000, you won a New York State Lottery prize of \$6,000. On November 28, 2000, you won a New York State Lottery prize of \$5,000. The cost to purchase the winning tickets was \$1.00 for each ticket. The proceeds from the October 8, 2000, prize would be \$5,999 (\$6,000- \$1.00), and the proceeds from the November 28, 2000, drawing would be \$4,999 (\$5,000- \$1.00). Accordingly, since the proceeds from the prize won on November 28, 2000, were not more than \$5,000 (\$4,999), you do not have to include the \$5,000 prize you received in the New York State amount column. However, since the proceeds of the October 8, 2000, prize (\$5,999) exceeded \$5,000, you must include the \$6,000 you received from that prize in the New York State amount column.

Example 3: On October 25, 2000, you won a New York State Lottery prize of \$2,600. On November 16, you won another New York State Lottery prize of \$3,000. The cost to purchase the winning tickets was \$1.00 for each ticket. Accordingly, the total proceeds of both prizes were \$5,598. However, because the proceeds of each prize separately were not more than \$5,000, you do not have to include either prize in the New York State amount column.

Example 4: On November 20, 2000, you won a \$1 million lottery prize as part of a group. Your share of the group's prize was \$50,000, payable in installments of \$2,500 for 20 years. You received the first installment on November 25, 2000. Since the total proceeds of the prize won by the group (\$999,999) are over \$5,000, you must include the \$2,500 installment received in 2000 in the New York State amount column. In addition, for the next nineteen years, you must include each annual installment of \$2,500 in the New York State amount on your nonresident return.

If you are a part-year New York State resident you must include in the *New York State amount* column the amount of any lottery prize you won while a New York State resident, and the amount of any lottery prize you won during your nonresident period if the prize was won on after October 1, 2000, and the total proceeds of the prize are more than \$5,000.

Example – On March 15, 2000, as a resident of New York State, you won \$3,000 in the New York State Lottery. You moved to Connecticut and became a resident there on June 1, 2000.

On November 12, 2000, you won a New York State Lottery prize of \$7,200. The cost to purchase the winning ticket was \$1.00. The proceeds from that drawing would be \$7,199 (\$7,200-\$1.00). You must include the total prize of \$7,200 you won while a nonresident, (because the proceeds exceeded \$5,000 and the prize was won on or after October 1, 2000), and the \$3,000 you won while a resident of New York State, in the New York State amount column on line 15.

In the case of a lottery prize you elected to receive on the installment basis, see *Special accruals* beginning on page 5.

**Net operating loss** – If you have a net operating loss derived from New York sources (without a corresponding federal net operating loss) that you are carrying forward to 2000, enter the amount of the loss in the *New York* 

#### Need help? See the back cover of these instructions.

State amount column on line 15 with a minus sign (-). Attach a statement explaining the loss.

If you were a part-year resident, you must also add the part of the federal amount that was received while you were a resident.

#### Line 16

Add lines 1 through 15 of each column, and enter the totals on line 16.

#### Line 17

#### Total federal adjustments to income

**Federal amount column** – Enter the total adjustments to income reported on your federal Form 1040, line 32. (If you filed federal Form 1040A, enter the amount reported on line 18). Write each adjustment and its amount in the white area on Form IT-203, line 17. If you need more room, make a list showing each adjustment and its amount and attach the list to your New York return.

If you did not have to file a federal return, claim the same adjustments to income that you would have claimed for federal income tax purposes.

**New York State amount column** – Enter that part of the **Federal amount** column that represents adjustments connected with income from New York State sources while you were a nonresident.

If you were a part-year resident, you must also add the part of the federal adjustment deductible while you were a New York State resident.

Alimony paid – All or a portion of a federal adjustment for alimony paid is allowed in the *New York State amount* column for nonresidents and part-year residents.

You must use the following formula to figure the amount of the federal deduction allowed in the *New York State amount* column for alimony paid:

NY State amount	Federal		New
column, line 16 X	alimony	=	York
Federal amount	deduction		alimony
column, line 16			deduction

The New York alimony deduction included on line 17 cannot be more than the alimony deduction claimed on your federal Form 1040, line 31a.

#### Moving expenses

Nonresidents - If you moved to a new home because you changed job locations in New York State or you started a new job in New York State, moving expenses that you incurred during your nonresident period are adjustments connected with income from New York State sources and are deductible. Include in the New York State amount column the part of the Federal amount column that represents adjustments connected with income from New York State sources. If your new job or new work location is outside New York State, your moving expenses are not deductible in the New York State amount column since they are not considered to be connected with income from New York State sources.

**Part-year residents** – If you were a part-year resident, any moving expenses that you paid or incurred during your resident period are deductible. Include that part of the federal amount in the *New York State amount* column.

Moving expenses that you paid during your nonresident period are deductible **only** if your new work location is within New York State. (See *Nonresidents*, on page 18.)

#### Other adjustments

Any adjustment item that relates to wage or salary income earned partly in New York State or to income from a business that is carried on both in and out of New York State must be allocated to New York State on the same basis as the income to which it relates.

Example – You are allowed an adjustment of \$800 on your federal return for payments by a self-employed person to a retirement plan, and these payments were made in connection with a business you operated both in and out of New York State.

If, in determining your business income from New York State sources, you figure your business allocation percentage on Form IT-203-A to be 75% (see the instructions for line 6 on page 15), then 75% of this adjustment, or \$600, should be included in the New York State amount column on line 17.

#### **Line 18**

#### Federal adjusted gross income

Subtract line 17 from line 16 in each column and enter the results on line 18. Generally, the amount in the *Federal amount* column will be the same as the adjusted gross income reported on your federal return. If you are a **part-year resident**, this amount may include special accruals. (For further information, see *Special accruals*, beginning on page 5 of these instructions.)

## New York additions and subtractions/ New York adjusted gross income

Certain items of income not taxed by the federal government are taxed by New York State. These New York additions must be included in your federal adjusted gross income in the Federal amount column and, to the extent they relate to income, loss or deduction derived from or connected with New York State sources, included in the New York State amount column. Enter any of the listed additions on lines 19 through 21. There are also certain items of income taxed by the federal government but not taxed by New York State. These New York subtractions must be deducted from your federal adjusted gross income in the Federal amount column and, to the extent they relate to income, loss or deduction derived from or connected with New York State sources, in the New York State amount column. Enter any of the listed subtractions on lines 23 through 28. New York additions and subtractions that relate to intangible items of income, such as interest or ordinary dividends, are only required to the extent the property that generates the income is employed in a business, trade, profession or occupation carried on in New York State. See the instructions for lines 19 through 28 to identify any additions and subtractions that apply to you.

If you were a part-year resident, include the portion of any of the additions and subtractions that relate to your New York State resident period in the *New York State amount* column. Also, for the period you were a nonresident, include in the *New York State amount* column the portion of any of the additions and subtractions to the extent they are related to a business, trade, profession or occupation carried on in New York State or are from real or tangible personal property located in New York State.

**Partners** — If you have income from a partnership, include any New York additions and subtractions that apply to that income. Determine your share of partnership additions and subtractions from the partnership return, Form IT-204.

Beneficiaries (estates and trusts) - If you have income from an estate or trust, any New York additions and subtractions that apply to that income as well as any additions to or subtractions from federal itemized deductions, will be shown in your share of a single fiduciary adjustment. You, as a nonresident beneficiary, must include in the Federal amount column your share of the total fiduciary adjustment. Include in the New York State amount column only that portion of the nonresident beneficiary's share of the fiduciary adjustment that relates to income, loss or deduction derived from or connected with New York State sources. Attach a schedule showing how the fiduciary adjustment was figured. If the adjustment is a net addition, enter this amount on line 21; if the adjustment is a net subtraction, enter this amount on line 28. Identify this item as a *fiduciary adjustment*.

If you filed federal Form 4970, *Tax on Accumulation Distribution of Trusts*, the income you reported on line 1 of Form 4970 is not included on Form IT-203, line 11. The Internal Revenue Code considers the distribution part of federal gross income. Therefore, you must include on line 21 the amount of income you reported on Form 4970, line 1, less any interest income on state and local bonds and obligations of New York State or its local governments (that was included on Form 4970, line 5).

S corporation shareholders — If you are a shareholder of a federal S corporation for which the election to be a New York S corporation was in effect for the taxable year, include in the Federal amount column any of the following additions and subtractions that apply to your pro rata share of S corporation items of income, loss or deduction. Include in the New York amount column any of the additions or subtractions included in the Federal amount column that relate to your pro rata share of S corporation items of income, loss or deduction that are derived from or connected with New York sources. Additions A-16, A-17 and A-18 and subtraction S-20 do not apply to you since they apply only to nonelecting S corporations. If the election to treat the corporation as a New York S corporation terminated during the taxable year, you must allocate those items.

Obtain your share of S corporation items of income, loss and deduction from the S corporation.

If you are a shareholder of an S corporation that was eligible to make the election to be a New York S corporation for the tax year but did not make the election, include additions A-16, A-17 and A-18 and subtraction S-20 in the *Federal amount* column. Include in the *New York State amount* column additions A-16, A-17, and A-18, and subtraction S-20, **only** if the S corporation stock was held as an asset of another business carried on by the shareholder in New York State. For example, if the S corporation's stock is held as an asset of a sole proprietorship operated by the shareholder in New York State, the shareholder is required to include the above additions and subtraction in the *New York State amount* column.

If you were not eligible to make the election to treat your corporation as a New York S corporation because the corporation was not subject to Article 9-A general business corporation franchise tax, or Article 32 banking corporation franchise tax, include in the Federal amount column any of the additions and subtractions below that apply to your pro rata share of S corporation items of income, loss or deduction. Include in the New York State amount column any additions and subtractions below that relate to S corporation items of income, gain, loss or deductions only if the S corporation stock is held as an asset of another business carried on by the shareholder in New York State. For example, if the S corporation's stock is held as an asset of a sole proprietorship operated by the shareholder in New York State, the shareholder must include any required additions and subtractions in the New York State Amount column. Additions A-15, A-16, A-17, and A-18, and subtractions S-19 and S-20, do not apply to you since they apply only to electing and nonelecting New York S corporations.

If a gain or loss is recognized on your federal income tax return due to the disposition of stock or indebtedness of an S corporation that did not elect to be a New York S corporation for any taxable year after December 31, 1980, make addition A-18 or subtraction S-19, whichever applies to you.

You must make the additions and subtractions for the taxable year of the S corporation that ends in your taxable year.

## New York additions

#### Line 19

Interest income on state and local bonds (but not those of NYS or its localities)

Federal amount column — Enter any interest income on bonds or obligations of other states or political subdivisions of those states that you received or that was credited to you during 2000, that was **not** included in your federal adjusted gross income. This includes interest income on state and local bonds (but not those of New York State and local governments within the state), interest and dividend income from tax-exempt bond mutual funds and tax-exempt money market funds that invest in obligations of states other than New York. **New York State amount column** — Do **not** make this addition for any period you were a **nonresident** unless the addition is attributable to a business, trade, profession or occupation carried on in New York State.

If you were a part-year resident, you must also add the part of the federal amount that you received or that was credited to you for the period you were a resident.

#### Line 20

## Public employee 414(h) retirement contributions

Enter in both the *Federal amount* column and the *New York State amount* column the amount of 414(h) retirement contributions shown on your wage and tax statement(s), New York Form IT-2102 (Copy 1) or federal Form W-2 (Copy 2) made by:

- A Tier 3 or Tier 4 member of the New York State and Local Retirement Systems, which include the New York State Employees' Retirement System and the New York State Policemen's and Firemen's Retirement System; or
- A Tier 3 or Tier 4 member of the New York State Teachers' Retirement System; or
- an employee of the State or City University of New York who belongs to the Optional Retirement Program; or
- members of the Manhattan and Bronx Surface Transit Authority (MABSTOA) Pension Plan
- any tier member of the New York City Employees' Retirement System, the New York City Teachers' Retirement System, the New York City Board of Education Retirement System, the New York City Police Pension Fund or the New York City Fire Department Pension Fund.

Do not enter on line 20 contributions to a section 401(k) deferred arrangement, section 403(b) annuity or section 457 deferred compensation plan.

#### Line 21

#### Other additions

Some additions that are not as common as those identified individually on Form IT-203 are reported on line 21 as *Other* additions. The requirement for these additions to federal adjusted gross income are provided for in New York State Tax Law sections 612(b)(1) through 612(b)(35).

Identify any of the following additions (below and on pages 21 and 22) that apply to you by writing the item number (A-1 through A-23) and the amount of each addition in the white area on line 21. Enter the total amount of these other additions on line 21 in the applicable *Federal amount* column and, to the extent they are from New York State sources, in the *New York State amount* column. The acronym *IRC* refers to *Internal Revenue Code*.

A-1 Investment income from certain obligations of U.S. government agencies or affiliations — Federal laws specifically exempt investment income from certain obligations of U.S. government agencies or affiliations from federal taxation but not from state taxation.

If, during 2000, you received or were credited with any interest or dividend income from any

United States authority, commission or instrumentality that federal laws exempt from federal income tax but do not exempt from state income tax, **and if** you did not include that income in figuring your federal adjusted gross income (as you should not have), **then** include that income on line 21. If you are uncertain whether a particular federal bond or obligation is subject to state income tax, contact the New York State Tax Department at the number on the back cover of these instructions.

#### A-2 Personal income taxes and unincorporated business taxes deducted in determining federal adjusted gross income — No personal income taxes or

unincorporated business taxes can be deducted in the computation of New York taxable income.

If you included a deduction for state, local or foreign income taxes, including unincorporated business taxes, when figuring your federal adjusted gross income, **then** you must include the amount of that deduction on line 21. For example, if you operated a business and deducted New York City unincorporated business tax on your federal Form 1040, Schedule C, as an expense of doing business, include this tax on line 21.

**Partners** — Include on line 21 your distributive share of state, local or foreign income taxes, including unincorporated business taxes, deducted in figuring net income.

**S corporation shareholders** — If you are a shareholder of a federal S corporation for which the election to be a New York S corporation was in effect, **and if** that corporation deducted taxes imposed by Article 9-A (general business corporation franchise tax) or Article 32 (banking corporation franchise tax) of the New York State Tax Law, **then** include your pro rata share of those taxes of another state, political subdivision of another state, or the District of Columbia need be included.)

# A-3 Interest expense on loans used to buy obligations exempt from New York State tax, amortized bond premium on bonds that are exempt from New York State tax and other expenses relating to the production of income exempt from New York State tax

- (a) If your federal adjusted gross income includes a deduction for interest expense used to buy bonds, obligations or securities whose interest income is taxable for federal purposes but exempt from New York State tax, then include that interest expense on line 21.
- (b) If your federal adjusted gross income includes a deduction for the amortization of bond premiums on bonds whose interest income is taxable for federal purposes but exempt from New York State tax, then include that amortized premium on line 21.
- (c) If your federal adjusted gross income includes a deduction for expenses relating to the production of income which is taxable for federal purposes but exempt from New York State tax, **then** include that interest expense on line 21.

A-4 Special additional mortgage recording tax deduction — If you excluded or deducted special additional mortgage recording tax in

#### Need help? See the back cover of these instructions.

figuring your federal adjusted gross income and you were previously allowed a New York State personal income tax credit for that tax, **then** include on line 21 the amount excluded or deducted.

A-5 Special additional mortgage recording tax basis adjustment — If property on which you paid a special additional mortgage recording tax is sold or disposed of, and you claimed the New York State credit in a prior year for the special additional mortgage recording tax paid on that property, and the federal basis of the property was not adjusted to reflect the amount of the credit allowed, **then** include on line 21 the amount of the basis that was not adjusted for the amount of the credit claimed.

A-6 Special depreciation — If you made an election for tax years beginning before 1987 for:

- special depreciation,
- research and development expenditures,
- waste treatment facility expenditures,
- air pollution control equipment expenditures, or
- acid deposition control equipment

**then** include on line 21 the amount of depreciation or expenditures relating to these items that was deducted in determining your federal adjusted gross income. Also see subtraction S-12 on page 24 of these instructions.

A-7 Percentage depletion — If you claimed a deduction on your federal return for percentage depletion on mines, oil and gas wells, and other natural deposits, **then** include on line 21 the amount deducted in figuring your federal adjusted gross income. Also see subtraction S-11 on page 24 of these instructions.

A-8 Sales or dispositions of assets acquired from decedents — In certain cases involving assets of decedents, the assets can acquire different bases for state and federal tax purposes. In those cases, adjustments in the gains or losses on the sales or disposition of those assets must eventually be made.

If, during the tax year, there was a sale or other disposition of any stocks, bonds, property or other assets that had been either inherited or sold or disposed of directly by the estate of a decedent, and if the estate of the decedent who left behind those assets was not large enough to require the filing of a federal estate tax return, and if the executor or administrator of that estate had valued those assets for New York State purposes at less than their value for federal purposes, then include on line 21 the difference between (a) the gain or loss on that sale or disposition that you figured into your federal adjusted gross income for the tax year and (b) the gain or loss that would have resulted if the executor or administrator had valued the assets for federal purposes at the same value that he or she valued them for New York State purposes.

This adjustment will no longer be required for property acquired from decedents who die on or after February 1, 2000.

A-9 Disposition of solar and wind energy systems — In certain cases, because the federal government did not have a similar

credit to adjust the basis of the system being acquired, New York State credits taken for the purchase and installation of a solar and wind energy system have to be added to federal adjusted gross income when the system is sold or disposed of.

If in any tax year beginning on or after January 1, 1981, you took a New York State solar and wind energy credit on property, **and** if that property was sold or otherwise disposed of in 2000, **and if** a reportable gain resulted for federal income tax purposes from that sale or disposition, **and if** you had included the cost of the energy system in the federal basis of the property but did not reduce the federal basis by the state credit, **then** include on line 21 the amount of the credit you had previously claimed.

A-10 New business investment; deferral recognition — If, in any tax year beginning on or after January 1, 1982, and before 1988, you chose to subtract all or a portion of a long-term capital gain from your federal adjusted gross income because that amount had been reinvested in a new New York business, and if that reinvestment was sold in 2000, then include on line 21 the amount that you had previously subtracted.

A-11 Deductions attributable to safe harbor leases (Such a lease is a financial arrangement between either a corporation, partnership, or certain grantor trusts and a person, firm, estate, or trust to acquire and use an asset; the arrangement is allowed for federal tax purposes, but is not allowed for state tax purposes unless it involves mass transit vehicles.) - If, in figuring your federal adjusted gross income, you took deductions attributable to a safe harbor lease (except for mass transit vehicles) made under an election provided for by section 168(f)(8) of the Internal Revenue Code (IRC) as it was in effect for agreements entered into prior to January 1, 1984, then include those deductions on line 21, and see A-12, S-15, and S-16.

A-12 Safe harbor leases; election for qualified leased property (see A-11 above for a definition of safe harbor leases) — If your financial matters in 2000 involved a safe harbor lease (except for mass transit vehicles) made under an election provided for by section 168(f)(8) of the IRC as it was in effect for agreements entered into prior to January 1, 1984, then you must include on line 21 the income that you would have included in your federal adjusted gross income if such an election had not been made. Also see A-11, S-15, and S-16.

A-13 Accelerated cost recovery system (ACRS) deduction — New York State does not allow ACRS depreciation for property placed in service inside or outside New York State during tax years 1981, 1982, 1983, and 1984. You must figure your New York depreciation by using one of the methods provided for in section 167 of the IRC as it was in effect on December 31, 1980 (for example, straight line, declining balance).

For property (except for property classified as IRC section 280F property) placed in service outside New York State for tax years beginning after 1984 but before 1994, New York did not allow ACRS or MACRS depreciation under section 168 of the IRC. Instead, New York allowed the depreciation deduction that would

have been allowed under IRC section 167 as it was in effect on December 31, 1980.

However, as a result of a recent court decision, if you claimed ACRS depreciation on your federal return for property not classified as IRC section 280F property and that property was placed in service **outside** New York State in tax years beginning after December 31, 1984, but before January 1, 1994 (including property on which ACRS depreciation was figured in accordance with the Federal Tax Reform Act of 1986), you may:

- continue using the pre-1981 IRC section 167 depreciation on that property, making the applicable depreciation addition and subtraction, or,
- choose to switch to the IRC section 168 depreciation deduction.

If you choose to switch to IRC section 168 depreciation deduction, do not make the New York depreciation addition and subtraction adjustments. Instead, you will be allowed to claim the same depreciation as was claimed on the federal tax return for property placed in service outside New York State in tax years 1985 through 1993. If you switch to IRC section 168 depreciation, you must use IRC section 168 depreciation from this taxable year forward, and must use it for all subject property owned by you. For more information concerning this property, see TSB-M-99(1)I. This TSB-M is available on the Tax Department Web site.

**If** you claimed ACRS depreciation on your federal return for:

- property placed in service during tax years 1981-1984 (other than 280F property), or
- property placed in service outside New York State for 1985-1993 (other than 280F property) and you elect to continue using IRC 167 depreciation;

then include on line 21 the amount that was deducted in figuring your federal adjusted gross income. You must complete and attach Form IT-399, *New York State Depreciation Schedule.* 

A-14 Accelerated cost recovery property; year of disposition adjustment — If you disposed of property which was depreciated for federal purposes using ACRS, and if ACRS depreciation was not allowed for state purposes, then you must complete Part II of Form IT-399, New York State Depreciation Schedule, to figure the amount to include on line 21.

Additions A-15, A-16, A-17 and A-18 apply to S corporation shareholders only. For additional information, see New York State Publication 35, New York Tax Treatment of S Corporations and Their Shareholders.

A-15 S corporation shareholders; reduction for taxes — If you are a shareholder of an S corporation for which the election to be a New York S corporation is in effect for the taxable year, then include on line 21 your pro rata share of the S corporation's reductions for taxes imposed on built-in gains and reductions for taxes imposed on excess net passive income as described in sections 1366(f)(2) and (3) of the IRC.

#### A-16 S corporation shareholders;

pass-through loss or deduction items — If you are a shareholder of an S corporation for which the election to be a New York S corporation was **not** in effect for the taxable year, **then** include on line 21 any S corporation pass-through items of loss or deduction taken into account in figuring your federal adjusted gross income, pursuant to section 1366 of the IRC.

A-17 S corporation shareholders; distributions relating to stock, cash distributions during post termination transition period, and distributions of undistributed taxable income — If you had S corporation distributions that were not included in federal adjusted gross income due to the application of IRC sections 1368, 1371(e) or 1379(c), and if these distributions were not previously subject to New York personal income tax because the election to be a New York S corporation was **not** in effect, **then** include these distributions on line 21.

A-18 S corporation shareholders; disposition of stock or indebtedness with increased basis — If you had a gain or loss reported on your federal income tax return because of the disposition of stock or indebtedness of an S corporation, and if that S corporation did not have an election to treat the corporation as a New York S corporation in effect for any taxable year beginning:

- after December 31, 1980, if taxable as a corporation under Article 9-A (general business corporation franchise tax) of the Tax Law, **or**
- after December 31, 1996, if taxable as a corporation under Article 32 (banking corporation franchise tax) of the Tax Law,

**then** include on line 21 the increase in basis of stock or indebtedness that is due to the application of IRC sections 1376(a) (as it was in effect for taxable years beginning before January 1, 1983) and 1367(a)(1)(A) and (B) for each taxable year that the New York election was **not** in effect.

**Note:** The IRC sections referenced above pertain to S corporation undistributed taxable income that was required to be included in the shareholder's federal adjusted gross income.

A-19 New York City flexible benefits program (IRC 125) — If your wage and tax statement(s), New York State Form IT-2102 (Copy 1, Box 6) or federal Form W-2 (Copy 2, Box 14), show(s) that an amount was deducted or deferred from your salary under a flexible benefits program established by the city of New York or certain other New York City public employers on your behalf, **then** include this amount on line 21.

**Note:** For purposes of this addition, certain other New York City public employers include:

- City University of New York;
- New York City Health and Hospitals Corporation;
- New York City Transit Authority;
- New York City Housing Authority;
- New York City Off-Track Betting Corporation;
- New York City Board of Education;
- New York City School Construction Authority;

#### 22 Instructions for Form IT-203

- New York City Rehabilitation Mortgage Insurance Corporation;
- Manhattan and Bronx Surface Transit Operating Authority; and
- Staten Island Rapid Transit Authority.

A-20 Health Insurance and the Welfare Benefit Fund Surcharge — If you were a career pension plan member of the New York City Employees' Retirement System or the New York City Board of Education Retirement System, and if you have an amount shown on your wage and tax statement(s), New York State Form IT-2102 (Copy 1) or federal Form W-2 (Copy 2) that was deducted from your salary for health insurance and the welfare benefit fund surcharge, **then** include this amount on line 21.

A-21 Farmers' school tax credit — If you claimed the farmers' school tax credit on your 1999 New York State tax return and if you deducted your school taxes in figuring your federal adjusted gross income on your 1999 federal return, then you must include the amount of the credit claimed for 1999 on line 21 of this year's return. However, do not make this modification if you were required to report the amount of the credit as income on your 2000 federal return.

#### A-22 College tuition savings

distributions — If you made a nonqualified withdrawal from a New York State College Choice Tuition Savings Program account, then include that amount on line 21 in the *Federal amount* column. Part-year residents only — also include in the *New York State amount* column any nonqualified withdrawal(s) made while a resident of New York State.

A withdrawal is nonqualified if the funds are used for purposes other than the higher education of the designated beneficiary. See S-27 on page 25.

A-23 Qualified emerging technology investments (QETI) — If you elected to defer the gain from the sale of a QETI, then include on line 21 the amount previously deferred when the reinvestment in the New York qualified emerging technology company (that qualified you for that deferral) is sold. See subtraction S-30 beginning on page 25.

## **New York subtractions**

#### Line 23

## Taxable refunds, credits, or offsets of state and local income taxes (from line 4)

Enter the same amount(s) entered on line 4 of your Form IT-203.

#### Line 24

## Pensions of New York State and local governments and the federal government

Enter in both the *Federal amount* and *New York State amount* columns the amount included in line 10 that represents any pension you received, or distributions made to you from a pension plan which represents a return of contributions in a year prior to retirement, as an officer, employee, or beneficiary of an officer or employee of:

 New York State, which includes:
 State and City University of New York and New York State Education Department employees who belong to the Optional Retirement Program

- Manhattan and Bronx Surface Transit Operating Authority (MABSTOA)
- Long Island Railroad Company
- $\hfill\square$  Local governments within the state
- □ The United States, its territories or possessions, political subdivisions of these territories or possessions, the District of Columbia or any agency or instrumentality of any of the above (including the military)

that was included in your federal adjusted gross income (section 612(c)(3) of the Tax Law).

**Note:** In the case of the Optional Retirement Program, only that portion of the pension payments or return of contributions that is attributable to your employment with the State or City University of New York or New York State Education Department would qualify for the above subtraction.

The portion of pension payments or return of contributions that was attributable to your employment by an employer other than a New York public employer, such as a private university, and any portion attributable to contributions you made to a supplemental annuity plan which was funded through a salary reduction program do not qualify for the subtraction. However, if these payments are periodic and the individual is 591/2 or older, those payments, up to a maximum amount of \$20,000, would qualify for the pension and annuity income exclusion under section 612(c)(3-a) of the Tax Law. For more information, see the instructions for line 27 below.

#### Line 25

## Taxable amount of social security benefits (from line 14)

Enter the same amount(s) entered on line 14 of your Form IT-203.

#### Line 26

#### Interest income on U.S. government bonds

Enter in both the Federal amount and New York State amount columns the amount of interest income from U.S. government bonds or other U.S. government obligations that is included in the amount you reported on line 2. (This may be all or part of the line 2 amount or it may be zero. Check your interest income records to determine the correct amount to enter on line 26.) Interest income on bonds or other obligations of the U.S. government is not taxed by New York State. Dividends you received from a regulated investment company (mutual fund) that invests in obligations of the U.S. government and meets the 50% asset requirement every quarter qualify for the subtraction at line 26. Once this requirement is met, the portion of the dividends you receive that may be subtracted is based upon the portion of taxable income received by the mutual fund that is derived from federal obligations (section 612(c)(1) of the Tax Law).

Further information relating to meeting the 50% asset requirement and figuring your allowable subtraction (if any), can be obtained from the mutual fund.

If you include an amount on line 26 from more than one line on Form IT-203, attach a

#### Need help? See the back cover of these instructions.

schedule showing the breakdown of the subtraction being claimed for each line.

Do not list the same interest more than once on lines 26 and 28; see line 28, subtractions S-1 and S-4.

#### Line 27

#### Pension and annuity income exclusion

**Federal amount column** – If you were age 59½ before January 1, 2000, enter the qualifying pension and annuity income included in your 2000 federal adjusted gross income, **but not more than \$20,000**. If you became 59½ during 2000, enter only the amount received after you became 59½ **but not more than \$20,000**.

**Do not** enter any pension income that you received from New York State, local governments within the state, and the United States here; see the instructions for line 24 on this page.

## Qualifying pension and annuity income includes:

- periodic payments for services you performed as an employee before you retired;
- periodic and lump-sum payments from an IRA, but not payments derived from contributions made after you retired;
- periodic payments from an HR-10 (Keogh) plan, but not payments derived from contributions made after you retired;
- lump-sum payments from an HR-10 (Keogh) plan, but only if federal Form 4972 is not used. Do **not** include that part of your payment that was derived from contributions made after you retired; and
- distributions from a cafeteria plan (IRC section 125) or a qualified cash or deferred profit sharing or stock bonus plan (IRC 401(k)) but not distributions derived from contributions made after you retired.

If you and your spouse both qualify, each of you can subtract up to \$20,000 of your own pension and annuity income. However, you cannot claim any unused part of your spouse's exclusion.

If you received pension and annuity income of a decedent, you may make this subtraction if the decedent would have been entitled to it, had the decedent continued to live, regardless of the age of the beneficiary. If the decedent would have reached age 59½ during 2000, enter only the amount received after the decedent would have reached age 59½ but not more than \$20,000.

If you are also claiming the disability income exclusion, the total of your pension and annuity income exclusion and disability income exclusion cannot exceed \$20,000.

For more information, see Publication 36, General Information for Senior Citizens and Retired Persons.

Special rule for 1998 conversions of conventional IRAs to Roth IRAs - If you converted your traditional IRA to a Roth IRA during 1998, and you qualified to report the IRA income over a four-year period for federal tax purposes, you may exclude up to \$20,000 of that IRA income for each of the four years in which you are age 59½ or older for the entire year. If you reach age 59½ during the tax year, you must prorate the IRA income for that year based on the number of days that you were age 59½ or older.

Example: You converted your \$40,000 traditional IRA to a Roth IRA during 1998, and will report \$10,000 of the income in each of the tax years 1998-2001. You reach age 59½ on November 1, 2000, and therefore were age 59½ for 61 days during 2000. The portion of your 2000 IRA income that qualifies for the exclusion is \$1,667 (\$10,000 × 61/366).

If you convert your traditional IRA to a Roth IRA and do not qualify to include the income over a four-year period, you may take the exclusion only if you were age 59½ at the time the conversion took place.

#### New York State amount column -

**Nonresidents** — If you received pension or annuity income as a nonresident of New York State, and it was required to be reported in the *New York State amount* column on line 10 and it qualifies for the pension and annuity income exclusion (see page 22), enter that amount, but not more than \$20,000, on line 27 in the *New York State amount* column.

However, if the amount included in the line 10, *New York State amount* column was allocated because you performed services inside and outside New York State, the up to \$20,000 pension and annuity exclusion must be allocated in the same manner, using the same allocation percentage.

**Part-year residents:** you may be entitled to deduct in the *New York amount* column a pension and annuity income exclusion of up to \$20,000 for each of your taxable periods.

For your period of residence, include that part of the qualifying pension and annuity income that you received during the period you were a resident, but not more than \$20,000.

For your period of nonresidence, include only that part of the qualifying pension and annuity income you received during the period you were a nonresident that was required to be included in the line 10, *New York State amount* column, but not more than \$20,000. If the pension and annuity income that you received during your nonresident period was allocated to New York because it was attributable to services performed inside and outside New York State, the pension and annuity income exclusion must be allocated using the same allocation percentage applied to your pension and annuity income included on line 10.

#### **Line 28**

#### Other subtractions

Some subtractions that are not common as those identified individually on Form IT-203 are reported on line 28 as *Other* subtractions. The requirement for these subtractions from federal adjusted gross income is provided for in New York State Tax Law sections 612(c)(1) through 612(c)(36).

Identify any of the following subtractions (below and on pages 24 through 26) that apply to you by writing the item number (S-1 through S-30) and amount of each subtraction in the white area on line 28. Enter the total amount of these other subtractions on line 28 in the *Federal amount* column and, to the extent they are from New York sources, in the *New York State amount* column: S-1 Certain investment income from U.S. government agencies — If you included in your federal adjusted gross income any interest or dividend income on bonds or securities of any United States authority, commission or instrumentality that is exempt from state income taxes under federal laws, then include that income on line 28. If you are uncertain whether a particular federal bond or security is exempt from state income tax, contact the New York State Tax Department at the number on the back cover of these instructions.

#### S-2 Certain railroad retirement income and railroad unemployment insurance benefits — If you included in your 2000 federal adjusted gross income either:

- supplemental annuity or tier 2 benefits received under the Railroad Retirement Act of 1974; or
- benefits received under the Railroad Unemployment Insurance Act;

and if those benefits are exempt from state income taxes under Title 45 of the United States Code, **then** include that income on line 28.

S-3 Certain investment income exempted by other New York State laws - If you included in your federal adjusted gross income any interest or dividend income from any obligations or securities authorized to be issued by the laws of New York State, and if that income is exempt from state taxation by those laws (such as income received from bonds, mortgages, and income debenture certificates of limited dividend housing corporations organized under the Private Housing Finance Law), then include that income on line 28. If you are uncertain whether a particular obligation or security is exempt from state income tax, contact the New York State Tax Department at the number on the back cover of these instructions.

S-4 Trade or business interest expense on loans used to buy federally tax-exempt obligations that are taxable to New York State — If investment income from an obligation is taxable to a trade or business, then interest expense incurred to buy that obligation is deductible when determining New York adjusted gross income.

If you are including, on either line 19 or line 21, interest income from bonds or other obligations that are federally tax-exempt but taxable to New York State, **and if** that interest expense is attributable to a trade or business carried on by you (as opposed to personal investments), **then** include that interest expense on line 28.

# S-5 Trade or business expenses (other than interest expense) connected with federally tax-exempt income that is taxable to New York State — If income from an obligation is taxable to a trade or business, then expenses incurred to acquire or maintain that income is deductible when determining New York adjusted gross income.

If you are including, on either line 19 or line 21, income that is federally tax-exempt but taxable to New York State, **and if** you incurred expenses to either produce or collect that income or manage, conserve or protect the assets that produce that income that were not deducted for federal purposes, **and if** those expenses are attributable to a trade or business carried on by you (as opposed to personal investments), **then** include that expense on line 28.

S-6 Amortizable bond premiums on bonds that are owned by a trade or business and the interest on which is federally tax-exempt income but taxable to New York State — If investment income from an obligation is taxable to a trade or business, then expenses incurred to buy that obligation are deductible when determining New York adjusted gross income.

If you are including, on either line 19 or line 21, interest income that is federally tax-exempt but taxable to New York State, and if those bonds were bought for more than their face value (i.e., at a premium), and if you did not reduce your federal adjusted gross income by deducting the amortization of that premium attributable to 2000, and if those bonds were owned by a trade or business carried on by you in 2000 (as opposed to personal investments), then include that amortization on line 28.

S-7 Professional service corporation shareholders — Between 1969 and 1988, New York State did not allow certain expenses of professional service corporations that were deductible on federal returns. When income attributable to those expenses is eventually received, it is not taxable to New York State.

If you received or were credited with pension or annuity income or other income or gain from a plan acquired through a professional service corporation (PSC) that was both

based on membership in that PSC, and
included in your federal adjusted gross income for 2000,

and if, in a taxable year ending after 1969 and beginning before 1988, you included deductions made by that PSC for contributions to plans that produced that pension, annuity or other income, then include on line 28 the portion of those previously added deductions that can be allocated to the income you included in your 2000 federal adjusted gross income.

S-8 Wage and salary expenses allowed as federal credits but not as federal expenses — The federal government allows certain wage and salary payments to others to be taken as credits against taxes instead of as expenses against income. New York State does not have comparable credits, but does allow the expenses.

If you are entitled to take either a federal Indian employment credit, a work opportunity credit, or an empowerment zone employment credit for wages and salaries paid in 2000 to one or more people in certain groups, then include the amount of wages not deducted on line 28.

S-9 Sales or dispositions of assets acquired before 1960 with greater state than federal bases — When federally taxable gains are realized from the sale of certain assets that have higher adjusted bases for state tax purposes, subtraction adjustments must be made to reduce the gain for state tax purposes. State income tax laws prior to 1960 and currently existing state income tax laws about depletion can cause these differences in adjusted bases. If your federal adjusted gross income included a gain that was from **either**:

- property that had a higher adjusted basis for New York State income tax purposes than for federal tax purposes on December 31, 1959 (or on the last day of a fiscal year ending during 1960); or
- property that was held in connection with mines, oil or gas wells, and other natural deposits and that had a higher adjusted basis for New York State income tax purposes than for federal tax purposes when sold;

then include on line 28 of your return the lesser of:

- the gain itself; or
- the difference in the adjusted bases.

**Note:** If you divide the gain on the sale or other disposition of jointly owned property between you and your spouse, then you must also divide any subtraction for different adjusted bases between you and your spouse as well.

## S-10 Income earned before 1960 and previously reported to New York State —

Due to a different set of state income tax laws for any tax year ending before 1960 (and any fiscal tax year ending during 1960), income that you are reporting for federal purposes for 2000 that you previously reported for New York State tax purposes, is not subject to New York State tax again.

If you included any income (including annuity income) or gain in your 2000 federal adjusted gross income that was properly reported as income to New York State prior to 1960 (or during a fiscal year ending in 1960) by **either**:

- yourself; or
- the decedent or estate or trust from whom you acquired that income or gain;

then include that income or gain on line 28.

**S-11** Cost depletion — New York State does not allow percentage depletion of natural resource holdings (see A-7 on page 20) but does allow cost depletion.

If you are making addition number A-7, for any percentage depletion deducted for property in determining your federal adjusted gross income, **then**:

- compute the cost depletion that would be allowed on that property by section 611 of the IRC without any reference to either section 613 or 613-a of that code; and
- include that amount on line 28 of your return.

S-12 Special depreciation expenditures — The excess expenditures incurred in taxable years beginning before 1987 in connection with depreciable, tangible business property located in New York State may be carried over to the following taxable year or years and subtracted from federal adjusted gross income for that year(s) if those expenses exceeded your New York adjusted gross income before the allowance of those expenditures.

If you incurred such expenditures, then complete Form IT-211, *Special Depreciation Schedule*, to figure the amount to include on line 28.

S-13 Loss from the sale or disposition of property that would have been realized if a federal estate tax return had been required — If you acquired property from a decedent

and the property was valued by the executor of the estate in such a manner where the estate was insufficient to require the filing of a federal estate tax return, **and** a loss on the sale would have been realized if a federal estate tax return had been required, **then** include on line 28 the amount of the loss that would have been realized.

This adjustment will no longer be required for property acquired from decedents who die on or after February 1, 2000.

S-14 Gain to be subtracted from the sale of a new business investment reported on your federal income tax return — If you reported a capital gain on your federal income tax return from the sale of a new business investment that was issued before 1988 and was held at least six years, **then** include on line 28 one-hundred percent (100%) of that federal gain.

S-15 Amount that was included in federal adjusted gross income because the IRC 168(f)(8) election was made (see A-11 on page 21 for a definition of safe harbor leases) — If an amount was included in federal adjusted gross income (except for mass transit vehicles) solely because you made the safe harbor election on your federal return for agreements entered into before January 1, 1984, then include that amount on line 28.

S-16 Amount that could have been excluded from federal adjusted gross income had the IRC 168(f)(8) election not been made (see A-11 on page 21 for a definition of safe harbor leases) — If an amount could have been excluded from federal adjusted gross income (except for mass transit vehicles) had the safe harbor election not been made on your federal return for agreements entered into before January 1, 1984, then include that amount on line 28.

S-17 New York depreciation allowed — New York does not allow ACRS depreciation for property placed in service inside or outside New York State during tax years 1981, 1982, 1983, and 1984. You must figure your New York depreciation by using one of the methods provided for in section 167 of the IRC as it was in effect on December 31, 1980 (for example, straight line, declining balance).

For property (except for property classified as IRC section 280F property) placed in service outside New York State for tax years beginning after 1984 but before 1994, New York did not allow ACRS or MACRS depreciation under section 168 of the IRC. Instead, New York allowed the depreciation deduction that would have been allowed under IRC section 167 as it was in effect on December 31, 1980.

However, as a result of a recent court decision, if you claimed ACRS depreciation on your federal return for property not classified as IRC section 280F property and that property was placed in service **outside** New York State in tax years beginning after December 31, 1984, but before January 1, 1994 (including property on which ACRS depreciation was figured in accordance with the Federal Tax Reform Act of 1986), **then** you may:

• continue using the pre-1981 IRC section 167 depreciation on that property, making

#### Need help? See the back cover of these instructions.

the applicable depreciation addition and subtraction, or

choose to switch to the IRC section 168 depreciation deduction.

If you choose to switch to the IRC section 168 depreciation deduction, do not make the New York depreciation addition and subtraction adjustments. Instead, you will now be allowed to claim the same depreciation as was claimed on the federal tax return for property placed in service outside New York State in tax years 1985 through 1993. If you switch to IRC section 168 depreciation, you must use IRC section 168 depreciation from this taxable year forward, and must use it for all subject property owned by you. For more information concerning this property, see TSB-M-99(1)I. This TSB-M is available on the Tax Department's website (www.tax.state.ny.us).

If you claimed ACRS depreciation on your federal return for:

- property placed in service during tax years 1981-1984 (other than 280F property), or
- property placed in service outside New York State for 1985-1993 (other than 280F property), and you elect to continue using IRC 167 depreciation;

then complete Part I of Form IT-399, *New York State Depreciation Schedule*, to figure the amount of New York depreciation to include on line 28. You must attach Form IT-399 to your return.

S-18 Amount of ACRS deduction which is greater than depreciation claimed for New York State (year of disposition

adjustment) — If you dispose of property that was placed in service inside or outside New York State after December 31, 1980, but before January 1, 1985, or property that was placed in service outside New York State after December 31, 1984, but before January 1, 1994 (except for section 280F property), and your total federal ACRS deduction is more than your New York depreciation deduction for that property, then complete Part II of Form IT-399, New York State Depreciation Schedule, to figure the amount of the adjustment to enter on line 28. See addition A-14 on page 21.

Subtractions S-19 and S-20 apply to S corporation shareholders only. For additional information, see New York State Publication 35, *New York Tax Treatment of S Corporations and Their Shareholders*.

S-19 S corporation shareholders; disposition of stock or indebtedness with a reduced basis/New York additions previously made for distributions relating to stock, cash distributions during post termination transition period, and distributions of undistributed taxable income — If you had a gain or loss reported on your federal income tax return because of the disposition of stock or indebtedness of an S corporation, and if that S corporation did not have an election to treat the corporation as a New York S corporation in effect for any taxable year beginning:

 after December 31, 1980, if taxable as a corporation under Article 9-A (General Business Corporation Franchise Tax) of the Tax Law, or

 after December 31, 1996, if taxable as a corporation under Article 32 (Banking Corporation Franchise Tax) of the Tax Law,

then include on line 28 the reduction in basis of stock or indebtedness that is due to the application of IRC sections 1376(b) (as it was in effect for taxable years beginning before January 1, 1983) and 1367(a)(2)(B) and (C) for each taxable year that the New York election was **not** in effect.

If you previously made any New York additions to federal adjusted gross income required under addition A-17 on page 21 (section 612(b)(20) of the New York Tax Law) that were made with respect to the stock described above, **then** include the total of those additions on line 28.

**Note:** The IRC sections referenced above pertain to the shareholder's pro rata share of S corporation loss and deduction that was required to be taken into account in figuring the shareholder's federal adjusted gross income.

#### S-20 S corporation shareholders -

**pass-through income** — If you are a shareholder of an S corporation for which the election to be a New York S corporation was **not** in effect for the taxable year, **then** include on line 28 any S corporation pass-through income that was included in your federal adjusted gross income pursuant to section 1366 of the IRC.

S-21 Certain disability income that could have been deducted under former IRC section 105(d) — Disability income included in your federal adjusted gross income may be subtracted when figuring your New York adjusted gross income.

If you were not yet 65 when your tax year ended **and** you retired on disability and were permanently and totally disabled when you retired, **then** complete Form IT-221, *Disability Income Exclusion*, to compute your disability income exclusion to enter on line 28.

## S-22 Accelerated death benefits received that were includable in federal gross

**income** — If you included in your federal adjusted gross income an amount received by any person as an accelerated payment or payments of part or all of the death benefit or special surrender value under a life insurance policy or a payment received as a viatical settlement, as a result of terminal illness defined as life expectancy of 12 months or less, or of a medical condition requiring extraordinary medical care or treatment, regardless of life expectancy, **then** include that amount on line 28.

## S-23 Contributions for Executive Mansion, natural & historical resources, not

deducted elsewhere - If you made contributions for the purpose of the preservation, improvement, and promotion of the Executive Mansion as a historical and cultural resource of the state of New York, or if you made contributions to the Natural Heritage Trust for the purpose of the preservation and improvement of the natural and historical resources constituting the natural heritage of the people of the state of New York in furtherance of their welfare and prosperity, and you did not deduct the amounts in determining federal adjusted gross income or New York itemized deductions, then include that amount on line 28 (sections 54.15 and 55.15 of the Arts and Cultural Affairs Law).

#### S-24 Qualified long-term care

**insurance** — Qualifying long-term care insurance means a policy that is both approved by the New York State Superintendent of Insurance (pursuant to section 1117(g) of the Insurance Law), and is a qualified long-term care insurance contract under section 7702B of the IRC which entitles you to claim the premiums paid as a federal itemized deduction.

If you paid premiums for qualifying long-term care insurance **then** include on line 28 the amount of premiums paid up to the limitation shown in the chart below.

If you are married and both you and your spouse have qualifying long-term care premiums, both of you may claim the subtraction up to the qualifying amounts. However, you may not claim any unused part of your spouse's subtraction.

**Part-year residents:** you may be entitled to include in the *New York State amount* column qualifying long term care insurance premiums paid up to the limitation shown below for each of your taxable periods.

For your period of residence, you can include the amount of the premiums paid during that period but not more than the limitation shown in the chart below.

For your period of nonresidence, you can include the amount of the premiums paid during that period but not more than the limitation shown below.

Limitation		
If your age at the end	you	cannot
of 2000 was: cla	im mo	re than:
40 or younger	. \$	220
at least 41 but not more than 50	. \$	410
at least 51 but not more than 60	. \$	820
at least 61 but not more than 70	. \$	2,200
71 or older	. \$	2,750
<b>Note:</b> If you are figuring your Ne itemized deduction on Form IT-2 the instructions for Form IT-203-, page 34.	03-AT1	

S-25 Long-term residential care deduction - If you were a resident in a continuing care retirement community that was issued a certificate of authority by the New York State Department of Health to operate as a continuing care retirement community, then include in line 28 the portion of the fees you paid during the year that are attributable to the cost of providing long-term benefits to you under a continuing care contract. However, do not enter more than the premium limitation shown for your age in the table for subtraction S-24 above. If you and your spouse both qualify, you may each take the subtraction. However, you cannot claim any unused part of your spouse's subtraction.

#### **College tuition savings**

S-26 College tuition savings deduction — If you made contributions as the account owner to one or more college tuition savings account(s) established under the New York State College Choice Tuition Savings Program, and the contributions were not deductible or eligible for a credit for federal income tax purposes, then include that amount, up to \$5,000, on line 28 in the Federal amount column. Part-year residents only — also include in the New York State amount column any such contribution(s) made while a resident of New York State. For a husband and wife who are each account owners, each may enter on line 28 up to \$5,000 of contributions to a family tuition account. However, one spouse may not claim the unused part of the other spouse's subtraction.

S-27 College tuition savings distributions — If you made a withdrawal from a New York State College Choice Tuition Savings Program account and part of the withdrawal was included in your federal adjusted gross income, then include that amount on line 28 in the Federal amount column. Part-year residents only — also include in the New York State amount column any such withdrawal(s) made while a resident of New York State. See A-22 on page 22.

#### Nazi persecution

S-28 Distributions made to a victim of Nazi persecution - If you included in your federal adjusted gross income amounts received from an eligible settlement fund or grantor trust as defined by section 13 of the Tax Law, (because you were an individual who was persecuted or targeted for persecution by the Nazi regime because of race, religion, ethnicity, sexual orientation, national origin, or physical or mental disability or handicap), or distributions received because of your status as a victim of Nazi persecution, or as a spouse or heir of the victim (successors or assignees, if payment is from an eligible settlement fund or grantor trust) then include that amount on line 28.

S-29 Items of income related to assets stolen from, hidden from, or otherwise lost to a victim of Nazi persecution - If you received items of income attributable to, derived from, or in any way related to assets stolen from, hidden from, or otherwise lost to a victim of Nazi persecution immediately prior to, during, and immediately after World War II, including but not limited to interest on the proceeds receivable as insurance under policies issued to a victim of Nazi persecution by European insurance companies immediately prior to and during World War II, or as a spouse or heir of such victim, and that income was included in your federal adjusted gross income, then include on line 28 the amount of that income included in federal adjusted gross income.

However, do not include on line 28 income attributable to assets acquired with assets as described above or with the proceeds from the sale of any asset described above. Also, do not enter on line 28 any income if you were not the first recipient of the asset, or if you are not a victim of Nazi persecution, or a spouse or descendent of a victim.

S-30 Qualified emerging technology investments (QETI) — You may defer the gain on the sale of qualified emerging technology investments (QETI) that are:

(1) held for more than 36 months, and(2) rolled over into the purchase of a new QETI within 365 days.

Replacement QETI must be purchased within the 365 day period beginning on the date of sale. The gain is not deferred and must be recognized to the extent that the amount realized on the sale of the original QETI exceeds the cost of replacement QETI. The gain deferral applies to any QETI sold on or

#### 26 Instructions for Form IT-203

after March 12, 1998, that meets the holding-period criteria. The gain deferred must be added back in the year the replacement QETI is sold.

If you elect to defer the gain from the sale of QETI, then include on line 28 the amount of the gain deferral to the extent the gain was included in federal adjusted gross income. If purchase of the replacement QETI within the 365 day period occurs in the same taxable year as the sale of the original QETI, or in the following taxable year and before the date your personal income tax return is filed, then take the deduction on that return. If purchase of the replacement QETI within the 365 day period occurs in the following taxable year and on or after the date your personal income tax return is filed, then you must file an amended return to claim the deduction (see Amending your New York State return on page 33).

A QETI is an investment in the stock of a corporation or an ownership interest in a partnership or limited liability company (LLC). A QETI is also an investment in a partnership of an LLC to the extent such partnership or LLC invests in qualified emerging technology companies. The investment must be acquired by the taxpayer as provided in IRC section 1202(c)(1)(B) or from a person who acquired it pursuant to such IRC section. IRC section 1202(c)(1)(B) requires the acquisition to be original issue from the company, either directly or through an underwriter, and in exchange for cash, services or property (but not stock).

A qualified emerging technology company is a company that is located in New York State, that has total annual product sales of 10 million dollars or less, and meets either of the following criteria:

- its primary products or services are classified as emerging technologies; or
- it has research and development activities in New York State and its ratio of research and development funds to net sales equals or exceeds the average ratio for all surveyed companies classified (as determined by the National Science Foundation in the most recently published results from its Survey of Industry Research and Development, or any comparable successor survey, as determined by the Tax Department).

## New York adjusted gross income

#### Line 30

#### New York adjusted gross income

In the amount boxes to the left of the income percentage on line 43, enter the amounts from line 30 in the Federal amount column and the New York State amount column. If the amount on line 30 in either the Federal amount column or the New York State amount column is zero or less, skip lines 31 through 42; enter "0" on line 43 and continue on line 44.

#### Line 31

Be sure you enter the amount shown on line 30, Federal amount column, from the front of your return (and not the amount shown in the New York State amount column).

#### Tax computation

The lines for entering your federal itemized deductions are on Form IT-203-ATT. If you itemized your deductions on federal Form 1040, fill in lines 1 through 14 of Schedule C of Form IT-203-ATT. Compare the Form IT-203-ATT, line 14 amount to your allowable standard deduction amount from the Standard deduction table below and enter the larger amount on line 32.

#### Line 32

#### Standard or itemized deduction

The deduction you take on line 32 depends on which deduction you took on your federal return

If you took the standard deduction on your federal return or you did not have to file a federal return, you must take the New York standard deduction on line 32. Find the correct amount for your filing status in the following table, enter that amount on line 32 and mark an "X" in the standard deduction box next to line 32.

#### S

——— Standard deduction	on table
Standard	I deduction — n Form IT-203,
Filing status	line 32
<ol> <li>Single and you marked item C Yes</li> <li>Single and you</li> </ol>	\$ 3,000
<ul> <li>Onigic and you marked item C No</li> <li>2 Married filing joint</li> </ul>	7,500
return 3 Married filing separate	13,000
return Head of household	6,500
(with qualifying person)	10 500

(with qualifying person) ..... 10,500 ⑤ Qualifying widow(er) with dependent child ..... 13,000

 If you itemized your deductions on your federal return, complete Form IT-203-ATT, Schedule C, lines 1 through 14 and compare the Form IT-203-ATT, line 14 amount to your standard deduction shown in the table above. Your tax will be less if you enter on line 32 the larger of these amounts (if you marked filing status 3, see Caution below).

To show which deduction you are taking, be sure to mark an "X" in either the standard or the itemized deduction box next to line 32.

Caution If you are married and filing separate returns (filing status 3), both of you must take the standard deduction unless both of you itemized deductions on your federal returns and both of you elect to itemize deductions on your New York returns.

If you elect to claim the itemized deduction on line 32 of your New York return, you must attach your completed Schedule C on Form IT-203-ATT to your Form IT-203.

#### Line 34

#### New York dependent exemptions

Enter on line 34 the number of your dependent exemptions from the Dependent Exemption Worksheet below. If you filed federal Form 1040EZ, enter "0."

If you did not have to file a federal return, enter on lines a and b of the worksheet the number of exemptions that would be allowed for federal income tax purposes.

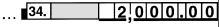
#### Need help? See the back cover of these instructions.

Exemptions are allowed only for your dependents. Personal exemptions for you and for your spouse, if you are married, are not allowed.

#### Dependent exemption worksheet \_

- a. Enter the number of exemptions claimed on federal Form 1040A or 1040, line 6d .....
- b. Enter the total number of boxes checked on federal Form 1040A or 1040, line 6a and line 6b ... b
- Subtract line b from line a. This is C. the number of your dependent exemptions to enter in the box(es) on Form IT-203, line 34 ..... C.

Example — If the result on line c above was "2," the entry on Form IT-203, line 34 would be:



Since the value of each dependent exemption is \$1,000, the total value of dependent exemptions in this example is \$2,000.

#### Line 35

#### Taxable income

Subtract the amount on line 34 from the amount on line 33. The result is your taxable income. Enter this amount on line 35 and use it to find your tax on line 36. If line 34 is more than line 33, enter "0" on line 35.

#### Line 36

#### New York State tax

- -If your New York adjusted gross income (amount on Form IT-203, line 31) is \$100,000 or less, find your New York State tax on the amount on line 35 using the New York State Tax Table on tan pages 41 through 48 of these instructions. Be sure you use the correct column. After you have found the correct tax, enter that amount on line 36.
- -If Form IT-203, line 31 is more than \$100,000, but not more than \$150,000, you must compute your tax using Tax computation worksheet 1 below.
- -If Form IT-203, line 31 is more than \$150,000, you must compute your tax using Tax computation worksheet 2 below.

#### Tax computation worksheet 1\_

<ol> <li>Enter your New York adjusted gross income from Form IT-203,</li> </ol>	
line 31 2. Enter your taxable income from	1
Form IT-203, line 35 3. Multiply line 2 by 6.85% (.0685)	
<ol> <li>Enter your New York State tax on the line 2 amount above from</li> </ol>	
the New York State Tax Table on	
tan pages 41 through 48 5. Subtract line 4 from line 3	4 5
6. Enter the excess of line 1 over	6
\$100,000 (cannot exceed \$50,000) 7. Divide line 6 by \$50,000 and	U
carry the result to four decimal places (cannot exceed 1.0000)	7
8. Multiply line 5 by line 7	8.
9. Add lines 4 and 8. Enter here and on	
Form IT-203, line 36.	9

#### Tax computation worksheet 2 -

1.	Enter your taxable income from Form IT-203, line 35	1
2.	Multiply line 1 by 6.85% (.0685). Enter here and on Form IT-203, line 36	2

#### Line 37

#### New York State household credit

Enter your New York State household credit. You qualify to claim this credit if you marked the *No* box for item C on the front page of your Form IT-203 and if you marked:

- ☐ filing status ⑦ **only (Single)** and the amount on Form IT-203, line 18, *Federal amount* column, is **not** over \$28,000; or
- ☐ filing status ②, ③, ④, or ⑤ and the amount on Form IT-203, line 18, *Federal amount* column, is **not** over \$32,000.

Filing status ① only (Single) — Use *household credit table I* below to find the amount of your New York State household credit.

Filing status @, @ and @ — Use *household credit table II* below to find the amount of your New York State household credit. Married 1040EZ filers use column 2.

Filing status ③ only (Married filing separate return) - Use *household credit table III* below to find the amount of your New York State household credit.

lf Form IT-20 Federal amo	3, line 18 <i>unt</i> column is:	hous	sehold of	rk State credit ta D only (\$	ble I				
Over		but	not ov	er o *	enter	on Fo	rm IT-2	03, lin	e 37:
	0								
	0								
	0								
	0								
	0 0								
	00 s may be any am				,	"0" on F	Form IT-	203, li	
lf Form IT-20	03, line 18	hous Filin	ehold o g status	rk State redit tal s ②, ④ a ber of e	ble II nd ⑤	ons fror	n your 1	federa	l return
Federal amo	ount column is:	line 6		ied 1040			1	1	over
Over	but not	1	2	3	4	5	6	7	7**
	over	Enter		m IT-20			1 2		

Over	but not	1	2	3	4	5	6	7	7**
	over	Enter	on For	m IT-20	3, line 3	37:	•		
	\$ 5,000 *	\$90	105	120	135	150	165	180	15
\$ 5,000	6,000	75	90	105	120	135	150	165	15
6,000	7,000	65	80	95	110	125	140	155	15
7,000	20,000	60	75	90	105	120	135	150	15
20,000	22,000	60	70	80	90	100	110	120	10
22,000	25,000	50	60	70	80	90	100	110	10
25,000	28,000	40	45	50	55	60	65	70	5
28,000	32,000	20	25	30	35	40	45	50	5
32,000		No cre	edit is a	lowed;	enter "0	" on For	m IT-20	)3, line	37.

..... No credit is allowed; enter "0" on Form 11-203, line 37.

\* This may be any amount up to \$5,000, including "0" or a negative amount.

\*\* For each exemption over 7, add amount in this column to column 7 amount.

		h		York Sta					
	Filing state			redit tab		ate retu	rn)		
If Form IT-203, line 18,*** Federal amount column total from both returns is:And the number of exemptions from your federal returns, line 6d, is:									
Over	but not	1 Enter		3			6	7	over 7**
	over			m IT-20					
	+ - /	\$ 45	52.50		67.50		82.50		7.50
\$ 5,000	6,000	37.50	-	52.50		67.50	-	82.50	
6,000	,	32.50		47.50		62.50	-	77.50	
7,000	'	30	37.50	-	52.50		67.50	-	7.50
20,000	'	30	35	40	45	50	55	60	5
22,000		25	30		40	45	50	55	5
25,000		-	22.50	-	27.50		32.50		2.50
28,000	32,000	10	12.50		17.50		22.50		2.50
32,000 No credit is allowed; enter "0" on Form IT-203, line 37.									
<ul> <li>* This may be any amount up to \$5,000, including "0" or a negative amount.</li> <li>** For each exemption over 7, add amount in this column to column 7 amount.</li> </ul>									
*** If spouse is									
li spouse is		1-201, us				1-201, 11			

#### Line 39

#### New York State child and dependent care credit

To claim this credit, complete Form IT-216, *Claim for Child and Dependent Care Credit.* 

Enter on line 39 the amount of child and dependent care credit from Form IT-216, line 14.

Attach your completed Form IT-216 to your Form IT-203. For more information, see Form IT-216 and its instructions, Form IT-216-I (included in this booklet).

#### Line 41

#### Earned income credit

You can claim this credit only if you were allowed an earned income credit on your federal income tax return.

To claim this credit, complete Form IT-215, *Claim for Earned Income Credit*. Enter the amount of credit from Form IT-215, line 17 (or line 18 if married filing a separate return) on line 41 of Form IT-203.

Attach your completed Form IT-215 to your return. For more information, see Form IT-215 and its instructions, Form IT-215-I (included in this booklet).

If you are having the IRS compute your federal earned income credit, on Form IT-215 complete lines 1 through 10 (and lines 22, 24, and 25 if you are a part-year resident) **and write** *EIC* on line 41 of Form IT-203 in the amount column. Be sure to fill in lines 43, 45, 47, 49 through 51, line 53, lines 55 through 60, and line 62 of your return. Do **not** complete lines 61 through 68. The Tax Department will figure your New York State earned income credit for you.

If you are due a refund, we will send you the refund along with a statement that shows how the refund was computed. If you owe tax, you will receive a bill that must be paid within 10 days or by April 16, 2001 (April 17, 2001, if you file your return at the IRS service center in Andover, Mass.), whichever is later.

#### Line 43

#### Income percentage

To figure your income percentage, divide the amount from line 30 in the *New York State amount* column by the amount from line 30 in the *Federal amount* column. (These amounts must be entered in the boxes to the left of line 43.) **Carry your result to four decimal places.** For example, if the amounts used were \$12,000 divided by \$36,000, the result would be .3333. Enter this decimal on line 43; **do not convert to a percentage**.

If the amount on line 30 in either the *Federal amount* column or *New York State amount* column is zero or less, enter "0" on line 43.

If the amount on line 30 in the *New York State amount* column is more than the amount on line 30 in the *Federal amount* column, **the income percentage will be more than 100%**. For example, if the amounts used were \$25,000 divided by \$15,000, the result would be 1.6667.

If you used Form IT-230, Part II, you must complete the *Nonresident and part-year resident income percentage schedule* on page 3 of Form IT-230-I, *Instructions for Form IT-230*, to figure the income percentage to enter on line 43.

#### Line 45

## New York State nonrefundable and carryover credits

Enter the total amount of New York State nonrefundable and carryover credits from Form IT-203-B, line 43. Nonrefundable and carryover credits include solar electric generating equipment credit, various investment credits, EZ and ZEA wage tax credits, EZ and QETC employment tax credits, EZ and QETC capital tax credits, employment of persons with disabilities credit, alternative fuel credit, and credit carry-overs for special additional mortgage recording tax and solar and wind energy. For more information, see the *Instructions for Form IT-203-B, Part III, Other tax credits*, beginning on page 37.

#### **Line 47**

#### Net other New York State taxes

Enter the amount of net other New York State taxes from Form IT-203-B, line 23. Other taxes include New York State tax on capital gain portion of lump-sum distribution, add-backs of various investment credits, add-back of resident credit for taxes paid to a province of Canada, add-back of farmers' school tax credit on converted property, add-back of alternative fuels credit, add-back of QETC capital tax credit, separate tax on lump-sum distributions (less any resident credit), and minimum income tax. For more information, see the *Instructions for Form IT-203-B, Part I*, on page 36.

Lines 49 through 52 apply only to New York City and Yonkers taxes. If you are not subject to New York City or Yonkers, taxes do not fill in these lines.

#### Line 49

#### Other city of New York taxes

Enter on this line the total amount of other New York City taxes from Form IT-203-B, line 26. These are part-year city of New York resident tax, and city of New York minimum income tax. For more information, see the *Instructions for Form IT-203-B, Part II*, on page 37.

If you are self-employed and carry on a trade, business or profession in New York City, you may also be required to file Form NYC-202, *City of New York Unincorporated Business Tax Return.* For more information, see the *Instructions for Form NYC-202.* You can get this form and its instructions by calling the NYC Department of Finance. See *How to get New York City forms* on page 8. Since New York State does not administer the New York City unincorporated business tax, **do not** file your Form NYC-202 with your Form IT-203.

#### Line 50

#### City of Yonkers nonresident earnings tax

Complete line 50 only if you are subject to the Yonkers nonresident earnings tax.

If you were not a Yonkers resident but earned wages or conducted a trade or business there (either as an individual or a member of a partnership), you are subject to the Yonkers nonresident earnings tax. Fill in Form Y-203, *City of Yonkers Nonresident Earnings Tax Return*, and enter the tax on line 50. Attach Form Y-203 to the back of Form IT-203. For more information, see Form Y-203-1, *Instructions for Form Y-203*.

#### Line 51

## Part-year city of Yonkers resident income tax surcharge

Enter your part-year Yonkers resident income tax surcharge. If you were a Yonkers resident for only part of 2000, fill in Form IT-360.1 and attach it to your return. If you were subject to the Yonkers nonresident earnings tax for the remainder of the year, see the instructions for Form Y-203. For more information, see Form IT-360.1-1, *Instructions for Form IT-360.1*.

#### Line 53

#### Voluntary gifts/contributions

You may elect to make a voluntary gift or contribution to any of the funds shown below. Enter your gift/contribution in the amount boxes to the right of the fund you wish to contribute to. Enter on line 53 the total amount of gifts/contributions made to one or more of the funds.

See the inside back cover for more information about these funds.

#### Your gift will reduce your refund or increase your tax payment. You cannot change the amount(s) you give after you file your return.

United States Olympic Committee/Lake Placid Olympic Training Center Fund – If you want to contribute to the United States Olympic Committee/Lake Placid Olympic Training Center Fund, enter \$2 (\$4 if your spouse also wants to contribute and you are filing jointly) in the designated box.

**Return a Gift to Wildlife** – If you want to return a gift to wildlife, enter the amount of your gift in the designated boxes. The amount you give **must be in whole dollars:** \$5, \$10, \$20 or any other dollar amount.

#### Missing and Exploited Children

Clearinghouse (MECC) Fund – If you want to contribute to the MECC Fund, enter any whole dollar amount you would like to contribute in the designated boxes.

Breast Cancer Research and Education Fund – If you want to contribute to the Breast Cancer Research and Education Fund, enter any whole dollar amount that you would like to contribute in the designated boxes.

Alzheimer's Disease Assistance Fund (Alzheimer's Fund) — If you want to contribute to the Alzheimer's Fund, enter any whole dollar amount that you would like to contribute in the designated boxes.

#### Payments and refundable credits

#### Line 55

#### Part-year city of New York school tax credit

If you qualify, enter on line 55 your part-year city of New York school tax credit, and answer question 1, and if applicable question 2, at item E on the front of your Form IT-203.

To claim this credit you must be a city of New York resident for at least part of the taxable year, and marked the *No* box for item C on the front page of your Form IT-203.

Regardless of your filing status for New York State, if you (or your spouse, if married) were a part-year city of New York resident, the allowable portion of the city of New York school tax credit must be prorated. Use the proration chart below to figure your part-year city of New York school tax credit.

If you are claiming filing status 1, 3, 4, or 5 and were at least age 65 by January 1, 2001, or if you are claiming filing status 2 (married filing joint) on your Form IT-203, and either you or your spouse were at least age 65 by January 1, 2001, use the column in the tax credit proration chart below for *65 and over* to determine your part-year city of New York school tax credit to enter on Form IT-203, line 55.

If your spouse died in 2000 and was 65 or older at the date of death, your spouse is deemed to be 65 for purposes of computing the city of New York school tax credit.

Special rule for filing status 2: If both spouses were New York City part-year residents, find your part-year credit in the table below using filing status 2. If both spouses do not have the same period of city residence, figure the credit using the spouse with the longest New York City resident period. If you are both part-year residents, but only one spouse is 65 years of age, you are both deemed to be 65 years of age for purposes of determining your allowable credit. Example 1: You were a 5-month New York City resident and your spouse was an 8-month New York City resident; you marked filing status 2 (Married filing joint return) on your Form IT-203, and you are over 65 years of age and your spouse is under 65. You would determine your city of New York school tax credit from the table below using filing status 2, a resident period of 8 months, and an age of 65 or over. Your allowable credit would be \$83.33.

If one spouse was a New York City part-year resident and the other spouse was a nonresident of the city for the entire year, you must determine your allowable credit from the table below using filing status 3. The nonresident spouse is not entitled to the credit. In addition, the part-year resident spouse must use his or her own age in determining the allowable credit. Example 2: You were a 5-month New York City resident and your spouse was a full-year nonresident of the city of New York; you marked filing status 2 (Married filing joint return) on your Form IT-203, and you are under age 65 and your spouse is over 65 years of age. You would determine your credit from the table below using filing status 3, a resident period of 5 months, and an age of under 65. Your allowable credit would be \$18.75.

#### Part-year city of New York school tax credit proration chart

	tax credit proration chart						
No.	Under 65 (as of 1/1/2001)		65 an	d over			
of mo.	Filing status 1, 3, and 4 only	Filing status 2 and 5 only	Filing status 1, 3, and 4	Filing status 2 and 5 only			
1	3.75	7.08	5.21	10.42			
2	7.50	14.17	10.42	20.83			
3	11.25	21.25	15.63	31.25			
4	15.00	28.33	20.83	41.67			
5	18.75	35.42	26.04	52.08			
6	22.50	42.50	31.25	62.50			
7	26.25	49.58	36.46	72.92			
8	30.00	56.67	41.67	83.33			
9	33.75	63.75	46.88	93.75			
10	37.50	70.83	52.08	104.17			
11	41.25	77.92	57.29	114.58			
12	45.00	85.00	62.50	125.00			

#### Line 56

#### Other refundable credits

Enter the total amount of other refundable credits from Form IT-203-B, Part III, line 59. For more information, see the *Instructions for Form IT-203-B*, Part III, *Other tax credits*, on page 37.

#### **Line 57**

#### Total New York State tax withheld

Enter your total **New York State** tax withheld as shown on your wage and tax statement(s), New York State Form IT-2102 or federal Form W-2.

If you marked filing status Q, enter the total New York State tax withheld for you and your spouse.

The amount on line 57 should be the same as the total **New York State** tax withheld shown on your wage and tax statement(s).

Staple your wage and tax statement(s), New York State Form IT-2102 (Copy 1) or federal Form W-2 (Copy 2), to the **front** bottom of your return as shown in Step 7, *Return assembly*, on page 32 of these instructions.

If New York State tax was withheld from annuities, pensions, retirement pay or IRA payments, staple Copy 1 of Form IT-2102-P or Copy 2 of federal Form 1099-R to the front bottom of your return.

If New York State tax was withheld from New York State lottery distributions, staple Copy 2 of federal Form W-2G to the front bottom of your return.

If you did not have New York City tax withheld, skip line 58.

#### **Line 58**

#### Total city of New York tax withheld

Enter your total **New York City** tax withheld as shown on your wage and tax statement(s).

If you marked filing status <sup>(2)</sup>, enter the total New York City tax withheld for you and your spouse.

Even if you or your spouse, or both of you, filed Form NYC-203-R to obtain an early refund of the New York City nonresident earnings tax withheld for 2000, include the New York City nonresident earnings tax withheld in the total city of New York tax withheld on line 58.

Staple your wage and tax statement(s), Form IT-2102 (Copy 1) or federal Form W-2 (Copy 2), to the **front** bottom of your return as shown in Step 7, *Return assembly*, on page 32 of these instructions. The amount on line 58 should be the same as the total **city of New York** tax withheld shown on your wage and tax statement(s).

If New York City tax was withheld from annuities, pensions, retirement pay or IRA payments, staple Copy 1 of Form IT-2102-P or Copy 2 of federal Form 1099-R to the front bottom of your return.

If New York City tax was withheld from New York State lottery distributions, staple Copy 2 of federal Form W-2G to the front bottom of your return. If you did not have Yonkers tax withheld, skip line 59.

#### Line 59

#### Total city of Yonkers tax withheld

Enter your total **Yonkers** tax withheld as shown on your wage and tax statement(s).

If you marked filing status @, enter the total Yonkers tax withheld for you and your spouse.

Staple your wage and tax statement(s), Form IT-2102 (Copy 1) or federal Form W-2 (Copy 2), to the **front** bottom of your return as shown in Step 7, *Return assembly*, on page 32 of these instructions. The amount on line 59 should be the same as the total **city of Yonkers** tax withheld shown on your wage and tax statement(s).

If Yonkers tax was withheld from annuities, pensions, retirement pay or IRA payments, staple Copy 1 of Form IT-2102-P or Copy 2 of federal Form 1099-R to the front bottom of your return.

If Yonkers tax was withheld from New York State lottery distributions, staple Copy 2 of federal Form W-2G to the front bottom of your return.

#### Line 60

## Total of estimated tax payments, and amount paid with extension Form IT-370

Enter on this line the total of your estimated tax payments for New York State, New York City and Yonkers. Also enter the amount you paid with Form IT-370, *Application for Automatic Extension of Time to File for Individuals.* 

#### Estimated tax paid

Include on line 60 the total of your 2000 estimated tax payments (include your last installment, even if paid in 2001) and any overpayment from your 1999 return that you asked us to apply to your 2000 estimated tax. If this amount was adjusted by the Tax Department after you filed your 1999 return, enter the adjusted amount.

If you marked filing status 2 but made separate 2000 estimated tax payments (Form IT-2105), enter your combined total estimated tax paid. If you have separate estimated tax accounts, you will receive separate account statements. If the amount does not agree with the account statement(s) included in your estimated tax packet(s), complete Form IT-2105.1 for each account in error and fax or mail the Form(s) IT-2105.1 immediately. Fax: (518) 457-2249 or mail: NYS Tax Department, Estimated Tax Unit, Building 8 Room 531, W A Harriman Campus. Albany NY 12227. Do not use a pre-addressed label for this form.

#### Instructions for Form IT-203 29

If you are the beneficiary of a trust and are claiming your share of any payment of estimated taxes allocated to you by the trust, include your amount on line 60 and attach a copy of the notification issued by the trust to the front of your return. This notification must include the name and identifying number of the trust and the amount allocated to you. **Do not** include any amounts you paid for the **New York City** unincorporated business tax. File the New York City unincorporated business tax return directly with the New York City Department of Finance.

#### □ Amount paid with Form IT-370

If you filed Form IT-370 to get an extension of time to file Forms IT-203 and Y-203, include on line 60 the amount you paid with Form IT-370.

If you checked filing status <sup>(2)</sup> but filed **separate** Forms IT-370, enter the total amount paid by you and your spouse with your separate Forms IT-370.

#### Line 62

## Refund of New York City nonresident earnings tax

Enter the amount previously refunded based on the filing of Form NYC-203-R. If you had New York City nonresident earnings tax withheld from your pay and have previously filed Form NYC-203-R to receive an early refund of the amounts withheld, enter the amount received as a refund on line 62. Do not file a copy of your Form NYC-203-R with your Form IT-203.

#### Refund or amount you owe

#### Line 64

#### Amount overpaid

If line 63 is more than line 54, subtract line 54 from line 63. Enter the result on line 64 unless you owe an underpayment of tax (estimated tax) penalty.

If you owe a penalty for underpayment of tax (see line 68 instructions on page 31) subtract the penalty amount from the overpayment and enter the net overpayment on line 64. If your underpayment of tax penalty is greater than your overpayment (line 64), enter the difference on line 67 and leave line 64 blank.

Your net overpayment can be (1) refunded to you, by check, (2) directly deposited into your bank account (see line 65 on page 30), or (3) applied to your 2001 estimated tax. Your overpayment can also be (4) apportioned between (1) and (3) or (2) and (3). Any overpayment credited toward your 2001 estimated tax cannot be refunded after April 16, 2001.

#### Refund mailer -

If you prefer not to have your refund deposited directly into your bank account, it will be mailed to you as in the past. However, it will arrive in a mailer (as shown at right). The mailer is designed to provide greater security for refund checks and to help facilitate refund processing.

	54651348	SEE REVERSE SIDE FOR OPENING INSTRUCTIONS	
our	New York State Department of Taxation and Finance		PRESORTED
nto	Income Tax W A Harriman Campus		FIRST CLASS MAIL
be	Albany NY 12227-0125		ALBANY, NY PERMIT NO. 64
st.			L]
а			
he		VOIDVOIDVOIDVOIDVOIDVOIDVOIDVOIDVOIDVOID	
de		123-MAIN ST ANYTOWN USA 12345-1234	
nd			
ate			

#### Line 65

#### Refund

Enter the amount of overpayment from line 64 that you want refunded to you. You must file a return to get a refund. The Tax Department will not refund an amount of one dollar or less unless you attach to your return a signed statement asking for it.

**Collection of debts from your refund** — We will keep all or part of your refund if you owe past-due support or a past-due legally enforceable debt to the IRS or to a New York State agency. This includes any state department, board, bureau, division, commission, committee, public authority, public benefit corporation, council, office, or other entity performing a governmental or proprietary function for the state or a social services district. Any amount over your debt will be refunded.

Disclaiming of spouse's debt - If you checked filing status 2 and you do not want to apply your part of the refund to your spouse's debt because you are not liable for it, complete Form IT-280, Nonobligated Spouse Allocation, and attach it (not a photocopy) to the back of your original return. We need the information on it to process your refund as quickly as possible. Once you have filed your return, you cannot file an amended return to disclaim your spouse's defaulted student loan or past-due support liability or past-due legally enforceable debt owed to a state agency. (However, you will be notified if your refund is applied against your spouse's defaulted student loan or past-due support or past-due legally enforceable debt owed to a state agency and you did not attach Form IT-280 to your return. You will then have ten days from the date of notification to file Form IT-280. However, this will result in a delay in your refund and extra work for you.) For more information, see Form IT-280.

If you have any questions about whether you owe a past-due legally enforceable debt to the IRS or a state agency, contact the IRS or that particular state agency.

For New York State, New York City or Yonkers tax liabilities **only**, call 1 800 835-3554 (outside the U.S. and outside Canada, call (518) 485-6800) or write to NYS Tax Department, Tax Compliance Division, W A Harriman Campus, Albany NY 12227.



Complete lines 65a through 65c if you want us to deposit your refund directly into your bank account.

Line 65a - Enter the routing number shown on the checks issued by your bank (see sample check below). The routing number **must** be nine digits. If the first two digits are not 01 through 12, or 21 through 32, the direct deposit will be rejected and a check sent instead. On the sample check below, the routing number is 090090099.

Your check may state that it is payable through a bank different from the one where you have your account. If so, do not use the routing number on that check. Instead, contact your bank for the correct routing number to enter on this line.

Line 65b - Check the box for the type of account, checking or savings.

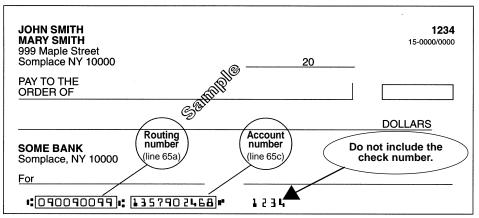
Line 65c - Enter the account number where you want your refund deposited. If you selected *Checking* on line 65b, enter the account number shown on your checks. (On the sample check below, the account number is *1357902468*. Be sure not to include the check number.)

If you chose *Savings* on line 65b, you can get your savings account number from a preprinted savings account deposit slip, your passbook or other bank records, or from your financial institution.

The account number can be up to 17 characters (both numbers and letters). Include hyphens but omit spaces and special symbols. Enter the number from left to right and leave any unused boxes blank.

The Tax Department will not notify you that your **refund** has been deposited. However, if the amount we deposit is different from the amount of refund you claimed on your return, we will send you a written explanation of the adjustment within two weeks from the date the refund was deposited.

We will make every effort to comply with your request for direct deposit. However, we cannot be responsible when a bank refuses a direct deposit. Some financial institutions, for example, do not allow a joint refund to be deposited into an individual account. If your bank refuses the direct deposit or the deposit



Note: The routing and account numbers may appear in different places on your check.

cannot be made for any other reason, we will send a check to the mailing address shown on your return.

If you encounter any problem with the direct deposit of your refund to your account, call toll free 1 800 321-3213. The processing time for an income tax return is approximately six to eight weeks.

#### Line 66

#### New York State, city of New York and city of Yonkers estimated tax for 2001

Enter the amount of overpayment from line 64 that you want credited to your New York State, New York City and Yonkers estimated tax for 2001. Do not include any amount that you claimed as a refund on line 65. Subtract line 65 from line 64 to determine how much you can apply to 2001. This election to apply all or part of the amount overpaid to your 2001 estimated tax generally cannot be changed after April 16, 2001 (April 17, 2001, if you file your federal return at the IRS Service Center in Andover, Mass.).

#### Line 67

Amount you owe

**If line 63 is less than line 54**, subtract line 63 from line 54.

If you owe more than one dollar, include full payment with your return. (You do not have to pay one dollar or less.) Make your check or money order payable to **New York State Income Tax** and write your social security number and **2000 Income Tax** on it. **Do not send cash**.

If you also have to pay an estimated tax penalty (for underpayment of tax - line 68), that amount must be included with any tax you owe on line 67. Send one check or money order for the total amount (estimated tax penalty plus any tax due).

**Staple** your payment to the front of your return.

If you include penalties or interest with your check or money order, identify and enter these amounts in the right margin of the back page of Form IT-203 (but not underpayment of estimated tax penalty; see line 68 on page 31).

#### Installment payments

If you cannot pay the full amount you owe as shown on line 67 of your 2000 income tax return, you can ask to make monthly installment payments. However, you will be charged interest and may be charged a late payment penalty on any tax not paid by April 16, 2001 (April 17, 2001, if you file your federal return at the IRS Service Center in Andover Mass.), even if your request to pay in installments is granted. To limit the interest and penalty charges, file your return on time and pay as much of the tax as possible with your return.

Before you request an installment payment agreement, you should consider other alternatives such as a commercial or private loan.

To be considered for an installment agreement, you must complete New York State Form DTF-383, *Income Tax Installment Payment Agreement Request.* To get Form DTF-383, use the *Income Tax Forms Order Blank* (Form IT-86) that came with your

income tax packet. If you do not have an order blank, see *Need help?* on the back cover for a listing of our phone numbers and Web site address.

You must attach your completed Form DTF-383 to the front of the 2000 income tax return you file. Your request for an income tax installment payment agreement will be considered based upon the information you provide. We will notify you if your request is approved or denied.

#### Line 68

## Penalty for underpayment of tax (estimated tax penalty)

Generally, you are not subject to a penalty if your 2000 prepayments equal at least 100% of your 1999 tax (110% of that amount if you are not a farmer or fisherman and the New York adjusted gross income (*Federal amount* column), on that return is more than \$150,000 or, if married filing separately, more than \$75,000) based upon a return covering 12 months. However, if line 67 is at least \$300 and, in addition, represents more than 10% of the tax shown on your return or you underpaid your estimated tax liability for any payment period, you may owe a penalty. For more information, get Form IT-2105.9, *Underpayment of Estimated Tax by Individuals* 

and Fiduciaries, to see if you owe a penalty and to figure the amount.

If you owe an estimated tax penalty, and you computed an overpayment, see the line 64 instructions. If you computed an amount due, see the line 67 instructions. Be sure to attach Form IT-2105.9 to your return.

Do not include any other penalty or interest amounts on line 68. If you include penalties or interest with your check or money order, identify and enter these amounts in the right margin on the back page of Form IT-203.

#### Item F

#### Part-year residents

If you were a New York State resident for part of the year, enter the date you moved in the appropriate box, review the explanation for items (1), (2), and (3) below, and check the box that describes your situation on the last day of the tax year:

- If you moved into New York State, check box 1. The Tax Department will mail you a resident tax packet (IT-201-P) next year.
- (2) If you moved out of New York State and you continue to receive income from New York State sources, check box 2. The Tax Department will mail you a nonresident and part-year resident tax packet (IT-203-P) next year.
- (3) If you moved out of New York State and no longer receive income from New York State sources, check box 3. The Tax Department will not mail you a tax packet next year.

#### Item G

#### Nonresidents - Did you maintain living quarters in New York State?

If you or your spouse had living quarters available for your use in New York State during any part of 2000, check the *Yes* box and complete Schedule B on Form IT-203-ATT. These living quarters would include a house, apartment, co-op or any other living quarters maintained or paid for by you or your spouse, or any New York State living quarters **maintained for your primary use** by another person, family member or employer.

For an example of living quarters maintained for your primary use, see the instructions for Form IT-203-ATT, Schedule B, on page 34.

If you are in the military and did not maintain a permanent place of abode within the state, attach a statement to that effect to your return (see Publication 361, *New York State Income Tax Information for Military Personnel and Veterans*).



## Think *e-file* ... It's easy, fast, and safe.

*E-file* provides the fastest and most accurate processing of your return, an electronic acknowledgment that your return has been received, and the quickest way to get your refund, especially when you use the direct deposit option. New this year, you can e-file now and pay electronically later by direct debit from your bank account or by credit card. You can e-file through a paid preparer, from your home computer using New York State approved tax preparation software, or through the Internet (*e-file* may be offered as a free Internet service to certain filers). See page 9 and log on to www.tax.state.ny.us/elf for more information.

#### Now continue with Step 4.

#### Step 4

Check the figures on your return and any attachments.



## Complete the top of the front page of your return.

**Peel-off label** – Remove the peel-off label from under the flap inside the front cover of your packet (or from your postcard if you received one instead of a packet) and place it in the name and address box at the top of Form IT-203.

Check the label to make sure the information on it is complete and correct. The label includes 2 bar codes which represent the numeric information on the label. This label allows us to take advantage of the latest technology available to process your return.

School district code	County
Your name	
Spouse's name	
Number and street	
City Sta	ate ZIP code

Also on the label is a single letter that indicates the form you filed last year.

#### Instructions for Form IT-203 31

- □ If your name, your spouse's name, or your address is wrong, cross it out and make corrections directly on the label. Space for each name on the label is limited to 36 characters. Do not correct the label if it is correct except for some missing final characters.
- □ If any other information is incorrect or missing - or if you do not have a peel-off label - enter the correct information in the designated white spaces and boxes at the top of Form IT-203. Do not enter information for these items if they are correct on the label.

Please keep your name and address entries within the spaces provided. For example, your first name and middle initial should not go past the vertical line separating them from your last name, and your last name should start to the right of the vertical line. Similarly, your mailing address, ZIP code, etc., should be kept within the boxes provided.

- □ New for 2000: You must enter your social security number(s) in the boxes to the right of the peel-off label. Be sure your social security numbers are in the same order as your names. Do not enter information in the white spaces of the address, the county of residence, the school district name, or school district code number boxes if all the information on the peel-off label is correct.
- □ If you were a part-year resident, print or type in the white space at the top of Form IT-203 the county of the last residence you occupied in New York State.

If you were a **nonresident** of New York State for the **entire** year, enter the abbreviation *NR* in the county space.

#### School district name and code number

If you were a part-year resident, enter the name and code number of your public school district for the period you were a New York resident. This is the district where you were a resident on December 31, 2000, or the district where you were a resident of New York before you moved out of the state. School districts and code numbers are listed on pages 55 through 58 of these instructions. If you do not know the name of the school district, contact the nearest public school to your New York State home.

You must enter your school district name and code number even if you were absent from the school district temporarily, if the school your children attended was not in your school district, or if you had no children attending school. School aid may be affected if the school district or code number is not correct.

If you were a **nonresident** of New York State for the **entire** year, enter the abbreviation *NR* in the school district name box.

#### Permanent home address

You must provide your permanent home address if you use your post office box number on your return.

**Part-year residents** – Enter your permanent home address for the portion of the year that you were a resident of New York State, if it is **not** the same as your mailing address. If you moved into the state, enter your permanent home address as of December 31, 2000.

If you moved out of the state prior to December 31, 2000, enter as your permanent home address the address of the New York State residence you occupied last in 2000.

We ask for your permanent home address to verify your school district name and code number, which are used in figuring state aid to local school districts.

Your permanent home address is the address of the dwelling place in New York State that you occupied last in the taxable year, whether you or your spouse own or rent it. A summer or vacation home is not your permanent home.

Your permanent home address is not always the same as the mailing address that is entered on your income tax return. For example, you may use a post office box number for your mailing address; this is not your permanent home address.

- If you use a paid preparer and you use the preparer's address as your mailing address, enter the address of your permanent home in the space provided.
- If you are a permanent resident of a nursing home, enter the nursing home address as your permanent home address.
- If you are married and maintain separate New York State residences and are filing separate New York State returns, enter as your permanent home address the address of your own residence.

**Nonresidents** – enter the address of your residence outside New York State that you consider to be your domicile and your permanent place of abode if it is different from your mailing address. For definitions of *domicile* and *permanent place of abode*, see *resident*, *nonresident* and *part-year resident defined* on page 6 of these instructions. If you moved into New York State after December 31, 2000, enter the address of the residence that you maintained during 2000 outside New York State that you considered to be your domicile and your permanent place of abode.

**Members of the armed forces** – If your permanent home was in New York State when you entered the military, enter your New York permanent home address regardless of where you were stationed during 2000.

#### Death of taxpayer

If a taxpayer is deceased, enter the decedent's first name and date of death.

If you do not have a peel-off label — enter all of the following information in the white spaces and boxes at the top of the front page of your return, as explained above.

- name and address (both names if filing a joint return);
- permanent home address (if different from mailing address);
- □ the decedent's first name and date of death (if taxpayer is deceased);
- $\Box$  social security number(s);
- New York State county of residence (on December 31, 2000 or the date you last occupied your New York residence, if you are a part-year resident);
- □ school district name and code number (if you are a part-year resident).

#### Make sure you receive your refund

Every year about 40,000 refund checks are returned to the Tax Department, largely because of mailing address problems. Many of these checks eventually reach their owners after this delay, but many others never do, despite our best efforts.

You can receive your refund check without delay. Please remember these important points:

- We mail the refund to the address shown on the return.
- Don't assume that we already have your correct address. Check it.
- Use the label supplied with the return whenever possible. Make any corrections directly on the label; see the form's instructions for details.
- Make sure the address is complete include c/o if necessary, and P.O. Box and apartment numbers, if any.
- If you're moving, notify the U.S. Postal Service of the new address.
- If you use a computer, make sure your software is printing your address properly.
- Make sure everything is legible.
- If someone else is preparing your return, make sure they have your correct address.

## Step 6

## Sign and date your return at the bottom on the back page

Enter your daytime telephone number including the area code. This voluntary entry will enable the Tax Department to correct minor errors or omissions quickly by calling you rather than writing or sending back your return. You are not required to give your telephone number.

You must sign and date your original return. If you are married filing a joint return and you are not required to attach Form IT-203-C to your return, you must both sign Form IT-203. If you are married filing a joint return and you are required to attach Form IT-203-C to your return, only the spouse with New York source income (shown in the *New York State amount* column) must sign Form IT-203. Your return cannot be processed if you do not properly sign it and attach a signed Form IT-203-C, if required.

If the return is for someone who died and there is no surviving spouse to sign it, the name and address of the person signing it must be printed or typed below the signature.

You should keep a copy of your return and any attachments in a safe place in case you need to refer to them at a later date. If someone prepares your return for you, be sure to get a copy for your records.

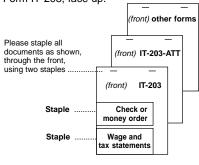
If you pay someone to prepare your return, the paid preparer must also sign it and fill in the other blanks in the paid preparer's area of your return. A person who prepares your return and does not charge you should not fill in the paid preparer's area. Note to paid preparers - When signing a taxpayer's New York State income tax return, you must enter the same identification number that you used on the taxpayer's federal return, either your social security number or your federal preparer tax identification number (PTIN). If you did not prepare a federal income tax return for the taxpayer, you must use your PTIN if you have one; otherwise, use your social security number.

## Step 7

#### Return assembly

Illustrated below is the correct way to assemble your return and the various attachments for the most efficient handling. You can help ensure that your return (and your refund, if you are entitled to one) is processed as quickly as possible by taking a few moments to assemble your forms as shown.

- Staple wage and tax statements to the bottom front of your return.
- Staple payments, if any, to the front of your return, above the wage and tax statements.
- If you are filing Form IT-280, Nonobligated Spouse Allocation, please staple it, along with any related correspondence, to the back of your return.
- Staple any other forms behind your Form IT-203, face up.



## Step 8

Checklist Before you mail your return, a quick check will help you avoid common errors that may delay your return. Did you:

- attach your peel-off label? If you do not have a label, did you enter your name(s), address and other information required in Step 5 (if you are a part-year resident), in the white spaces at the top of your return?
- enter your social security number(s) in the boxes to the right of the name entries (whether you use a peel-off label or not)?
- enter your permanent home address, if required? See Permanent home address beginning on page 31.
- mark an "X" in your filing status box at item A?
- mark an "X" in the Yes or No box at items B, C, and G?
- □ mark an "X" in the box at item D if you do not need forms mailed to you next year?
- mark an "X" in the Yes or No box(es) at Item E if you entered an amount on line 55?

- □ mark an "X" in the *Standard* or *Itemized* deduction box next to line 32?
- enter your dependent exemption amount on line 34?
- □ use the correct column of the tax table?
- □ claim any credit(s) that you may qualify for and attach a copy of the specific credit form?
- mark an "X" in box 1, 2, or 3 at item F because you moved into or out of New York State in 2000, and enter the date you moved?
- □ sign your return? (unless filing Form IT-203-C, both husband and wife must sign a joint return)
- make your check or money order payable to New York State Income Tax for the full amount you owe?
- write your social security number and 2000 Income Tax on your check or money order?
- □ staple your wage and tax statement(s), Form IT-2102 (Copy 1) or federal Form W-2 (Copy 2), to the front bottom of your return according to Step 7?
- □ attach Form IT-203-ATT? (if you:
  - are allocating wage or salary income on Schedule A, Allocation of wage and salary income to New York State;

- (2) marked the Yes box at item G of Form IT-203 and must complete Schedule B, Living quarters maintained in New York State by a nonresident; or
- (3) are claiming the New York itemized deduction)
- □ attach Form IT-203-B? (if you:
  - (1) are subject to other New York State or New York City taxes; or
  - (2) are claiming other tax credits)

#### Step 9

## Use the preaddressed mailing envelope

To speed your refund, use the preaddressed envelope that came with your tax packet.\* If you are claiming a refund, mark an "X" in the box on the front of the envelope. If you do not have a preaddressed envelope, address your envelope —

#### For refund returns:

STATE PROCESSING CENTER — REFUND '00 PO BOX 61000 ALBANY NY 12261-0001

For all other returns: STATE PROCESSING CENTER PO BOX 61000 ALBANY NY 12261-0001

#### \* Private delivery services

If you choose, you may use a private delivery service, instead of the U.S. Postal Service, to file your return. However, if, at a later date, you need to establish the date you filed your return, you cannot use the date recorded by a private delivery service **unless** you used a delivery service that has been designated by the U.S. Secretary of the Treasury or the Commissioner of Taxation and Finance. If you have used a designated private delivery service and need to establish the date of delivery, contact that private delivery service for instructions on how to obtain written proof of the date of delivery. If you use **any** private delivery service, whether it is a designated service or not, address your return to: **State Processing Center, 431C Broadway, Albany NY 12204-4836.** 

The current designated private delivery services are:

- 1. Airborne Express (Airborne): Overnight Air Express Service Next Afternoon Service Second Day Service
- 2. DHL Worldwide Express (DHL): DHL Same Day Service DHL USA Overnight
- 3. Federal Express (FedEx): FedEx Priority Overnight FedEx Standard Overnight FedEx 2 Day
- 4. United Parcel Service (UPS): UPS Next Day Air UPS Next Day Air Saver UPS 2nd Day Air A.M.

For more information, see Publication 55, *Designated Private Delivery Services*.

## Amending your New York State return

#### Which form to use

If after filing your 2000 New York State Form IT-203, you realize that you made an error, or if the IRS makes changes to your federal return (whether you agree with the changes or not), you must file an amended New York State return on 2000 Form IT-203-X, *Amended Nonresident and Part-Year Resident Income Tax Return*, to correct the error or to report the changes.

To file an amended return or report federal changes for tax years 1995 and after, use Form IT-203-X and its instructions (IT-203-X-I) for the specific year you are amending.

To file an amended return or report federal changes for tax years prior to 1995, you must use Form IT-203 and its instructions for the tax year you are amending. Mark *Amended* at the top of the front page of that prior year's Form IT-203 (e.g., an amended 1994 return would be filed on 1994 Form IT-203, marked *Amended*).

If you are reporting federal changes for a tax year prior to 1988, use Form IT-115, *Report of Federal Changes*.

Do **not** use Form IT-203-X to report a net operating loss carryback, to protest a paid assessment which was based on a statement of audit changes, or to file a protective claim; use Form IT-113-X, *Claim for Credit or Refund* of *Personal Income Tax*. However, if you are reporting any of the above and some other change(s) to your 2000 Form IT-203, you must file Form IT-203-X showing all changes; do **not** use Form IT-113-X in this case.

**Caution:** If you were a full-year New York State resident for this tax year, you must use Form IT-201-X, *Amended Resident Income*  *Tax Return*, to correct an error or to report federal changes; do **not** use Form IT-203-X in this case. For more information, see the instructions for Form IT-201-X.

#### When to file

Generally, Form IT-203-X must be filed within three years of the date the original return was filed or within two years of the date the tax was paid, whichever is later.

For more specific information regarding the timeliness of filing a refund claim, making changes to your original New York State return, or reporting changes made by the IRS, see Form IT-203-X-I, *Instructions for Form IT-203-X*.

# Forms, information, and records you will need in order to file

You will need the following items in order to file your amended nonresident and part-year resident income tax return on Form IT-203-X:

- A blank Form IT-203-X with instructions for the tax year you are amending (i.e., 2000, 1999, 1998, 1997, 1996, or 1995).
- Other blank New York forms for the tax year you are amending, if you are amending certain other taxes, credits or deductions that require an additional form to be filed (e.g., IT-203-ATT, IT-203-B, IT-212, IT-212-ATT, IT-215, IT-216, IT-217, IT-219, IT-220, IT-230, IT-360.1, IT-399, IT-2105.9, etc.), if applicable. For more information on other forms you may have to file, see pages 9 and 10 of these instructions.
- Form IT-203-P (Packet) or IT-203-I (Instructions) for the tax year you are amending.

- A copy of your originally filed New York return for the tax year you are amending, including supporting forms and schedules.
- A copy of your originally filed and amended (if you filed one) federal income tax return for the tax year you are amending.
- Copies of your original and any subsequent or corrected wage and tax statements for the applicable tax year.
- Copies of detailed final federal determination if reporting federal changes for the applicable tax year.

#### When amending, use Form IT-203 instructions for information

If, when filing Form IT-203-X, you have any questions on the taxability of income, on whether or not a deduction is allowable on your amended return, on the use of federal figures on your New York return or on whether or not an item of income or deduction should be sourced to New York State, see the instructions for Form IT-203. If you still feel you need assistance, see *Need help*? in the instructions for Form IT-203 or Form IT-203-X.

For more information about filing an amended nonresident and part-year resident income tax return, see Form IT-203-X-I, *Instructions for Form IT-203-X*, for the tax year you are amending. See *Need help?* on the back cover for information on how to get forms.

## Instructions for Form IT-203-ATT – Income Allocation and Itemized Deduction

Form IT-203-ATT now contains only Schedule A – Allocation of wage and salary income to New York State, Schedule B – Living quarters maintained in New York State by a nonresident, and Schedule C (formerly Part I) – New York State itemized deduction. Lines for other taxes and tax credits that were previously on Form IT-203-ATT may now be found on new Form IT-203-B, Other New York State and City of New York Taxes and Tax Credits. See page 36.

**Purpose of Form IT-203-ATT** — If you elect to claim the New York itemized deduction, fill in Form IT-203-ATT and attach it to your return. If you need more forms or schedules, see *Need help?* on the back cover of these instructions.

The lines for entering your federal itemized deductions are on Form IT-203-ATT. If you itemized your deductions on federal Form 1040, fill in lines 1 through 14, Schedule C, of Form IT-203-ATT. Compare the line 14 amount to your allowable standard deduction amount from the Standard deduction table on page 26 and enter the larger amount on line 32 of Form IT-203.

## **Schedule A**

#### Allocation of wage and salary income to New York State

Complete a separate Schedule A **for each job** that you had during the year for which you earned income in and out of New York State and for which your income was not based on the volume of business transacted.

Two additional copies of Schedule A are provided on the back of the form. If you need more than three copies of Schedule A, you can either photocopy or create a facsimile of this schedule.

## Failure to complete Schedule A and attach it to your Form IT-203 will result in a delay in the processing of your return.

For more information about Schedule A, see the instructions for Form IT-203, line 1 on page 15 of these instructions.

## **Schedule B**

## Living quarters maintained in New York State by a nonresident

Complete this schedule if you marked the Yes box for item G on the back of Form IT-203. If you or your spouse had living quarters available for your use in New York State during any part of 2000, enter the address(es). These living quarters would include a house, apartment, co-op or any other living quarters maintained or paid for by you or your spouse, or any living quarters **maintained for your use** by another person, family member or employer.

For example, if a company were to lease an apartment for the use of the company's president or chief executive officer, and the dwelling was principally available to that individual, the individual would be considered as maintaining living quarters in New York even though others might use the apartment on an occasional basis.

Give the number of days you were in New York State, even if on personal business. Do not count days you traveled through New York State to use a common carrier such as an airplane, train, or bus.

## Schedule C

#### New York State itemized deduction

#### Lines 1 through 8

Enter on each line the total of each group of itemized deductions (medical and dental, taxes, moving expenses, etc.) and total itemized deductions exactly as you reported them on your federal Schedule A (Form 1040), *Itemized Deductions*. If your federal adjusted gross income is more than \$128,950 (\$64,475 if married filing separately), you may not have been able to deduct all of your federal itemized deductions. For those taxpayers with income above this amount, the total of Form IT-203-ATT, lines 1 through 7, in most instances will not equal the amount on line 8. The difference represents itemized deductions disallowed for federal purposes.

#### Line 9

## State, local, and foreign income taxes and other subtraction adjustments

If your Form IT-203, line 18, federal amount is:

- \$128,950 or less (\$64,475 or less if you are married filing separately), and you itemized your deductions on your federal return, enter the amount of state, local and foreign income taxes included on line 2 of Form IT-203-ATT and any other subtraction adjustments (from itemized deductions), A through E, listed below.
- more than \$128,950 (more than \$64,475 if you are married filing separately), and you itemized your deductions on your federal return, complete Worksheets 1 and 2, on this page.

## Other subtraction adjustments from itemized deductions

On a separate sheet marked Form IT-203-ATT, Line 9 — Other subtraction adjustments, identify by item letter (from the list of subtractions below) other subtraction adjustments that apply to you. Show the amount of each and attach this sheet to your return. Total all your subtractions and include that amount in the total for line 9.

- A Ordinary and necessary expenses paid or incurred in connection with income, or property held for the production of income, which is exempt from New York income tax but only to the extent deducted in figuring your federal taxable income.
- **B** Amortization of bond premium attributable to 2000 on any bond whose interest income is exempt from New York income tax, but only to the extent deducted in figuring your federal taxable income.
- C Interest expense on money borrowed to purchase or carry bonds or securities whose interest is exempt from New York income tax.
- D If you are a shareholder of a federal S corporation that could elect but did not elect to be a New York S corporation, any S corporation deductions included in your federal itemized deductions. If an S corporation short year is involved, you must allocate those deductions.

E Premiums paid for long-term care insurance to the extent deducted in determining federal taxable income from *Worksheet 1* below.

	Worksheet 1
1.	Long-term care adjustment Amount of long-term care premiums included on federal Form 1040, Schedule A, line 1
2.	Amount from federal Form 1040, Schedule A, line 1 2.
3.	Divide line 1 by line 2 and carry the result to four decimal places
4.	Amount from federal Form 1040, Schedule A, line 4 4.
5.	Multiply line 4 by line 3 5.
	If Form IT-203, line 18 is: - <b>\$128,950 or less</b> (\$64,475 or less if you are married filing separately), also include the line 5 amount in the total for Form IT-203-ATT, line 9
	<ul> <li>more than \$128,950 (more than \$64,475 if you are married filing separately), also enter the line 5 amount on Worksheet 2. line 10.</li> </ul>

below.

	Worksheet 2
	Subtraction adjustment limitation
1.	Enter amount from federal itemized deduction worksheet, line 9 (in federal Form 1040 instructions for Schedule A, line 28) 1.
2.	Enter amount from federal itemized deduction worksheet, line 3 2.
3.	Divide line 1 by line 2 and carry the result to four decimal places 3.
4.	Amount of state, local and foreign income taxes from federal Form 1040, Schedule A, lines 5 and 8. 4.
5.	Amount of subtraction adjustments (from itemized deductions) A and B on this page, included in total federal itemized deductions from federal Form 1040, Schedule A, line 28, before any federal disallowance. Also include that portion of the deductions under subtraction adjustment D that is included in lines 18, 26, and 27 of federal Schedule A (e.g., contributions)
6.	Add lines 4 and 5 6.
7.	Multiply line 6 by line 3 7.
8.	Subtract line 7 from line 6 . 8.
9.	Enter other subtraction adjustments (to itemized deductions) C and D listed on this page excluding that portion of D included in line 5
10.	Enter the amount from Worksheet 1 (above), line 5 10.
11.	Add lines 8. 9. and 10.

Enter the total on

Form IT-203-ATT. line 9 ... 11. \_

**Partners** — Include on line 9 the subtractions described on page 34 that apply to your share of partnership deduction items (if not included in your New York subtractions on the front page of Form IT-203). Determine your share of partnership items from Form IT-204, *Partnership Return.* 

S corporation shareholders — If you are a shareholder of a federal S corporation for which the election to treat the corporation as a New York S corporation was in effect for the tax year, or if you were not eligible to make the election to treat your corporation as a New York S corporation because the corporation is not subject to Article 9-A, general business corporation franchise tax, or Article 32 banking corporation franchise tax, include on line 9 subtractions A, B, C, and E, described on page 34, that apply to your pro rata share of S corporation items of income, loss or deduction. If the election to be a New York S corporation terminated during the tax year, you must allocate those items. Obtain your share of S corporation items from the S corporation.

If you are a shareholder of a federal S corporation that could elect but did not elect to be a New York S corporation, include subtraction *D*.

#### Line 10

Subtract line 9 from line 8 and enter the result.

If you made no entry on line 9, enter the amount from line 8 on line 10.

#### Line 11

Addition adjustments for itemized deductions

On a separate sheet marked *Form IT-203-ATT, line 11 - Addition adjustments to itemized deductions*, identify by item letter (from the list of additions below) addition adjustments that apply to you. Show the amount of each and attach this sheet to your return. Total all your additions and include that amount in the total for line 11.

F Interest expense on money borrowed to purchase or carry bonds or securities whose interest is subject to New York income tax, but exempt from federal income tax, if this interest expense was not deducted on your federal return or shown as a New York subtraction on the front page of your state return.

- **G** Ordinary and necessary expenses paid or incurred during 2000 in connection with income, or property held for the production of income, which is subject to New York income tax but exempt from federal income tax, if these expenses were not deducted on your federal return or shown as a New York subtraction on the front page of your state return.
- H Amortization of bond premium attributable to 2000 on any bond whose interest income is subject to New York income tax, but exempt from federal income tax, if this amortization was not deducted on your federal return or shown as a New York subtraction on the front page of your state return.

**Partners** — Include on line 11 the additions described above that apply to your share of partnership deduction items (if not included in your New York additions on the front page). Determine your share of partnership items from Form IT-204, *Partnership Return*.

S corporation shareholders — If you are a shareholder of a federal S corporation for which the election to treat the corporation as a New York S corporation was in effect for the tax year, or if you were not eligible to make the election to treat your corporation as a New York S corporation because the corporation is not subject to Article 9-A general business corporation franchise tax, or Article 32 banking corporation franchise tax, include on line 11 additions F through H, described above, that apply to your pro rata share of S corporation items of income, loss, or deduction. If the election to be a New York S corporation terminated during the tax year, you must allocate those items. Obtain your share of S corporation items from the S corporation.

#### Line 12

Add lines 10 and 11 and enter the total on line 12.

If you made no entry on line 11, enter the amount from line 10 on line 12.

#### Line 13

#### Itemized deduction adjustment

Enter the amount of your itemized deduction adjustment. If Form IT-203, line 31 is:

- □ \$100,000 or less, enter "0" on line 13.
   □ more than \$100,000 but not more than \$475,000, fill in Worksheet A below.
- □ more than \$475,000 but not more than \$525,000, fill in **Worksheet B** below.
- □ more than \$525,000, enter 50% (.50) of line 12 on line 13.

#### Worksheet A

1. New York adjusted gross income from Form IT-203, line 31 1	
<ol> <li>Filing status ① or ③ enter \$100,000, or filing status ④ enter \$150,000 or filing status ② or ⑤ enter \$200,000</li></ol>	
3. Subtract line 2 from line 1. (If line 2 is more than line 1, enter "0" on Form IT-203-ATT, line 13. Do not continue with this worksheet.)	
4. Enter the lesser of line 3 or \$50,000 4.	
5. Divide line 4 by \$50,000 and carry the result to four decimal places	
6. Enter 25% (.25) of Form IT-203-ATT, line 12	
7. Multiply line 5 by line 6	
Transfer the line 7 amount to Form IT-203-ATT, line 13.	

Worksheet B	
1.	Enter the excess of New York adjusted gross income from Form IT-203, line 31, over \$475,000 (cannot exceed \$50,000)1.
2.	Divide line 1 by \$50,000 and carry the result to four decimal places2.
3.	Enter 25% (.25) of Form IT-203-ATT, line 123.
4.	Multiply line 2 by line 3 4.
5.	Add lines 3 and 4 5
	Transfer the line 5 amount to Form IT-203-ATT. line 13.

If you elected to itemize deductions on your New York return, **you must attach** your completed Form IT-203-ATT to your Form IT-203.

### Instructions for Form IT-203-B – Other New York State and City of New York Taxes and Tax Credits

New Form IT-203-B, *Other New York State and City of New York Taxes and Tax Credits*, contains the lines for other taxes and tax credits previously found on Form IT-203-ATT in Parts II, III, and IV.

Purpose of Form IT-203-B — If you are subject to other New York State or New York City taxes, or if you are claiming other New York State, New York City, or Yonkers credits, fill in Form IT-203-B and attach it to your return. If you need more forms, see *Need help*? on the back cover of these instructions.

### Part I — Other New York State taxes

#### Line 1

### New York State tax on capital gain portion of lump-sum distribution

Enter the amount of New York State tax on the capital gain portion of your lump-sum distribution after completing Worksheet C in the instructions for Form IT-230, *Separate Tax on Lump-Sum Distributions*. If you used federal Form 4972, *Tax on Lump-Sum Distributions*, Part II, to figure your federal tax on the capital gain portion of a lump-sum distribution, figure your state tax on Form IT-230, Part II, and attach it to your return. For more information, see Form IT-230-I, *Instructions for Form IT-230*.

#### Line 2

### Add-back of investment credit on early dispositions

Enter the amount of add-back of investment credit on early dispositions of investment credit property. If you dispose of property on which an investment credit has been taken, or if prior to January 1, 1987, a research and development credit was taken, or if the property ceases to be in qualified use before the end of its useful life or specified holding period ends, you must add back in the year of disposition the difference between the investment credit or research and development credit taken and the investment credit or research and development credit allowed. Fill in Form IT-212, *Investment Credit*, and attach it to your return.

#### Line 3

### Add-back of financial services industry investment credit on early dispositions

Enter the amount of add-back of financial services industry investment credit on early dispositions of financial services industry investment credit property. If you dispose of property on which a financial services industry investment credit had previously been taken, or if the property ceases to be in qualified use before the end of its useful life or specified holding period ends, you must add back, in the year of disposition, the difference between the credit **taken** and the credit **allowed**. Fill in Form IT-252, *Investment Tax Credit for the Financial Services Industry*, and attach it to your return.

#### Line 4

#### Add-back of financial services industry EZ investment tax credit on early dispositions and add-back of financial services industry EZ employment incentive credit on early dispositions

Enter the amount of add-back of the above credits. If you dispose of property on which a credit had previously been taken, or if the property ceases to be in qualified use before the end of its useful life or specified holding period ends, you must add back in the year of disposition the difference between the financial services industry EZ investment tax credits and financial services industry EZ employment incentive credits **taken** and the credits **allowed**. Fill in Form DTF-605, *Claim for EZ Investment Tax Credit and EZ Employment Incentive Credit for the Financial Services Industry*, and attach it to your return.

#### Line 5

# Add-back of EZ capital tax credit, EZ investment tax credit, and EZ employment incentive credit on early dispositions

Enter the amount of add-back of EZ capital tax credit on early dispositions of stock, a partnership interest, or other ownership interest arising from the making of a qualified investment. If you sell, transfer, or otherwise dispose of corporate stock, a partnership interest, or other ownership interest that was the basis for the allowance of the EZ capital tax credit or where a contribution or investment is in any manner recovered by you, you must add back in the year of disposition the difference between the EZ capital tax credit taken and the credit allowed. Fill in Form DTF-602, *Claim for EZ Capital Tax Credit*, and attach it to your return.

Enter the amount of add-back of EZ investment tax credit on early dispositions of qualified property located within the EZ. If you dispose of property on which an EZ investment tax credit has been taken or if the property ceases to be in qualified use before the end of its useful life or specified holding period, you must add back in the year of disposition the difference between the EZ investment tax credit taken and the credit allowed. Fill in Form DTF-603, *Claim for EZ investment Tax Credit and EZ Employment Incentive Tax Credit*, and attach it to your return.

#### Line 6

### Add-back of resident credit for taxes paid to a province of Canada

Enter the amount of add-back of resident credit for taxes paid to a province of Canada from Form IT-112-R, *New York State Resident Tax Credit.* Any provincial tax that entitled you to a resident credit in a previous year that is now being used in the computation of your current year federal foreign tax credit must be added back, even if you are not claiming a resident tax credit on your current year return. For more information, see Form IT-112-R-I, *Instructions for Form IT-112-R.* 

#### Line 7

### Add-back of farmers' school tax credit on converted property

Enter the amount of add-back of farmers' school tax credit on converted property. If your qualified agricultural property, on which a farmers' school tax credit has been taken, is converted to nonqualified use, you may be required to add back in the year of conversion the farmers' school tax credit taken on the converted property in the prior year. Fill in Form IT-217, *Claim for Farmers' School Tax Credit*, and attach it to your return. For more information, see Form IT-217-1, *Instructions for Form IT-217*.

#### Line 8

## Add-back of alternative fuels credit on early dispositions

Enter the amount of add-back of alternative fuels credit on early dispositions of electric vehicles; clean-fuel vehicle property, and clean-fuel vehicle refueling property. If you dispose of property for which an alternative fuels credit has been taken, you may have to add back in the year of disposition the difference between the alternative fuels credit taken and the alternative fuels credit allowed. Fill in Form IT-253, *Alternative Fuels Credit*, and attach it to your return. For more information, see Form IT-253-I, *Instructions for Form IT-253*.

#### Line 9

#### Add-back of QETC capital tax credit on early dispositions

Enter the amount of add-back of QETC capital tax credit on early dispositions of QETC capital tax credit property. If you dispose of property on which a QETC capital tax credit has been taken, or if the property ceases to be in qualified use before the end of its useful life or specified holding period, you must add back in the year of disposition the difference between the QETC capital tax credit taken and the credit allowed. Fill in Form DTF-622, *Claim for QETC Capital Tax Credit,* and attach it to your return.

#### Line 15

## New York State separate tax on lump-sum distributions

Enter your New York State separate tax on lump-sum distributions. If you used federal Form 4972 to figure your federal tax on lump-sum distributions, figure your state separate tax on Form IT-230 and attach it to your return. For more information, see Form IT-230-I, *Instructions for Form IT-230*.

#### Line 16

### Resident credit against separate tax on lump-sum distributions

Enter the amount of resident credit you are claiming against the separate tax on lump-sum distributions. If you received a distribution that is considered a lump-sum distribution for federal income tax purposes, you may qualify for a credit against the state separate tax on lump-sum distributions reported on line 15. This distribution must be from sources outside New York State and must be subject to income tax or to a separate tax by another state, by a local government of another state, by the District of Columbia, or by a province of Canada.

To claim this credit, fill in Form IT-112.1, *Resident Credit Against Separate Tax on Lump-Sum Distributions.* Attach Form IT-112.1 and a copy of the tax return filed with the other state or province of Canada to your New York State return.

#### **Line 18**

#### New York State minimum income tax

Enter your New York State minimum income tax. If you had New York State tax preference items totaling more than your specific deduction of \$5,000 (\$2,500 if married and filing separately), you may be subject to the state minimum income tax. The tax preference items are: depreciation (pre-1987), intangible drilling costs, section 1202 exclusion, and New York addition for restoration of net operating loss deduction. Fill in Form IT-220, *Minimum Income Tax*, and attach it to your return. For more information, see Form IT-220-I, *Instructions for Form IT-220*.

#### **Line 20**

#### Excess child and dependent care credit

If you are a part-year resident and are claiming the New York State child and dependent care credit, enter the amount (if any) from Form IT-216, *Claim for Child and Dependent Care Credit*, back page, line 16.

#### Line 22

#### Excess earned income credit

If you are a part-year resident and are claiming the New York State earned income credit, enter the amount (if any) from Form IT-215, *Claim for Earned Income Credit*, back page, line 21.

### Part II — Other city of New York taxes

If you are subject to other New York City taxes as listed below, complete Part II.

#### Line 24

#### Part-year city of New York resident tax

If you were a New York City resident for only part of 2000, enter your part-year New York City resident tax from Form IT-360.1, *Change* of *City Resident Status*, line 55, and attach it to your return. For more information, see Form IT-360.1. *Instructions for Form IT-360.1*.

#### Line 25

#### City of New York minimum income tax

Enter your New York City minimum income tax. If you were a New York City resident for part of 2000 and you are subject to the New York **State** minimum income tax, you must also figure your **New York City** minimum income tax for that part of the year you were a New York City resident on Form IT-220 and attach it to your return. For more information, see IT-220-I, *Instructions for Form IT-220*.

### Part III — Other tax credits

Section A - New York State nonrefundable/non-carryover credits

### Line 27

#### Resident credit

If you were a part-year resident and are claiming a resident credit, enter the amount of credit from Form IT-112-R, Resident Tax Credit, line 28 and/or 49. If your income was from sources outside New York State during your resident period and you paid income taxes to another state, to a local government of another state, to the District of Columbia, or to a province of Canada, you may qualify for a tax credit against your New York State tax (section 620 of the Tax Law). Attach Form IT-112-R and a copy of the tax return filed with the other state, or province of Canada, to your New York State return. For more information, see Form IT-112-R-I, Instructions for Form IT-112-R.

#### Line 28

#### Accumulation distribution credit

Enter the amount of New York State accumulation distribution credit. If you are a beneficiary of a trust who received an accumulation distribution, you may be allowed a credit for New York State income taxes paid by the trust (section 621 of the Tax Law). Attach a schedule showing how you figured your credit.

## Section B - New York State nonrefundable/carryover credits

**Note:** The credits reported in this section are credits which reduce your tax and, if the amount of the credit exceeds your tax, the excess may be carried over to a future year (or years). If you are claiming an original credit or a carryover of a credit listed in this section, be sure to complete the appropriate form and attach it to your return.

If the amount of the credits reported on lines 29 through 42 of Section B exceeds the sum of the taxes shown on Form IT-203, line 44 and Form IT-203-B, line 10, reduced by the credits reported in Part III, Section A (of Form IT-203-B), you may have a credit carryover to 2001. If you have an excess credit, and you are claiming more than one credit in Part III, Section B, you may apply the credits against the amount determined above in any manner you choose in order to determine the excess. However, it will be to your benefit to apply carryover credits with limited carryover periods first. For information on credits and carryovers, see Publication 99, General Information on New York State and New York City Income Tax Credits.

#### Line 29

## Part-year solar electric generating equipment credit

Enter the amount of credit from Form IT-255, *Solar Electric Generating Equipment Credit*, line 13.

You can claim this credit based on the cost of purchasing and installing a system that generates solar electric energy for residential use. The equipment must be located and used at the taxpayer's principal residence in New York State.

Attach Form IT-255 to your return. For more information, see Form IT-255.

#### Line 30

#### Investment credit

Enter the amount of credit from Form IT-212, *Investment Credit*, line 25, and (if applicable) Form IT-212-ATT, *Historic Barn Rehabilitation Credit and Employment Incentive Credit*.

You can claim an investment credit if you have tangible property located in New York State which you use 1) to produce goods by manufacturing, processing, mining, agriculture or similar activities; 2) for research and development purposes, pollution control purposes, or waste treatment purposes; 3) in your business that is a retail enterprise and you have qualified rehabilitation expenditures on property located in New York State; or 4) to claim the historic barn credit on Form IT-212-ATT because you have qualifying rehabilitation expenditures paid or incurred to restore a historic barn located in New York State (section 606(a) of the Tax Law). In addition, if you placed property in service after January 1, 1997, that qualified for the investment tax credit, you may qualify for the employment incentive credit. The employment incentive credit may be claimed for up to three years following the year the original investment credit was claimed.

Attach Form IT-212 and, if applicable, Form IT-212-ATT to your return. For more information, see Form IT-212-I, *Instructions for Form IT-212*, and Form IT-212-ATT-I, *Instructions for Form IT-212-ATT*.

#### Line 31

### Financial services industry investment credit

Enter the amount of credit from Form IT-252, Investment Credit for the Financial Services Industry.

You can claim this credit if you have tangible property, located in New York State which you use 1) in connection with the purchase or sale of stocks, bonds or other securities as a broker or dealer, or 2) in your trade or business to provide investment advisory services for a regulated investment company, or lending loan arrangement or loan origination services to customers relating to the purchase or sale of securities.

Attach Form IT-252 to your return. For more information, see Form IT-252-I, *Instructions for Form IT-252*.

Lines 32 through 36 identify credits available for empire zones (EZ) and zone equivalent areas (ZEA). In order to claim one of these credits, a taxpayer must be certified under Article 18-B of the General Municipal Law during the year the property was placed in service.

#### Line 32

### EZ investment tax credit and EZ employment incentive credit

Enter the amount of credit from

Form DTF-603, *Claim for EZ Investment Tax Credit and EZ Employment Incentive Credit.* Attach Form DTF-603 to your return. For more information, see Form DTF-603-I, *Instructions for Form DTF-603.* 

#### Line 33

#### Financial services industry EZ investment tax credit and financial services industry EZ employment incentive credit

Enter the amount of credit from Form DTF-605, *EZ Investment Credit for the Financial Services Industry.* 

You can claim a financial services industry EZ investment tax credit if you acquired, constructed, reconstructed, or erected property in an EZ which you use 1) in connection with the purchase or sale of stocks, bonds or other financial services as a broker or dealer, or 2) in your trade or business to provide investment advisory services for a regulated investment company, or lending loan arrangement or loan origination services to customers relating to the purchase or sale of financial services. You may be eligible to claim a financial services industry EZ employment incentive credit if you acquired, constructed, reconstructed, or erected property for which a financial services industry EZ regular investment tax credit is allowed.

Attach Form DTF-605 to your return. For more information, see Form DTF-605-I, *Instructions for Form DTF-605*.

#### Line 34

#### EZ wage tax credit

Enter the amount of credit from Form DTF-601, *Claim for EZ Wage Tax Credit*, line 21. Attach Form DTF-601 to your return. For more information, see Form DTF-601-I, *Instructions for Form DTF-601*.

#### Line 35

#### ZEA wage tax credit

Enter the amount of credit from Form DTF-601.1, *Claim for ZEA Wage Tax Credit*, line 21. Attach Form DTF-601.1 to your return. For more information, see Form DTF-601.1-I, *Instructions for Form DTF-601.1*.

#### Line 36

#### EZ capital tax credit

Enter the amount of credit from Form DTF-602, *Claim for EZ Capital Tax Credit*, line 32. Attach Form DTF-602 to your return. For more information, see Form DTF-602-I, *Instructions for Form DTF-602*.

### Line 37

#### QETC employment credit

Enter the amount of QETC employment credit from Form DTF-621, *Claim for QETC Employment Credit*. The QETC employment credit is \$1,000 per full-time employee that a qualified emerging technology company employs in excess of 100% of the company's base-year employment. Generally, base-year employment means the average number of individuals employed full time by the taxpayer in this state during the three taxable years immediately preceding the first taxable year in which the credit is claimed. For more information, see Form DTF-621-I, *Instructions for Form DTF-621*.

### Line 38

#### QETC capital tax credit

Enter the amount of QETC capital tax credit from Form DTF-622, *Claim for QETC Capital Tax Credit*. The QETC capital tax credit is 10% of investments in QETC companies held for four years from the close of the tax year, and 20% for investments held for nine years. The credit is claimed in the year the investment is initially made. The total credit allowable for all years may not exceed \$150,000 for the four-year investments, and \$300,000 for the nine-year investments. For more information see Form DTF-622-1, *Instructions for Form DTF-622*.

#### Line 39

### Special additional mortgage recording tax credit carryover

This credit is no longer allowed. However, any unused credit from a prior year in which the credit was allowed can be carried over. Include on line 39 your special additional mortgage recording tax credit carryover for 2000. Attach a schedule showing how you figured your credit carryover.

See additions A-4 and A-5 on page 20 of these instructions.

### Line 40

#### Solar and wind energy credit carryover

Enter the amount of solar and wind energy credit carryover. 1985 was the last year that this credit could be claimed. Section 606(g)(6) provides that any unused credit can be carried over to the following year or years. Taxpayers carrying over any unused credit from 1999 to 2000 must attach a schedule showing how the carryover was figured.

#### Line 41

### Employment of persons with disabilities credit

Enter the amount of credit from Form IT-251, *Credit for Employment of Persons with Disabilities*, line 16. This credit is available to employers who employ persons with disabilities. The credit amount per employee can be up to \$2,100. The credit is also available to partners of partnerships, shareholders of New York S corporations, and beneficiaries of estates and trusts.

Attach Form IT-251 to your return. For more information, see Form IT-251-I, *Instructions for Form IT-251*.

### Line 42

#### Alternative fuels credit

Enter the amount of credit from Form IT-253, *Alternative Fuels Credit*, line 14. You can claim this credit for electric vehicles, clean-fuel vehicle property, and clean-fuel vehicle refueling property placed in service during the tax year. The alternative fuels credit is applicable to property placed in service in a tax year beginning after 1997 and before 2003.

Attach Form IT-253 to your return. For more information, see Form IT-253-I, *Instructions for Form IT-253*.

Section C - New York State, city of New York, and Yonkers refundable credits

#### Line 44

#### Part-year resident refundable child and dependent care credit

If you are a part-year resident and you claimed the child and dependent care credit, enter on line 44 the amount (if any) from line 22 of Form IT-216, *Claim for Child and Dependent Care Credit*, back page.

#### Line 45

### Part-year resident refundable earned income credit

If you are a part-year resident and you claimed and computed your own earned income credit, enter on line 45 the amount (if any) from line 27 of Form IT-215, *Claim for Earned Income Credit*, back page. If you are having New York State compute your credit, leave line 45 blank.

#### Line 46

#### Farmers' school tax credit

Enter the amount of credit from Form IT-217, *Claim for Farmers' School Tax Credit*, line 19. The credit is allowed for school taxes you paid on land, structures, and buildings owned by you that are located in New York State and used or occupied for agricultural production. An eligible farmer may be an individual or a married couple. Also, you may be entitled to the credit if you are a partner in a partnership, a shareholder of a New York S corporation, or a beneficiary of an estate or trust that owns property used in agricultural production.

Attach Form IT-217 to your return. For more information, see Form IT-217-I, *Instructions for Form IT-217*, and Publications 51, *Questions and Answers on New York State's Farmers School Tax Credit*, and 51.1, *Update to Publication 51*.

#### Line 47

#### Investment credit for new businesses

Enter the amount of investment credit refund for new businesses from Form IT-212, *Investment Credit.* If your new business qualifies, you can claim a refund for the amount of your current year's unused investment credit instead of carrying it over to next year. Attach Form IT-212 to your return. For more information, see Form IT-212-I, *Instructions for Form IT-212.* 

#### Line 48

### Financial services industry investment credit for new businesses

Enter the amount of credit from Form IT-252, *Investment Credit for the Financial Services Industry*. If your new business qualifies, you can claim a refund for the amount of your current year's unused financial services industry investment credit instead of carrying it over to next year. Attach Form IT-252 to your return. For more information, see Form IT-252-I, *Instructions for Form IT-252*.

#### Line 49

#### EZ investment tax credit and EZ employment incentive credit for new businesses

Enter the amount of EZ investment tax credit and EZ employment incentive credit for new businesses from Form DTF-603, *Claim for EZ Investment Tax Credit and EZ Employment Incentive Credit.* If your new business qualifies, you can claim a refund for the amount of your current year's unused credit instead of carrying it over to next year. Attach Form DTF-603 to your return. For more information, see Form DTF-603-I, Instructions for Form DTF-603.

#### Line 50

#### Financial services industry EZ investment tax credit and EZ employment incentive credit for new businesses

Enter the amount of credit from Form DTF-605, Claim for EZ Investment Tax Credit and EZ Employment Incentive Credit for the Financial Services Industry. If your new business qualifies, you can claim a refund for the amount of your current year's unused credit instead of carrying it over to next year. Attach Form DTF-605 to your return. For more information, see Form DTF-605-I, Instructions for Form DTF-605.

#### Line 51

#### EZ wage tax credit for new businesses

Enter the amount of EZ wage tax credit for new businesses from Form DTF-601, *Claim for EZ Wage Tax Credit*. If your new business qualifies, you can claim a refund for the amount of your current year's unused EZ wage tax credit instead of carrying it over to next year. Attach Form DTF-601 to your return. For more information, see Form DTF-601-I, *Instructions for Form DTF-601*.

#### Line 52

#### ZEA wage tax credit for new businesses

Enter the amount of ZEA wage tax credit for new businesses from Form DTF-601.1, *Claim for ZEA Wage Tax Credit*. If your new business qualifies, you can claim a refund for the amount of your current year's unused ZEA wage tax credit instead of carrying it over to next year. Attach Form DTF-601.1 to your return. For more information, see Form DTF-601.1-I, *Instructions for Form DTF-601.1*.

### Line 53

### QETC employment credit for new businesses

Enter the amount of QETC employment credit for new businesses from Form DTF-621, *Claim for QETC Employment Credit*. If your new business qualifies, you can claim a refund for the amount of your current year's unused QETC employment credit instead of carrying it over to next year. Attach Form DTF-621 to your return. For more information, see Form DTF-621-I, Instructions for Form DTF-621.

#### Line 54

### Industrial or manufacturing business (IMB) credit for energy taxes

Enter the amount of IMB credit for energy taxes from Form DTF-623, Claim for Industrial or Manufacturing Business (IMB) Credit. This credit is available for taxes that were either paid by, or passed through to, the IMB, only in regard to gas, electricity, steam, water, or refrigeration, or gas, electric, steam, water, or refrigeration services, consumed or used by the IMB in New York State. An IMB means a business that (1) is principally engaged in manufacturing, processing, assembling, refining, mining, extracting, farming, agriculture, horticulture, floriculture, viticulture, commercial fishing or research and development; or (2) is an industrial waste treatment facility, or an air pollution control facility; or (3) is engaged in any combination of the above activities. Attach Form DTF-623 to your return. For more information, see Form DTF-623-I, Instructions for Form 623.

### Line 56

#### New York State claim of right credit

Enter the amount of the New York State credit from Form IT-257, *Claim of Right Credit*, line 6. The credit is allowed for prior year taxes paid on claim of right income. *Claim of right income* is income that was properly reported on a prior year's tax return, but was later determined to have been paid to you in error and therefore had to be repaid. Attach Form IT-257 to your return. For more information, see the instructions for Form IT-257.

#### Line 57

#### City of New York claim of right credit

Enter the amount of the city of New York credit from Form IT-257, *Claim of Right Credit*, line 9 or line 12, or the total of both lines. Attach Form IT-257 to your return. For more information, see the instructions for Form IT-257.

#### Line 58

#### City of Yonkers claim of right credit

Enter the amount of the city of Yonkers credit from Form IT-257, *Claim of Right Credit*, line 15 or line 18, or the total of both lines. Attach Form IT-257 to your return. For more information, see the instructions for Form IT-257.

### Interest and penalties

Interest — Interest will be charged on income tax that is not paid on or before the due date of your return, even if you received an extension of time to file your return. Interest is a charge for the use of money and in most cases may not be waived. Interest is compounded daily and the rate is adjusted quarterly.

If you are due a refund, you may also be entitled to receive interest on your overpayment. Interest is compounded daily and the rate is adjusted quarterly. If the refund is made within 45 days after the due date of your return, no interest will be paid. If you file your return after the due date (including extensions), no interest will be paid if the refund is made within 45 days after the date you filed. If the refund is not made within this 45-day period, interest will be paid from the due date of the return or from the date you filed, whichever is later. However, interest will not be paid to you:

- on the portion of your refund that is attributable to the part-year child and dependent care credit or earned income credit, farmers' school tax credit or the city of New York school tax credit; or
- (2) if your return cannot be processed.

#### To be processed, your return must show your name, address, social security number, signature and the information needed to mathematically verify your tax liability.

Late filing penalty — If you file late, you will be charged a penalty of 5% of the tax due for each month, or part of a month, the return is late, up to a maximum of 25%, unless you extend the time to file or attach to your return an explanation showing reasonable cause for the delay. If your return is more than 60 days late, this penalty will not be less than the lesser of \$100 or 100% of the amount required to be shown as tax due on the return, reduced by any tax paid and by any credit that may be claimed. For information on getting an extension of time to file your return, see *When to file* on page 12 of these instructions.

Late payment penalty — If you do not pay your tax when due, you will be charged a penalty of ½ of 1% of the unpaid amount for each month or part of a month it is not paid, up to a maximum of 25%. This penalty is in addition to the interest charged for late payments. This penalty may not be charged if you attach to your return an explanation showing reasonable cause for paying late.

If you figure your tax incorrectly — You may have to pay a penalty if the tax you report on your return is less than your correct tax. If you are off by more than 10% or \$2,000, whichever is more, you may have to pay this penalty. The penalty is 10% of the difference between the tax you reported and the tax you actually owe.

Underpayment of estimated tax penalty — If your 2000 withholding and estimated tax payments do not equal at least 90% of the tax shown on your return for the taxable year or 100% of the tax shown on your return for the preceding taxable year (110% of that amount if you are not a farmer or fisherman and the New York adjusted gross income (*Federal amount* column) shown on that return is more than \$150,000 or, if married filing separately, more than \$75,000) based on a return covering 12 months, you may be subject to a penalty for underpayment of estimated income tax.

You will **not** be subject to underpayment of estimated tax penalty if you owe less than \$300 of New York State, New York City or Yonkers tax after deducting tax withheld, estimated tax payments, and credits you are entitled to claim.

For more information, see Form IT-2105.9, Underpayment of Estimated Tax by Individuals and Fiduciaries, and its instructions, to see if you owe the penalty, how to figure the penalty and which exceptions to the penalty apply.

**Negligence penalty** — If your return does not show all of the tax imposed under the Tax Law, its rules or regulations, due to negligence or intentional disregard but not with intent to defraud, you will be charged a penalty of 5% of any deficient amount. In general, a deficiency is the difference between the correct tax and the tax shown on your return. In addition, 50% of the interest due on any underpayment resulting from negligence will be added to your tax.

**Fraudulent returns** — If any part of a deficiency is due to fraud, you will be charged a penalty of 50% of the deficiency. In general, a deficiency is the difference between the correct tax and the tax shown on your return.

In addition, 50% of the interest due on any deficiency resulting from a fraudulent act will be added to your tax.

Frivolous returns — A penalty of up to \$500 will be imposed on any person who files a frivolous tax return. A return is considered frivolous when it does not contain information needed to judge the correctness of the tax return, or reports information that is obviously and substantially incorrect, and intended to delay or impede the administration of Article 22 of the Tax Law or the processing of the return.

This penalty is added to any other penalty provided by law.

Failure of paid preparers to conform to certain requirements – A penalty of \$50 per return or claim for refund will be assessed a paid preparer for failure to comply with any of the following requirements:

- failure to sign the tax return or claim for refund;
- failure to include the identifying number of the paid preparer (if an individual paid preparer is an employee of an employer or a partner in a partnership that is a paid preparer, the return or claim for refund must also include the identifying number of the employer or partnership);
- failure to furnish a completed copy of the tax return or claim for refund to the taxpayer not later than the time it is presented for the taxpayer's signature;
- failure to keep a completed copy of the return or claim for refund prepared for each taxpayer or to keep the name and identification number of each taxpayer for whom a return or claim for refund was prepared on a list and to make the copy or list available for inspection upon request.

The period for keeping a complete copy of the return or information on the list is three years after the due date of the return (without regard to extensions) or three years after the date the return was presented to the taxpayer for signature, whichever is later.

The period for keeping a completed copy of a claim for refund is three years from the time the claim for refund was presented to the taxpayer for signature.

For each of the requirements listed above, a paid preparer may be subject to a maximum penalty of \$25,000.

#### **Privacy Notification**

The right of the Commissioner of Taxation and Finance and the Department of Taxation and Finance to collect and maintain personal information, including mandatory disclosure of social security numbers in the manner required by tax regulations, instructions, and forms, is found in Articles 22, 26, 26-A, 26-B, 30, 30-A, and 30-B of the Tax Law; Article 2-E of the General City Law; and 42 USC 405(c)(2)(C)(i).

The Tax Department uses this information primarily to determine and administer tax liabilities due the state and city of New York and the city of Yonkers. We also use this information for certain tax offset and exchange of tax information programs authorized by law, and for any other purpose authorized by law.

Information concerning quarterly wages paid to employees and identified by unique random identifying code numbers to preserve the privacy of the employees' names and social security numbers is provided to certain state agencies, for research purposes to evaluate the effectiveness of certain employment and training programs.

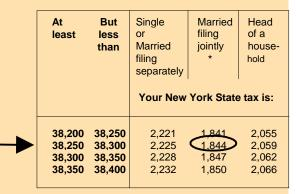
Failure to provide the required information may subject you to civil or criminal penalties, or both, under the Tax Law.

This information is maintained by the Director of the Registration and Data Services Bureau, NYS Tax Department, Building 8 Room 338, W A Harriman Campus, Albany NY 12227; telephone 1 800 225-5829. From areas outside the U.S. and outside Canada, call (518) 485-6800.

#### 2000 New York State Tax Table

Based on Taxable Income - line 35 of Form IT-203

Example: Mr. and Mrs. Jones are filing a joint return. Their taxable income on line 35 of Form IT-203 is \$38,275. First, they find the 38,250 - 38,300 income line. Next, they find the column for Married filing jointly and read down the column. The amount shown where the income line and filing status column meet is \$1,844. This is the tax amount they must write on line 36 of Form IT-203.



Important: If your New York adjusted gross income (line 31 of Form IT-203) is more than \$100,000, you must complete either "Tax computation worksheet 1" or "worksheet 2" on page 26 of these instructions.

If line 3 (taxable income	е	And	you are -		If line 3 (taxabl income	е	And	you are -		If line 3 (taxabl	е	And	you are -	
At least	But less than	Single or Married filing separately	Married filing jointly *	Head of a house- hold	At least	But less than	Single or Married filing separately	Married filing jointly *	Head of a house- hold	At least	But less than	Single or Married filing separately	Married filing jointly *	Head of a house- hold
	<b>.</b>	Your New						<u> </u>					<u> </u>	
\$0 13	\$13 25	\$0 1	\$0 1	\$0 1	2,0	00	Your New	York Stat	e tax is:	4,00	00	Your New	York Stat	e tax is:
25	50	2	2	2	2,000	2,050	81	81	81	4,000	4,050	161	161	161
50	100	3	3	3	2,050	2,100	83	83	83	4,050	4,100	163	163	163
100	150	5	5	5	2,100	2,150	85	85	85	4,100	4,150	165	165	165
150	200	7	7	7	2,150	2,200	87	87	87	4,150	4,200	167	167	167
200	250	9	9	9	2,200	2,250	89	89	89	4,200	4,250	169	169	169
250	300	11	11	11	2,250	2,300	91	91	91	4,250	4,300	171	171	171
300	350	13	13	13	2,300	2,350	93	93	93	4,300	4,350	173	173	173
350	400	15	15	15	2,350	2,400	95	95	95	4,350	4,400	175	175	175
400	450	17	17	17	2,400	2,450	97	97	97	4,400	4,450	177	177	177
450	500	19	19	19	2,450	2,500	99	99	99	4,450	4,500	179	179	179
500	550	21	21	21	2,500	2,550	101	101	101	4,500	4,550	181	181	181
550	600	23	23	23	2,550	2,600	103	103	103	4,550	4,600	183	183	183
600	650	25	25	25	2,600	2,650	105	105	105	4,600	4,650	185	185	185
650	700	27	27	27	2,650	2,700	107	107	107	4,650	4,700	187	187	187
700	750	29	29	29	2,700	2,750	109	109	109	4,700	4,750	189	189	189
750	800	31	31	31	2,750	2,800	111	111	111	4,750	4,800	191	191	191
800	850	33	33	33	2,800	2,850	113	113	113	4,800	4,850	193	193	193
850	900	35	35	35	2,850	2,900	115	115	115	4,850	4,900	195	195	195
900	950	37	37	37	2,900	2,950	117	117	117	4,900	4,950	197	197	197
950	1,000	39	39	39	2,950	3,000	119	119	119	4,950	5,000	199	199	199
1,0	00	Your New	York State	e tax is:	3,0	00	Your New	York Stat	e tax is:	5,0	00	Your New	York Stat	e tax is:
1,000	1,050	41	41	41	3,000	3,050	121	121	121	5,000	5,050	201	201	201
1,050	1,100	43	43	43	3,050	3,100	123	123	123	5,050	5,100	203	203	203
1,100	1,150	45	45	45	3,100	3,150	125	125	125	5,100	5,150	205	205	205
1,150	1,200	47	47	47	3,150	3,200	127	127	127	5,150	5,200	207	207	207
1,200	1,250	49	49	49	3,200	3,250	129	129	129	5,200	5,250	209	209	209
1,250	1,300	51	51	51	3,250	3,300	131	131	131	5,250	5,300	211	211	211
1,300	1,350	53	53	53	3,300	3,350	133	133	133	5,300	5,350	213	213	213
1,350	1,400	55	55	55	3,350	3,400	135	135	135	5,350	5,400	215	215	215
1,400	1,450	57	57	57	3,400	3,450	137	137	137	5,400	5,450	217	217	217
1,450	1,500	59	59	59	3,450	3,500	139	139	139	5,450	5,500	219	219	219
1,500	1,550	61	61	61	3,500	3,550	141	141	141	5,500	5,550	221	221	221
1,550	1,600	63	63	63	3,550	3,600	143	143	143	5,550	5,600	223	223	223
1,600	1,650	65	65	65	3,600	3,650	145	145	145	5,600	5,650	225	225	225
1,650	1,700	67	67	67	3,650	3,700	147	147	147	5,650	5,700	227	227	227
1,700	1,750	69	69	69	3,700	3,750	149	149	149	5,700	5,750	229	229	229
1,750	1,800	71	71	71	3,750	3,800	151	151	151	5,750	5,800	231	231	231
1,800	1,850	73	73	73	3,800	3,850	153	153	153	5,800	5,850	233	233	233
1,850	1,900	75	75	75	3,850	3,900	155	155	155	5,850	5,900	235	235	235
1,900	1,950	77	77	77	3,900	3,950	157	157	157	5,900	5,950	237	237	237
1,950	2,000	79	79	79	3,950	4,000	159	159	159	5,950	6,000	239	239	239
* This c	olumn n	nust also be	used by a	a qualifyin	g widow(	er)						continu	ied on nex	t page

41

\$0 - \$5,999

42 \$6,000 - \$14,999

#### 2000 New York State Tax Table

42	\$6,000	- \$14,999			2000	New	York Stat	е Тах Та	ble					4
If line 35 (taxable income)	•	And y	ou are -		If line 3 (taxable income		And y	ou are -		If line 35 (taxable income)	•	And y	ou are -	
At least	But less than	Single or Married filing separately	Married filing jointly *	Head of a house- hold	At least	But less than	Single or Married filing separately	Married filing jointly *	Head of a house- hold	At least	But less than	Single or Married filing separately	Married filing jointly *	Head of a house- hold
6,0	000	Your New	York State	e tax is:	9,	000	Your New	York Stat	e tax is:	12,0	000	Your New	York State	e tax is:
6,000 6,050 6,100 6,150	6,050 6,100 6,150 6,200	241 243 245 247	241 243 245 247	241 243 245 247	9,000 9,050 9,100 9,150	9,050 9,100 9,150 9,200	366 368 371 373	361 363 365 367	361 363 365 367		12,050 12,100 12,150 12,200	509 511 514 517	481 483 485 487	486 488 491 493
6,200 6,250 6,300 6,350	6,250 6,300 6,350 6,400	249 251 253 255	249 251 253 255	249 251 253 255	9,200 9,250 9,300 9,350	9,250 9,300 9,350 9,400	375 377 380 382	369 371 373 375	369 371 373 375		12,250 12,300 12,350 12,400	519 522 525 527	489 491 493 495	495 497 500 502
6,400 6,450 6,500 6,550	6,450 6,500 6,550 6,600	257 259 261 263	257 259 261 263	257 259 261 263	9,400 9,450 9,500 9,550	9,450 9,500 9,550 9,600	384 386 389 391	377 379 381 383	377 379 381 383	12,500 12,550	12,450 12,500 12,550 12,600	530 532 535 538	497 499 501 503	504 506 509 511
6,600 6,650 6,700 6,750	6,650 6,700 6,750 6,800	265 267 269 271	265 267 269 271	265 267 269 271	9,600 9,650 9,700 9,750	9,650 9,700 9,750 9,800	393 395 398 400	385 387 389 391	385 387 389 391		12,650 12,700 12,750 12,800	540 543 546 548	505 507 509 511	513 515 518 520
6,800 6,850 6,900 6,950	6,850 6,900 6,950 7,000	273 275 277 279	273 275 277 279	273 275 277 279	9,800 9,850 9,900 9,950	9,850 9,900 9,950 10,000	402 404 407 409	393 395 397 399	393 395 397 399	12,800 12,850 12,900 12,950	12,850 12,900 12,950 13,000	551 553 556 559	513 515 517 519	522 524 527 529
7,0	000	Your New	York State	e tax is:	10,	000	Your New	York Stat	e tax is:	13,0	000	Your New	York Stat	e tax is:
7,000 7,050 7,100 7,150	7,050 7,100 7,150 7,200	281 283 285 287	281 283 285 287	281 283 285 287	10,000 10,050 10,100 10,150	10,050 10,100 10,150 10,200	411 413 416 418	401 403 405 407	401 403 405 407	13,000 13,050 13,100 13,150	13,050 13,100 13,150 13,200	561 564 567 570	521 523 525 527	531 533 536 538
7,200 7,250 7,300 7,350	7,250 7,300 7,350 7,400	289 291 293 295	289 291 293 295	289 291 293 295	10,200 10,250 10,300 10,350	10,250 10,300 10,350 10,400	420 422 425 427	409 411 413 415	409 411 413 415	13,200 13,250 13,300 13,350	13,250 13,300 13,350 13,400	573 576 579 582	529 531 533 535	540 542 545 547
7,400 7,450 7,500 7,550	7,450 7,500 7,550 7,600	297 299 301 303	297 299 301 303	297 299 301 303	10,400 10,450 10,500 10,550	10,450 10,500 10,550 10,600	429 431 434 436	417 419 421 423	417 419 421 423	13,400 13,450 13,500 13,550	13,450 13,500 13,550 13,600	585 588 591 594	537 539 541 543	549 551 554 556
7,600 7,650 7,700 7,750	7,650 7,700 7,750 7,800	305 307 309 311	305 307 309 311	305 307 309 311	10,650	10,650 10,700 10,750 10,800	438 440 443 445	425 427 429 431	425 427 429 431	13,600 13,650 13,700 13,750	13,700	597 600 603 606	545 547 549 551	558 560 563 565
7,800 7,850 7,900 7,950	7,850 7,900 7,950 8,000	313 315 317 319	313 315 317 319	313 315 317 319	10,800 10,850 10,900 10,950		447 449 452 454	433 435 437 439	433 435 437 439	13,800 13,850 13,900 13,950	13,900 13,950	609 612 615 618	553 555 557 559	567 569 572 574
8,0	000	Your New	York State	e tax is:	11,	000	Your New	York Stat	e tax is:	14,0	000	Your New	York Stat	e tax is:
8,000 8,050 8,100 8,150	8,050 8,100 8,150 8,200	321 323 326 328	321 323 325 327	321 323 325 327			456 459 462 464	441 443 445 447	441 443 446 448	14,000 14,050 14,100 14,150	14,100 14,150	620 623 626 629	561 563 565 567	576 578 581 583
8,200 8,250 8,300 8,350	8,250 8,300 8,350 8,400	330 332 335 337	329 331 333 335	329 331 333 335		11,250 11,300 11,350 11,400	467 469 472 475	449 451 453 455	450 452 455 457	14,200 14,250 14,300 14,350	14,350	632 635 638 641	569 571 573 575	585 587 590 592
8,400 8,450 8,500 8,550	8,450 8,500 8,550 8,600	339 341 344 346	337 339 341 343	337 339 341 343	11,450 11,500	11,450 11,500 11,550 11,600	477 480 483 485	457 459 461 463	459 461 464 466	14,400 14,450 14,500 14,550	14,550	644 647 650 653	577 579 581 583	594 596 599 601
8,600 8,650 8,700 8,750	8,650 8,700 8,750 8,800	348 350 353 355	345 347 349 351	345 347 349 351	11,700	11,650 11,700 11,750 11,800	488 490 493 496	465 467 469 471	468 470 473 475	14,600 14,650 14,700 14,750	14,750	656 659 662 665	585 587 589 591	603 605 608 610
8,800 8,850 8,900 8,950	8,850 8,900 8,950 9,000	357 359 362 364	353 355 357 359	353 355 357 359	11,900	11,850 11,900 11,950 12,000	498 501 504 506	473 475 477 479	477 479 482 484	14,800 14,850 14,900 14,950	14,950	668 671 674 677	593 595 597 599	612 614 617 619
* This c	olumn n	nust also be	used by	qualifyin	a widow/	or)						continu	ed on nex	t naga

\* This column must also be used by a qualifying widow(er)

continued on next page

4					2000	) New	York Stat	e Tax Ta	ble			\$15,000 - \$	323,999	43
If line 3 (taxable income	•	And y	ou are -		If line 3 (taxable income	÷	And y	ou are -		If line 3 (taxable income	•	And y	ou are -	
At least	But less than	Single or Married filing separately	Married filing jointly *	Head of a house- hold	At least	But less than	Single or Married filing separately	Married filing jointly *	Head of a house- hold	At least	But less than	Single or Married filing separately	Married filing jointly *	Head of a house- hold
15,	000	Your New	York State	e tax is:	18,	000	Your New	York Stat	e tax is:	21,	000	Your New	York Stat	e tax is:
15,000	15,050	679	601	621	18,000	18,050	856	731	785	21,000	21,050	1,043	866	962
15,050	15,100	682	603	624	18,050	18,100	859	733	788	21,050	21,100	1,047	868	965
15,100	15,150	685	605	627	18,100	18,150	862	736	791	21,100	21,150	1,050	871	968
15,150	15,200	688	607	629	18,150	18,200	865	738	794	21,150	21,200	1,053	873	971
15,200	15,250	691	609	632	18,200	18,250	868	740	797	21,200	21,250	1,057	875	974
15,250	15,300	694	611	634	18,250	18,300	871	742	800	21,250	21,300	1,060	877	977
15,300	15,350	697	613	637	18,300	18,350	874	745	803	21,300	21,350	1,064	880	980
15,350	15,400	700	615	640	18,350	18,400	877	747	806	21,350	21,400	1,067	882	983
15,400	15,450	703	617	642	18,400	18,450	880	749	809	21,400	21,450	1,071	884	986
15,450	15,500	706	619	645	18,450	18,500	883	751	812	21,450	21,500	1,074	886	989
15,500	15,550	709	621	648	18,500	18,550	886	754	815	21,500	21,550	1,077	889	992
15,550	15,600	712	623	650	18,550	18,600	889	756	818	21,550	21,600	1,081	891	995
15,600	15,650	715	625	653	18,600	18,650	892	758	821	21,600	21,650	1,084	893	998
15,650	15,700	718	627	655	18,650	18,700	895	760	824	21,650	21,700	1,088	895	1,001
15,700	15,750	721	629	658	18,700	18,750	898	763	827	21,700	21,750	1,091	898	1,004
15,750	15,800	724	631	661	18,750	18,800	901	765	830	21,750	21,800	1,095	900	1,007
15,800	15,850	727	633	663	18,800	18,850	904	767	833	21,800	21,850	1,098	902	1,010
15,850	15,900	730	635	666	18,850	18,900	907	769	836	21,850	21,900	1,101	904	1,013
15,900	15,950	733	637	669	18,900	18,950	910	772	839	21,900	21,950	1,105	907	1,016
15,950	16,000	736	639	671	18,950	19,000	913	774	842	21,950	22,000	1,108	909	1,019
16,	000	Your New	York State	e tax is:	19,	000	Your New	York Stat	e tax is:	22,	000	Your New	York Stat	e tax is:
16,000	16,050	738	641	674	19,000	19,050	915	776	844	22,000	22,050	1,112	911	1,021
16,050	16,100	741	643	676	19,050	19,100	918	778	847	22,050	22,100	1,115	914	1,024
16,100	16,150	744	646	679	19,100	19,150	921	781	850	22,100	22,150	1,119	917	1,027
16,150	16,200	747	648	682	19,150	19,200	924	783	853	22,150	22,200	1,122	919	1,030
16,200	16,250	750	650	684	19,200	19,250	927	785	856	22,200	22,250	1,125	922	1,033
16,250	16,300	753	652	687	19,250	19,300	930	787	859	22,250	22,300	1,129	924	1,036
16,300	16,350	756	655	690	19,300	19,350	933	790	862	22,300	22,350	1,132	927	1,039
16,350	16,400	759	657	692	19,350	19,400	936	792	865	22,350	22,400	1,136	930	1,042
16,400	16,450	762	659	695	19,400	19,450	939	794	868	22,400	22,450	1,139	932	1,045
16,450	16,500	765	661	697	19,450	19,500	942	796	871	22,450	22,500	1,143	935	1,048
16,500	16,550	768	664	700	19,500	19,550	945	799	874	22,500	22,550	1,146	938	1,051
16,550	16,600	771	666	703	19,550	19,600	948	801	877	22,550	22,600	1,149	940	1,054
16,600	16,650	774	668	705	19,600	19,650	951	803	880	22,600	22,650	1,153	943	1,057
16,650	16,700	777	670	708	19,650	19,700	954	805	883	22,650	22,700	1,156	945	1,060
16,700	16,750	780	673	711	19,700	19,750	957	808	886	22,700	22,750	1,160	948	1,063
16,750	16,800	783	675	713	19,750	19,800	960	810	889	22,750	22,800	1,163	951	1,066
16,800	16,850	786	677	716	19,800	19,850	963	812	892	22,800	22,850	1,167	953	1,069
16,850	16,900	789	679	718	19,850	19,900	966	814	895	22,850	22,900	1,170	956	1,072
16,900	16,950	792	682	721	19,900	19,950	969	817	898	22,900	22,950	1,173	959	1,075
16,950	17,000	795	684	724	19,950	20,000	972	819	901	22,950	23,000	1,177	961	1,078
17,	000	Your New	York State	e tax is:	20,	000	Your New	York Stat	e tax is:	23,	000	Your New	York Stat	e tax is:
	17,050	797	686	726	20,000	20,050	975	821	903	23,000	23,050	1,180	964	1,080
	17,100	800	688	729	20,050	20,100	978	823	906	23,050	23,100	1,184	966	1,083
	17,150	803	691	732	20,100	20,150	982	826	909	23,100	23,150	1,187	969	1,086
	17,200	806	693	735	20,150	20,200	985	828	912	23,150	23,200	1,190	972	1,089
17,200	17,250	809	695	738	20,200	20,250	988	830	915	23,200	23,250	1,194	974	1,092
17,250	17,300	812	697	741	20,250	20,300	992	832	918	23,250	23,300	1,197	977	1,095
17,300	17,350	815	700	744	20,300	20,350	995	835	921	23,300	23,350	1,201	980	1,098
17,350	17,400	818	702	747	20,350	20,400	999	837	924	23,350	23,400	1,204	982	1,101
17,400	17,450	821	704	750	20,400	20,450	1,002	839	927	23,400	23,450	1,208	985	1,104
17,450	17,500	824	706	753	20,450	20,500	1,006	841	930	23,450	23,500	1,211	987	1,107
17,500	17,550	827	709	756	20,500	20,550	1,009	844	933	23,500	23,550	1,214	990	1,110
17,550	17,600	830	711	759	20,550	20,600	1,012	846	936	23,550	23,600	1,218	993	1,113
17,600	17,650	833	713	762	20,600	20,650	1,016	848	939	23,600	23,650	1,221	995	1,116
17,650	17,700	836	715	765	20,650	20,700	1,019	850	942	23,650	23,700	1,225	998	1,119
17,700	17,750	839	718	768	20,700	20,750	1,023	853	945	23,700	23,750	1,228	1,001	1,122
17,750	17,800	842	720	771	20,750	20,800	1,026	855	948	23,750	23,800	1,232	1,003	1,125
	17,850	845	722	774	20,800	20,850	1,030	857	951	23,800	23,850	1,235	1,006	1,128
	17,900	848	724	777	20,850	20,900	1,033	859	954	23,850	23,900	1,238	1,008	1,131
	17,950	851	727	780	20,900	20,950	1,036	862	957	23,900	23,950	1,242	1,011	1,134
	18,000	854	729	783	20,950	21,000	1,040	864	960	23,950	24,000	1,245	1,014	1,137
* This c	olumn n	nust also be	used by a	a qualifyin	g widow	(er)						continue	ed on next	t page

44	\$24,	000	- 9	532	,99	9
----	-------	-----	-----	-----	-----	---

#### 

#### 2000 New York State Tax Table

44	\$24,000	) - \$32,999			2000	) New	York Stat	e lax la	ble					<b></b>
If line 3 (taxable income	•	And y	ou are -		If line 3 (taxable income	e	And y	ou are -		If line 3 (taxable income	•	And y	ou are -	
At least	But less than	Single or Married filing separately	Married filing jointly *	Head of a house- hold	At least	But less than	Single or Married filing separately	Married filing jointly *	Head of a house- hold	At least	But less than	Single or Married filing separately	Married filing jointly *	Head of a house- hold
24,	000	Your New	York State	e tax is:	27,	000	Your New	York Stat	e tax is:	30,	000	Your New	York Stat	e tax is:
24,000	24,050	1,249	1,016	1,139	27,000	27,050	1,454	1,180	1,316	30,000	30,050	1,660	1,357	1,494
24,050	24,100	1,252	1,019	1,142	27,050	27,100	1,458	1,183	1,319	30,050	30,100	1,663	1,360	1,497
24,100	24,150	1,256	1,022	1,145	27,100	27,150	1,461	1,186	1,322	30,100	30,150	1,667	1,363	1,501
24,150	24,200	1,259	1,024	1,148	27,150	27,200	1,464	1,189	1,325	30,150	30,200	1,670	1,366	1,504
24,200	24,250	1,262	1,027	1,151	27,200	27,250	1,468	1,192	1,328	30,200	30,250	1,673	1,369	1,507
24,250	24,300	1,266	1,029	1,154	27,250	27,300	1,471	1,195	1,331	30,250	30,300	1,677	1,372	1,511
24,300	24,350	1,269	1,032	1,157	27,300	27,350	1,475	1,198	1,334	30,300	30,350	1,680	1,375	1,514
24,350	24,400	1,273	1,035	1,160	27,350	27,400	1,478	1,201	1,337	30,350	30,400	1,684	1,378	1,518
24,400	24,450	1,276	1,037	1,163	27,400	27,450	1,482	1,204	1,340	30,400	30,450	1,687	1,381	1,521
24,450	24,500	1,280	1,040	1,166	27,450	27,500	1,485	1,207	1,343	30,450	30,500	1,691	1,384	1,525
24,500	24,550	1,283	1,043	1,169	27,500	27,550	1,488	1,210	1,346	30,500	30,550	1,694	1,387	1,528
24,550	24,600	1,286	1,045	1,172	27,550	27,600	1,492	1,213	1,349	30,550	30,600	1,697	1,390	1,531
24,600	24,650	1,290	1,048	1,175	27,600	27,650	1,495	1,216	1,352	30,600	30,650	1,701	1,393	1,535
24,650	24,700	1,293	1,050	1,178	27,650	27,700	1,499	1,219	1,355	30,650	30,700	1,704	1,396	1,538
24,700	24,750	1,297	1,053	1,181	27,700	27,750	1,502	1,222	1,358	30,700	30,750	1,708	1,399	1,542
24,750	24,800	1,300	1,056	1,184	27,750	27,800	1,506	1,225	1,361	30,750	30,800	1,711	1,402	1,545
24,800	24,850	1,304	1,058	1,187	27,800	27,850	1,509	1,228	1,364	30,800	30,850	1,715	1,405	1,549
24,850	24,900	1,307	1,061	1,190	27,850	27,900	1,512	1,231	1,367	30,850	30,900	1,718	1,408	1,552
24,900	24,950	1,310	1,064	1,193	27,900	27,950	1,516	1,234	1,370	30,900	30,950	1,721	1,411	1,555
24,950	25,000	1,314	1,066	1,196	27,950	28,000	1,519	1,237	1,373	30,950	31,000	1,725	1,414	1,559
25,	000	Your New	York State	e tax is:	28,	000	Your New	York Stat	e tax is:	31,	000	Your New	York Stat	e tax is:
25,000	25,050	1,317	1,069	1,198	28,000	28,050	1,523	1,239	1,375	31,000	31,050	1,728	1,416	1,562
25,050	25,100	1,321	1,071	1,201	28,050	28,100	1,526	1,242	1,378	31,050	31,100	1,732	1,419	1,566
25,100	25,150	1,324	1,074	1,204	28,100	28,150	1,530	1,245	1,381	31,100	31,150	1,735	1,422	1,569
25,150	25,200	1,327	1,077	1,207	28,150	28,200	1,533	1,248	1,384	31,150	31,200	1,738	1,425	1,572
25,200	25,250	1,331	1,079	1,210	28,200	28,250	1,536	1,251	1,387	31,200	31,250	1,742	1,428	1,576
25,250	25,300	1,334	1,082	1,213	28,250	28,300	1,540	1,254	1,390	31,250	31,300	1,745	1,431	1,579
25,300	25,350	1,338	1,085	1,216	28,300	28,350	1,543	1,257	1,393	31,300	31,350	1,749	1,434	1,583
25,350	25,400	1,341	1,087	1,219	28,350	28,400	1,547	1,260	1,396	31,350	31,400	1,752	1,437	1,586
25,400	25,450	1,345	1,090	1,222	28,400	28,450	1,550	1,263	1,399	31,400	31,450	1,756	1,440	1,590
25,450	25,500	1,348	1,092	1,225	28,450	28,500	1,554	1,266	1,402	31,450	31,500	1,759	1,443	1,593
25,500	25,550	1,351	1,095	1,228	28,500	28,550	1,557	1,269	1,405	31,500	31,550	1,762	1,446	1,596
25,550	25,600	1,355	1,098	1,231	28,550	28,600	1,560	1,272	1,408	31,550	31,600	1,766	1,449	1,600
25,600	25,650	1,358	1,100	1,234	28,600	28,650	1,564	1,275	1,411	31,600	31,700	1,769	1,452	1,603
25,650	25,700	1,362	1,103	1,237	28,650	28,700	1,567	1,278	1,414	31,650		1,773	1,455	1,607
25,700	25,750	1,365	1,106	1,240	28,700	28,750	1,571	1,281	1,417	31,700		1,776	1,458	1,610
25,750	25,800	1,369	1,108	1,243	28,750	28,800	1,574	1,284	1,420	31,750		1,780	1,461	1,614
25,900	25,850 25,900 25,950 26,000	1,372 1,375 1,379 1,382	1,111 1,113 1,116 1,119	1,246 1,249 1,252 1,255	28,800 28,850 28,900 28,950		1,578 1,581 1,584 1,588	1,287 1,290 1,293 1,296	1,423 1,426 1,429 1,432	31,800 31,850 31,900 31,950		1,783 1,786 1,790 1,793	1,464 1,467 1,470 1,473	1,617 1,620 1,624 1,627
26,	000	Your New	York State	e tax is:	29,	000	Your New	York Stat	e tax is:	32,	000	Your New	York Stat	e tax is:
26,000 26,050 26,100 26,150	26,050 26,100 26,150 26,200	1,386 1,389 1,393 1,396	1,121 1,124 1,127 1,130	1,257 1,260 1,263 1,266	29,050 29,100	29,050 29,100 29,150 29,200	1,591 1,595 1,598 1,601	1,298 1,301 1,304 1,307	1,434 1,437 1,440 1,443	32,000 32,050 32,100 32,150	32,050 32,100 32,150 32,200	1,797 1,800 1,804 1,807	1,475 1,478 1,481 1,484	1,631 1,634 1,638 1,641
26,200	26,250	1,399	1,133	1,269	29,200	29,250	1,605	1,310	1,446	32,200	32,250	1,810	1,487	1,644
26,250	26,300	1,403	1,136	1,272	29,250	29,300	1,608	1,313	1,449	32,250	32,300	1,814	1,490	1,648
26,300	26,350	1,406	1,139	1,275	29,300	29,350	1,612	1,316	1,452	32,300	32,350	1,817	1,493	1,651
26,350	26,400	1,410	1,142	1,278	29,350	29,400	1,615	1,319	1,455	32,350	32,400	1,821	1,496	1,655
26,400	26,450	1,413	1,145	1,281	29,400	29,450	1,619	1,322	1,458	32,400	32,450	1,824	1,499	1,658
26,450	26,500	1,417	1,148	1,284	29,450	29,500	1,622	1,325	1,461	32,450	32,500	1,828	1,502	1,662
26,500	26,550	1,420	1,151	1,287	29,500	29,550	1,625	1,328	1,464	32,500	32,550	1,831	1,505	1,665
26,550	26,600	1,423	1,154	1,290	29,550	29,600	1,629	1,331	1,467	32,550	32,600	1,834	1,508	1,668
26,600	26,650	1,427	1,157	1,293	29,600	29,650	1,632	1,334	1,470	32,600	32,650	1,838	1,511	1,672
26,650	26,700	1,430	1,160	1,296	29,650	29,700	1,636	1,337	1,473	32,650	32,700	1,841	1,514	1,675
26,700	26,750	1,434	1,163	1,299	29,700	29,750	1,639	1,340	1,476	32,700	32,750	1,845	1,517	1,679
26,750	26,800	1,437	1,166	1,302	29,750	29,800	1,643	1,343	1,479	32,750	32,800	1,848	1,520	1,682
	26,850 26,900 26,950 27,000	1,441 1,444 1,447 1,451	1,169 1,172 1,175 1,178	1,305 1,308 1,311 1,314		29,850 29,900 29,950 30,000	1,646 1,649 1,653 1,656	1,346 1,349 1,352 1,355	1,482 1,485 1,488 1,491		32,850 32,900 32,950 33,000	1,852 1,855 1,858 1,862	1,523 1,526 1,529 1,532	1,686 1,689 1,692 1,696
* This c	olumn r	nust also be	used by a	aqualifyin	a widow	(er)						continu	ed on nex	t nage

\* This column must also be used by a qualifying widow(er)

continued on next page

4				2000	) New	York Stat	e Tax Ta	ble			\$33,000 - \$	641,999	45
If line 35 (taxable income) is -	And y	ou are -		If line 3 (taxable income	e	And y	ou are -		If line 3 (taxable income	•	And y	ou are -	
At But least less than	Single or Married filing separately	Married filing jointly *	Head of a house- hold	At least	But less than	Single or Married filing separately	Married filing jointly *	Head of a house- hold	At least	But less than	Single or Married filing separately	Married filing jointly *	Head of a house- hold
33,000	Your New	v York Stat	e tax is:	36,	000	Your New	v York Stat	e tax is:	39,	000	Your New	York Stat	e tax is:
33,000 33,050 33,050 33,100 33,100 33,150 33,150 33,200	1,869 1,872	1,534 1,537 1,540 1,543	1,699 1,703 1,706 1,709	36,000 36,050 36,100 36,150	36,050 36,100 36,150 36,200	2,071 2,074 2,078 2,081	1,711 1,714 1,717 1,720	1,905 1,908 1,912 1,915	39,000 39,050 39,100 39,150	39,050 39,100 39,150 39,200	2,276 2,280 2,283 2,286	1,888 1,891 1,894 1,897	2,110 2,114 2,117 2,120
33,200 33,250 33,250 33,300 33,300 33,350 33,350 33,400	1,882 1,886	1,546 1,549 1,552 1,555	1,713 1,716 1,720 1,723	36,200 36,250 36,300 36,350	36,250 36,300 36,350 36,400	2,084 2,088 2,091 2,095	1,723 1,726 1,729 1,732	1,918 1,922 1,925 1,929	39,200 39,250 39,300 39,350	39,250 39,300 39,350 39,400	2,290 2,293 2,297 2,300	1,900 1,903 1,906 1,909	2,124 2,127 2,131 2,134
33,400 33,450 33,450 33,500 33,500 33,550 33,550 33,600	1,896 1,899 1,903	1,558 1,561 1,564 1,567	1,727 1,730 1,733 1,737	36,400 36,450 36,500 36,550	36,450 36,500 36,550 36,600	2,098 2,102 2,105 2,108	1,735 1,738 1,741 1,744	1,932 1,936 1,939 1,942	39,400 39,450 39,500 39,550	39,450 39,500 39,550 39,600	2,304 2,307 2,310 2,314	1,912 1,915 1,918 1,921	2,138 2,141 2,144 2,148
33,600 33,650 33,650 33,700 33,700 33,750 33,750 33,800	1,910 1,913 1,917	1,570 1,573 1,576 1,579	1,740 1,744 1,747 1,751	36,600 36,650 36,700 36,750	36,650 36,700 36,750 36,800	2,112 2,115 2,119 2,122	1,747 1,750 1,753 1,756	1,946 1,949 1,953 1,956	39,600 39,650 39,700 39,750	39,650 39,700 39,750 39,800	2,317 2,321 2,324 2,328	1,924 1,927 1,930 1,933	2,151 2,155 2,158 2,162
33,800 33,850 33,850 33,900 33,900 33,950 33,950 34,000	1,923 1,927	1,582 1,585 1,588 1,591	1,754 1,757 1,761 1,764	36,800 36,850 36,900 36,950	36,850 36,900 36,950 37,000	2,126 2,129 2,132 2,136	1,759 1,762 1,765 1,768	1,960 1,963 1,966 1,970	39,800 39,850 39,900 39,950	39,850 39,900 39,950 40,000	2,331 2,334 2,338 2,341	1,936 1,939 1,942 1,945	2,165 2,168 2,172 2,175
34,000	Your New	VY York Stat	e tax is:	37,	000	Your New	Vork Stat	e tax is:	40,	000	Your New	York Stat	e tax is:
34,000 34,050 34,050 34,100 34,100 34,150 34,150 34,200	1,937 1,941	1,593 1,596 1,599 1,602	1,768 1,771 1,775 1,778	37,000 37,050 37,100 37,150	37,050 37,100 37,150 37,200	2,139 2,143 2,146 2,149	1,770 1,773 1,776 1,779	1,973 1,977 1,980 1,983	40,000 40,050 40,100 40,150	40,050 40,100 40,150 40,200	2,345 2,348 2,352 2,355	1,948 1,951 1,955 1,958	2,179 2,182 2,186 2,189
34,200 34,250 34,250 34,300 34,300 34,350 34,350 34,400	1,951 1,954	1,605 1,608 1,611 1,614	1,781 1,785 1,788 1,792	37,200 37,250 37,300 37,350	37,250 37,300 37,350 37,400	2,153 2,156 2,160 2,163	1,782 1,785 1,788 1,791	1,987 1,990 1,994 1,997	40,200 40,250 40,300 40,350	40,250 40,300 40,350 40,400	2,358 2,362 2,365 2,369	1,961 1,965 1,968 1,972	2,192 2,196 2,199 2,203
34,400 34,450 34,450 34,500 34,500 34,550 34,550 34,600	1,965 1,968	1,617 1,620 1,623 1,626	1,795 1,799 1,802 1,805	37,400 37,450 37,500 37,550	37,450 37,500 37,550 37,600	2,167 2,170 2,173 2,177	1,794 1,797 1,800 1,803	2,001 2,004 2,007 2,011	40,400 40,450 40,500 40,550	40,450 40,500 40,550 40,600	2,372 2,376 2,379 2,382	1,975 1,979 1,982 1,985	2,206 2,210 2,213 2,216
34,600 34,650 34,650 34,700 34,700 34,750 34,750 34,800	1,978 1,982	1,629 1,632 1,635 1,638	1,809 1,812 1,816 1,819	37,600 37,650 37,700 37,750	37,650 37,700 37,750 37,800	2,180 2,184 2,187 2,191	1,806 1,809 1,812 1,815	2,014 2,018 2,021 2,025	40,600 40,650 40,700 40,750	40,650 40,700 40,750 40,800	2,386 2,389 2,393 2,396	1,989 1,992 1,996 1,999	2,220 2,223 2,227 2,230
34,800 34,850 34,850 34,900 34,900 34,950 34,950 35,000	1,992 1,995	1,641 1,644 1,647 1,650	1,823 1,826 1,829 1,833	37,800 37,850 37,900 37,950	37,850 37,900 37,950 38,000	2,194 2,197 2,201 2,204	1,818 1,821 1,824 1,827	2,028 2,031 2,035 2,038	40,800 40,850 40,900 40,950	40,850 40,900 40,950 41,000	2,400 2,403 2,406 2,410	2,003 2,006 2,009 2,013	2,234 2,237 2,240 2,244
35,000	Your New	v York Stat	e tax is:	38,	000	Your New	VY York Stat	e tax is:	41,	000	Your New	York Stat	e tax is:
35,000 35,050 35,050 35,100 35,100 35,150 35,150 35,200	2,006 2,009	1,652 1,655 1,658 1,661	1,836 1,840 1,843 1,846	38,000 38,050 38,100 38,150	38,050 38,100 38,150 38,200	2,208 2,211 2,215 2,218	1,829 1,832 1,835 1,838	2,042 2,045 2,049 2,052	41,000 41,050 41,100 41,150	41,050 41,100 41,150 41,200	2,413 2,417 2,420 2,423	2,016 2,020 2,023 2,026	2,247 2,251 2,254 2,257
35,200 35,250 35,250 35,300 35,300 35,350 35,350 35,400	2,019 2,023	1,664 1,667 1,670 1,673	1,850 1,853 1,857 1,860	38,200 38,250 38,300 38,350	38,250 38,300 38,350 38,400	2,221 2,225 2,228 2,232	1,841 1,844 1,847 1,850	2,055 2,059 2,062 2,066	41,200 41,250 41,300 41,350	41,250 41,300 41,350 41,400	2,427 2,430 2,434 2,437	2,030 2,033 2,037 2,040	2,261 2,264 2,268 2,271
35,400 35,450 35,450 35,500 35,500 35,550 35,550 35,600	2,033 2,036	1,676 1,679 1,682 1,685	1,864 1,867 1,870 1,874	38,400 38,450 38,500 38,550	38,450 38,500 38,550 38,600	2,235 2,239 2,242 2,245	1,853 1,856 1,859 1,862	2,069 2,073 2,076 2,079	41,400 41,450 41,500 41,550	41,450 41,500 41,550 41,600	2,441 2,444 2,447 2,451	2,044 2,047 2,050 2,054	2,275 2,278 2,281 2,285
35,600 35,650 35,650 35,700 35,700 35,750 35,750 35,800	2,047 2,050	1,688 1,691 1,694 1,697	1,877 1,881 1,884 1,888	38,600 38,650 38,700 38,750	38,650 38,700 38,750 38,800	2,249 2,252 2,256 2,259	1,865 1,868 1,871 1,874	2,083 2,086 2,090 2,093	41,600 41,650 41,700 41,750	41,650 41,700 41,750 41,800	2,454 2,458 2,461 2,465	2,057 2,061 2,064 2,068	2,288 2,292 2,295 2,299
35,800 35,850 35,850 35,900 35,900 35,950 35,950 36,000	2,060 2,064	1,700 1,703 1,706 1,709	1,891 1,894 1,898 1,901	38,800 38,850 38,900 38,950	38,850 38,900 38,950 39,000	2,263 2,266 2,269 2,273	1,877 1,880 1,883 1,886	2,097 2,100 2,103 2,107	41,800 41,850 41,900 41,950	41,850 41,900 41,950 42,000	2,468 2,471 2,475 2,478	2,071 2,074 2,078 2,081	2,302 2,305 2,309 2,312
* This column	must also be	used by a	aqualifyin	a widow	(er)						continue	ed on next	t page

\* This column must also be used by a qualifying widow(er)

46

#### \$42,000 - \$50,999

#### 2000 New York State Tax Table

46	\$42,000	) - \$50,999			2000	New	YORK Stat	e lax la	ble	_				-
If line 3 (taxable income	e	And ye	ou are -		If line 3 (taxable income	•	And y	ou are -		If line 3 (taxable income	•	And y	ou are -	
At least	But less than	Single or Married filing separately	Married filing jointly *	Head of a house- hold	At least	But less than	Single or Married filing separately	Married filing jointly *	Head of a house- hold	At least	But less than	Single or Married filing separately	Married filing jointly *	Head of a house- hold
42,	000	Your New	York State	e tax is:	45,	000	Your New	VYork Stat	e tax is:	48,	000	Your New	York Stat	e tax is:
42,000	42,050	2,482	2,085	2,316	45,000	45,050	2,687	2,290	2,521	48,000	48,050	2,893	2,496	2,727
42,050	42,100	2,485	2,088	2,319	45,050	45,100	2,691	2,294	2,525	48,050	48,100	2,896	2,499	2,730
42,100	42,150	2,489	2,092	2,323	45,100	45,150	2,694	2,297	2,528	48,100	48,150	2,900	2,503	2,734
42,150	42,200	2,492	2,095	2,326	45,150	45,200	2,697	2,300	2,531	48,150	48,200	2,903	2,506	2,737
42,200	42,250	2,495	2,098	2,329	45,200	45,250	2,701	2,304	2,535	48,200	48,250	2,906	2,509	2,740
42,250	42,300	2,499	2,102	2,333	45,250	45,300	2,704	2,307	2,538	48,250	48,300	2,910	2,513	2,744
42,300	42,350	2,502	2,105	2,336	45,300	45,350	2,708	2,311	2,542	48,300	48,350	2,913	2,516	2,747
42,350	42,400	2,506	2,109	2,340	45,350	45,400	2,711	2,314	2,545	48,350	48,400	2,917	2,520	2,751
42,400	42,450	2,509	2,112	2,343	45,400	45,450	2,715	2,318	2,549	48,400	48,450	2,920	2,523	2,754
42,450	42,500	2,513	2,116	2,347	45,450	45,500	2,718	2,321	2,552	48,450	48,500	2,924	2,527	2,758
42,500	42,550	2,516	2,119	2,350	45,500	45,550	2,721	2,324	2,555	48,500	48,550	2,927	2,530	2,761
42,550	42,600	2,519	2,122	2,353	45,550	45,600	2,725	2,328	2,559	48,550	48,600	2,930	2,533	2,764
42,600	42,650	2,523	2,126	2,357	45,600	45,650	2,728	2,331	2,562	48,600	48,650	2,934	2,537	2,768
42,650	42,700	2,526	2,129	2,360	45,650	45,700	2,732	2,335	2,566	48,650	48,700	2,937	2,540	2,771
42,700	42,750	2,530	2,133	2,364	45,700	45,750	2,735	2,338	2,569	48,700	48,750	2,941	2,544	2,775
42,750	42,800	2,533	2,136	2,367	45,750	45,800	2,739	2,342	2,573	48,750	48,800	2,944	2,547	2,778
42,800	42,850	2,537	2,140	2,371	45,800	45,850	2,742	2,345	2,576	48,800	48,850	2,948	2,551	2,782
42,850	42,900	2,540	2,143	2,374	45,850	45,900	2,745	2,348	2,579	48,850	48,900	2,951	2,554	2,785
42,900	42,950	2,543	2,146	2,377	45,900	45,950	2,749	2,352	2,583	48,900	48,950	2,954	2,557	2,788
42,950	43,000	2,547	2,150	2,381	45,950	46,000	2,752	2,355	2,586	48,950	49,000	2,958	2,561	2,792
43,	000	Your New	York State	e tax is:	46,	000	Your New	Vork Stat	e tax is:	49,	000	Your New	York Stat	e tax is:
43,000	43,050	2,550	2,153	2,384	46,000	46,050	2,756	2,359	2,590	49,000	49,050	2,961	2,564	2,795
43,050	43,100	2,554	2,157	2,388	46,050	46,100	2,759	2,362	2,593	49,050	49,100	2,965	2,568	2,799
43,100	43,150	2,557	2,160	2,391	46,100	46,150	2,763	2,366	2,597	49,100	49,150	2,968	2,571	2,802
43,150	43,200	2,560	2,163	2,394	46,150	46,200	2,766	2,369	2,600	49,150	49,200	2,971	2,574	2,805
43,200	43,250	2,564	2,167	2,398	46,200	46,250	2,769	2,372	2,603	49,200	49,250	2,975	2,578	2,809
43,250	43,300	2,567	2,170	2,401	46,250	46,300	2,773	2,376	2,607	49,250	49,300	2,978	2,581	2,812
43,300	43,350	2,571	2,174	2,405	46,300	46,350	2,776	2,379	2,610	49,300	49,350	2,982	2,585	2,816
43,350	43,400	2,574	2,177	2,408	46,350	46,400	2,780	2,383	2,614	49,350	49,400	2,985	2,588	2,819
43,400	43,450	2,578	2,181	2,412	46,400	46,450	2,783	2,386	2,617	49,400	49,450	2,989	2,592	2,823
43,450	43,500	2,581	2,184	2,415	46,450	46,500	2,787	2,390	2,621	49,450	49,500	2,992	2,595	2,826
43,500	43,550	2,584	2,187	2,418	46,500	46,550	2,790	2,393	2,624	49,500	49,550	2,995	2,598	2,829
43,550	43,600	2,588	2,191	2,422	46,550	46,600	2,793	2,396	2,627	49,550	49,600	2,999	2,602	2,833
43,600	43,650	2,591	2,194	2,425	46,600	46,650	2,797	2,400	2,631	49,600	49,650	3,002	2,605	2,836
43,650	43,700	2,595	2,198	2,429	46,650	46,700	2,800	2,403	2,634	49,650	49,700	3,006	2,609	2,840
43,700	43,750	2,598	2,201	2,432	46,700	46,750	2,804	2,407	2,638	49,700	49,750	3,009	2,612	2,843
43,750	43,800	2,602	2,205	2,436	46,750	46,800	2,807	2,410	2,641	49,750	49,800	3,013	2,616	2,847
43,800	43,850	2,605	2,208	2,439	46,800	46,850	2,811	2,414	2,645	49,800	49,850	3,016	2,619	2,850
43,850	43,900	2,608	2,211	2,442	46,850	46,900	2,814	2,417	2,648	49,850	49,900	3,019	2,622	2,853
43,900	43,950	2,612	2,215	2,446	46,900	46,950	2,817	2,420	2,651	49,900	49,950	3,023	2,626	2,857
43,950	44,000	2,615	2,218	2,449	46,950	47,000	2,821	2,424	2,655	49,950	50,000	3,026	2,629	2,860
44,	000	Your New	York State	e tax is:	47,	000	Your New	Vork Stat	e tax is:	<b>50</b> ,	000	Your New	York Stat	e tax is:
44,000	44,050	2,619	2,222	2,453	47,000	47,050	2,824	2,427	2,658	50,000	50,050	3,030	2,633	2,864
44,050	44,100	2,622	2,225	2,456	47,050	47,100	2,828	2,431	2,662	50,050	50,100	3,033	2,636	2,867
44,100	44,150	2,626	2,229	2,460	47,100	47,150	2,831	2,434	2,665	50,100	50,150	3,037	2,640	2,871
44,150	44,200	2,629	2,232	2,463	47,150	47,200	2,834	2,437	2,668	50,150	50,200	3,040	2,643	2,874
44,200	44,250	2,632	2,235	2,466	47,200	47,250	2,838	2,441	2,672	50,200	50,250	3,043	2,646	2,877
44,250	44,300	2,636	2,239	2,470	47,250	47,300	2,841	2,444	2,675	50,250	50,300	3,047	2,650	2,881
44,300	44,350	2,639	2,242	2,473	47,300	47,350	2,845	2,448	2,679	50,300	50,350	3,050	2,653	2,884
44,350	44,400	2,643	2,246	2,477	47,350	47,400	2,848	2,451	2,682	50,350	50,400	3,054	2,657	2,888
44,400	44,450	2,646	2,249	2,480	47,400	47,450	2,852	2,455	2,686	50,400	50,450	3,057	2,660	2,891
44,450	44,500	2,650	2,253	2,484	47,450	47,500	2,855	2,458	2,689	50,450	50,500	3,061	2,664	2,895
44,500	44,550	2,653	2,256	2,487	47,500	47,550	2,858	2,461	2,692	50,500	50,550	3,064	2,667	2,898
44,550	44,600	2,656	2,259	2,490	47,550	47,600	2,862	2,465	2,696	50,550	50,600	3,067	2,670	2,901
44,600	44,650	2,660	2,263	2,494	47,600	47,650	2,865	2,468	2,699	50,600	50,650	3,071	2,674	2,905
44,650	44,700	2,663	2,266	2,497	47,650	47,700	2,869	2,472	2,703	50,650	50,700	3,074	2,677	2,908
44,700	44,750	2,667	2,270	2,501	47,700	47,750	2,872	2,475	2,706	50,700	50,750	3,078	2,681	2,912
44,750	44,800	2,670	2,273	2,504	47,750	47,800	2,876	2,479	2,710	50,750	50,800	3,081	2,684	2,915
44,800	44,850	2,674	2,277	2,508	47,800	47,850	2,879	2,482	2,713	50,800	50,850	3,085	2,688	2,919
44,850	44,900	2,677	2,280	2,511	47,850	47,900	2,882	2,485	2,716	50,850	50,900	3,088	2,691	2,922
44,900	44,950	2,680	2,283	2,514	47,900	47,950	2,886	2,489	2,720	50,900	50,950	3,091	2,694	2,925
44,950	45,000	2,684	2,287	2,518	47,950	48,000	2,889	2,492	2,723	50,950	51,000	3,095	2,698	2,929
* This c	olumn r	nust also be	used by	a qualifyin		(or)						continu	ed on nex	t nago

\* This column must also be used by a qualifying widow(er)

4					2000	) New	York Stat	e Tax Ta	ble			\$51,000 - \$	59,999	47
If line 35 (taxable income)		And y	ou are -		If line 3 (taxable income	÷	And y	ou are -		If line 3 (taxable income	•	And ye	ou are -	
At least	But less than	Single or Married filing separately	Married filing jointly *	Head of a house- hold	At least	But less than	Single or Married filing separately	Married filing jointly *	Head of a house- hold	At least	But less than	Single or Married filing separately	Married filing jointly *	Head of a house- hold
51,0	000	Your New	VY York State	e tax is:	54,	000	Your New	v York Stat	e tax is:	57,	000	Your New	York State	e tax is:
51,000	51,050	3,098	2,701	2,932	54,000	54,050	3,304	2,907	3,138	57,000	57,050	3,509	3,112	3,343
51,050	51,100	3,102	2,705	2,936	54,050	54,100	3,307	2,910	3,141	57,050	57,100	3,513	3,116	3,347
51,100	51,150	3,105	2,708	2,939	54,100	54,150	3,311	2,914	3,145	57,100	57,150	3,516	3,119	3,350
51,150	51,200	3,108	2,711	2,942	54,150	54,200	3,314	2,917	3,148	57,150	57,200	3,519	3,122	3,353
51,200	51,250	3,112	2,715	2,946	54,200	54,250	3,317	2,920	3,151	57,200	57,250	3,523	3,126	3,357
51,250	51,300	3,115	2,718	2,949	54,250	54,300	3,321	2,924	3,155	57,250	57,300	3,526	3,129	3,360
51,300	51,350	3,119	2,722	2,953	54,300	54,350	3,324	2,927	3,158	57,300	57,350	3,530	3,133	3,364
51,350	51,400	3,122	2,725	2,956	54,350	54,400	3,328	2,931	3,162	57,350	57,400	3,533	3,136	3,367
51,400	51,450	3,126	2,729	2,960	54,400	54,450	3,331	2,934	3,165	57,400	57,450	3,537	3,140	3,371
51,450	51,500	3,129	2,732	2,963	54,450	54,500	3,335	2,938	3,169	57,450	57,500	3,540	3,143	3,374
51,500	51,550	3,132	2,735	2,966	54,500	54,550	3,338	2,941	3,172	57,500	57,550	3,543	3,146	3,377
51,550	51,600	3,136	2,739	2,970	54,550	54,600	3,341	2,944	3,175	57,550	57,600	3,547	3,150	3,381
51,600	51,650	3,139	2,742	2,973	54,600	54,650	3,345	2,948	3,179	57,600	57,650	3,550	3,153	3,384
51,650	51,700	3,143	2,746	2,977	54,650	54,700	3,348	2,951	3,182	57,650	57,700	3,554	3,157	3,388
51,700	51,750	3,146	2,749	2,980	54,700	54,750	3,352	2,955	3,186	57,700	57,750	3,557	3,160	3,391
51,750	51,800	3,150	2,753	2,984	54,750	54,800	3,355	2,958	3,189	57,750	57,800	3,561	3,164	3,395
51,800	51,850	3,153	2,756	2,987	54,800	54,850	3,359	2,962	3,193	57,800	57,850	3,564	3,167	3,398
51,850	51,900	3,156	2,759	2,990	54,850	54,900	3,362	2,965	3,196	57,850	57,900	3,567	3,170	3,401
51,900	51,950	3,160	2,763	2,994	54,900	54,950	3,365	2,968	3,199	57,900	57,950	3,571	3,174	3,405
51,950	52,000	3,163	2,766	2,997	54,950	55,000	3,369	2,972	3,203	57,950	58,000	3,574	3,177	3,408
52,0	000	Your New	VY York State	e tax is:	55	,000	Your New	Vork Stat	e tax is:	58,	000	Your New	York State	e tax is:
52,000	52,050	3,167	2,770	3,001	55,000	55,050	3,372	2,975	3,206	58,000	58,050	3,578	3,181	3,412
52,050	52,100	3,170	2,773	3,004	55,050	55,100	3,376	2,979	3,210	58,050	58,100	3,581	3,184	3,415
52,100	52,150	3,174	2,777	3,008	55,100	55,150	3,379	2,982	3,213	58,100	58,150	3,585	3,188	3,419
52,150	52,200	3,177	2,780	3,011	55,150	55,200	3,382	2,985	3,216	58,150	58,200	3,588	3,191	3,422
52,200	52,250	3,180	2,783	3,014	55,200	55,250	3,386	2,989	3,220	58,200	58,250	3,591	3,194	3,425
52,250	52,300	3,184	2,787	3,018	55,250	55,300	3,389	2,992	3,223	58,250	58,300	3,595	3,198	3,429
52,300	52,350	3,187	2,790	3,021	55,300	55,350	3,393	2,996	3,227	58,300	58,350	3,598	3,201	3,432
52,350	52,400	3,191	2,794	3,025	55,350	55,400	3,396	2,999	3,230	58,350	58,400	3,602	3,205	3,436
52,400	52,450	3,194	2,797	3,028	55,400	55,450	3,400	3,003	3,234	58,400	58,450	3,605	3,208	3,439
52,450	52,500	3,198	2,801	3,032	55,450	55,500	3,403	3,006	3,237	58,450	58,500	3,609	3,212	3,443
52,500	52,550	3,201	2,804	3,035	55,500	55,550	3,406	3,009	3,240	58,500	58,550	3,612	3,215	3,446
52,550	52,600	3,204	2,807	3,038	55,550	55,600	3,410	3,013	3,244	58,550	58,600	3,615	3,218	3,449
52,600	52,650	3,208	2,811	3,042	55,600	55,650	3,413	3,016	3,247	58,600	58,650	3,619	3,222	3,453
52,650	52,700	3,211	2,814	3,045	55,650	55,700	3,417	3,020	3,251	58,650	58,700	3,622	3,225	3,456
52,700	52,750	3,215	2,818	3,049	55,700	55,750	3,420	3,023	3,254	58,700	58,750	3,626	3,229	3,460
52,750	52,800	3,218	2,821	3,052	55,750	55,800	3,424	3,027	3,258	58,750	58,800	3,629	3,232	3,463
52,850	52,850	3,222	2,825	3,056	55,800	55,850	3,427	3,030	3,261	58,800	58,850	3,633	3,236	3,467
	52,900	3,225	2,828	3,059	55,850	55,900	3,430	3,033	3,264	58,850	58,900	3,636	3,239	3,470
	52,950	3,228	2,831	3,062	55,900	55,950	3,434	3,037	3,268	58,900	58,950	3,639	3,242	3,473
	53,000	3,232	2,835	3,066	55,950	56,000	3,437	3,040	3,271	58,950	59,000	3,643	3,246	3,477
53,0	000	Your New	Vork State	e tax is:	<b>56</b> ,	000	Your New	Vork Stat	e tax is:	<b>59</b> ,	000	Your New	York State	e tax is:
53,000	53,050	3,235	2,838	3,069	56,000	56,050	3,441	3,044	3,275	59,000	59,050	3,646	3,249	3,480
53,050	53,100	3,239	2,842	3,073	56,050	56,100	3,444	3,047	3,278	59,050	59,100	3,650	3,253	3,484
53,100	53,150	3,242	2,845	3,076	56,100	56,150	3,448	3,051	3,282	59,100	59,150	3,653	3,256	3,487
53,150	53,200	3,245	2,848	3,079	56,150	56,200	3,451	3,054	3,285	59,150	59,200	3,656	3,259	3,490
53,200	53,250	3,249	2,852	3,083	56,200	56,250	3,454	3,057	3,288	59,200	59,250	3,660	3,263	3,494
53,250	53,300	3,252	2,855	3,086	56,250	56,300	3,458	3,061	3,292	59,250	59,300	3,663	3,266	3,497
53,300	53,350	3,256	2,859	3,090	56,300	56,350	3,461	3,064	3,295	59,300	59,350	3,667	3,270	3,501
53,350	53,400	3,259	2,862	3,093	56,350	56,400	3,465	3,068	3,299	59,350	59,400	3,670	3,273	3,504
53,400	53,450	3,263	2,866	3,097	56,400	56,450	3,468	3,071	3,302	59,400	59,450	3,674	3,277	3,508
53,450	53,500	3,266	2,869	3,100	56,450	56,500	3,472	3,075	3,306	59,450	59,500	3,677	3,280	3,511
53,500	53,550	3,269	2,872	3,103	56,500	56,550	3,475	3,078	3,309	59,500	59,550	3,680	3,283	3,514
53,550	53,600	3,273	2,876	3,107	56,550	56,600	3,478	3,081	3,312	59,550	59,600	3,684	3,287	3,518
53,600	53,650	3,276	2,879	3,110	56,600	56,650	3,482	3,085	3,316	59,600	59,650	3,687	3,290	3,521
53,650	53,700	3,280	2,883	3,114	56,650	56,700	3,485	3,088	3,319	59,650	59,700	3,691	3,294	3,525
53,700	53,750	3,283	2,886	3,117	56,700	56,750	3,489	3,092	3,323	59,700	59,750	3,694	3,297	3,528
53,750	53,800	3,287	2,890	3,121	56,750	56,800	3,492	3,095	3,326	59,750	59,800	3,698	3,301	3,532
53,800	53,850	3,290	2,893	3,124	56,800	56,850	3,496	3,099	3,330	59,800	59,850	3,701	3,304	3,535
53,850	53,900	3,293	2,896	3,127	56,850	56,900	3,499	3,102	3,333	59,850	59,900	3,704	3,307	3,538
53,900	53,950	3,297	2,900	3,131	56,900	56,950	3,502	3,105	3,336	59,900	59,950	3,708	3,311	3,542
53,950	54,000	3,300	2,903	3,134	56,950	57,000	3,506	3,109	3,340	59,950	60,000	3,711	3,314	3,545
* This c	olumn n	nust also be	e used by a	a qualifyir	g widow	(er)						continue	ed on next	t page

48	\$60,0	00 +			2000	) New	York Stat	e Tax Ta	ble				4
If line 35 (taxable income)	•	And y	ou are -		If line 3 (taxable income	e	And y	ou are -		If line 35 (taxable income) is -	And y	ou are -	
At least	But less than	Single or Married filing separately	Married filing jointly *	Head of a house- hold	At least	But less than	Single or Married filing separately	Married filing jointly *	Head of a house- hold	At But least less than	Single or Married filing separately	Married filing jointly *	Head of a house- hold
60,0	000	Your New	York State	e tax is:	62,	000	Your New	VYork Stat	e tax is:	64,000	Your New	VY York Stat	e tax is:
60,000 60,050 60,100 60,150	60,050 60,100 60,150 60,200	3,715 3,718 3,722 3,725	3,318 3,321 3,325 3,328	3,549 3,552 3,556 3,559	62,050 62,100	62,050 62,100 62,150 62,200	3,852 3,855 3,859 3,862	3,455 3,458 3,462 3,465	3,686 3,689 3,693 3,696	64,000 64,050 64,050 64,100 64,100 64,150 64,150 64,200	<b>)</b> 3,992 <b>)</b> 3,996	3,592 3,595 3,599 3,602	3,823 3,826 3,830 3,833
60,200 60,250 60,300 60,350	60,250 60,300 60,350 60,400	3,728 3,732 3,735 3,739	3,331 3,335 3,338 3,342	3,562 3,566 3,569 3,573	62,200 62,250 62,300 62,350	62,250 62,300 62,350 62,400	3,865 3,869 3,872 3,876	3,468 3,472 3,475 3,479	3,699 3,703 3,706 3,710	64,200 64,250 64,250 64,300 64,300 64,350 64,350 64,400	<b>0</b> 4,006 4,009	3,605 3,609 3,612 3,616	3,836 3,840 3,843 3,847
60,400 60,450 60,500 60,550	60,450 60,500 60,550 60,600	3,742 3,746 3,749 3,752	3,345 3,349 3,352 3,355	3,576 3,580 3,583 3,586	62,400 62,450 62,500 62,550	62,450 62,500 62,550 62,600	3,879 3,883 3,886 3,889	3,482 3,486 3,489 3,492	3,713 3,717 3,720 3,723	64,400 64,450 64,450 64,50 64,500 64,550 64,550 64,600	<b>0</b> 4,020 4,023	3,619 3,623 3,626 3,629	3,850 3,854 3,857 3,860
60,600 60,650 60,700 60,750	60,650 60,700 60,750 60,800	3,756 3,759 3,763 3,766	3,359 3,362 3,366 3,369	3,590 3,593 3,597 3,600		62,650 62,700 62,750 62,800	3,893 3,896 3,900 3,903	3,496 3,499 3,503 3,506	3,727 3,730 3,734 3,737	64,600 64,650 64,650 64,700 64,700 64,750 64,750 64,800	<b>4</b> ,033 <b>4</b> ,037	3,633 3,636 3,640 3,643	3,864 3,867 3,871 3,874
60,800 60,850 60,900 60,950	60,850 60,900 60,950 61,000	3,770 3,773 3,776 3,780	3,373 3,376 3,379 3,383	3,604 3,607 3,610 3,614	62,800 62,850 62,900 62,950	62,850 62,900 62,950 63,000	3,907 3,910 3,913 3,917	3,510 3,513 3,516 3,520	3,741 3,744 3,747 3,751	64,800 64,850 64,850 64,900 64,900 64,950 64,950 65,000	<b>0</b> 4,047 <b>4</b> ,050	3,647 3,650 3,653 3,657	3,878 3,881 3,884 3,888
61,0	000	Your New	York State	e tax is:	63,	000	Your New	VY York Stat	e tax is:	\$65,000 or r	nore** u	ise schedu	le below:
61,000 61,050 61,100 61,150	61,050 61,100 61,150 61,200	3,783 3,787 3,790 3,793	3,386 3,390 3,393 3,396	3,617 3,621 3,624 3,627		63,050 63,100 63,150 63,200	3,920 3,924 3,927 3,930	3,523 3,527 3,530 3,533	3,754 3,758 3,761 3,764	If you are:	Your New Y	ork State	tax is:
61,200 61,250 61,300 61,350	61,250 61,300 61,350 61,400	3,797 3,800 3,804 3,807	3,400 3,403 3,407 3,410	3,631 3,634 3,638 3,641	63,250 63,300	63,250 63,300 63,350 63,400	3,934 3,937 3,941 3,944	3,537 3,540 3,544 3,547	3,768 3,771 3,775 3,778	Single or	\$4,056 plus 6.85% (.068 amount ove	85) of	
61,400 61,450 61,500 61,550	61,550	3,811 3,814 3,817 3,821	3,414 3,417 3,420 3,424	3,645 3,648 3,651 3,655	63,400 63,450 63,500 63,550		3,948 3,951 3,954 3,958	3,551 3,554 3,557 3,561	3,782 3,785 3,788 3,792	Married filing separately			
61,600 61,650 61,700 61,750	61,650 61,700 61,750	3,824 3,828 3,831 3,835	3,427 3,431 3,434 3,438	3,658 3,662 3,665 3,669	63,600 63,650 63,700	63,650 63,700 63,750 63,800	3,961 3,965 3,968 3,972	3,564 3,568 3,571 3,575	3,795 3,799 3,802 3,806	Married filing jointly *	\$3,659 plus 6.85% (.068 amount ove	85) of	
61,800 61,850 61,900 61,950	61,900 61,950 62,000	3,838 3,841 3,845 3,848	3,441 3,444 3,448 3,451	3,672 3,675 3,679 3,682	63,850 63,900 63,950	63,950 64,000	3,975 3,978 3,982 3,985	3,578 3,581 3,585 3,588	3,809 3,812 3,816 3,819	Head of a Household	\$3,890 plus 6.85% (.068 amount ove	85) of r \$65,000	
* This c	olumn r	nust also be	e used by a	a qualifyir	ng widow	(er)				gross income than \$100,00	t: If your New (line 31 of Fo 0, and your tax	rm IT-203) i kable incom	is more e

gross income (line 31 of Form IT-203) is more than \$100,000, and your taxable income (line 35 of Form IT-203) is \$65,000 or more, compute your New York State tax from the schedule above, transfer the amount to "Tax computation worksheet 1," line 4, on page 26 and complete the worksheet.

If your New York adjusted gross income is more than \$100,000, and your taxable income is less than \$65,000, find your New York State tax from the tax table (pages 41 through 48), transfer the amount to "Tax computation worksheet 1," line 4 on page 26 and complete the worksheet.

If your New York adjusted gross income is more than \$150,000, compute your New York State tax by completing "Tax computation worksheet 2" on page 26; do not use the state tax table or the schedule above.

## Instructions for Form IT-215, Claim for Earned Income Credit

## General information

### Who qualifies

To qualify for the New York State earned income credit you must:

- have claimed the federal earned income credit for tax year 2000; and
- file (or have filed) a New York State return for 2000.

If you are a resident or part-year resident, you may qualify for a refund of any earned income credit in excess of your New York State tax liability. Nonresidents **do not** qualify for a refund of the New York State earned income credit.

#### How to claim the credit

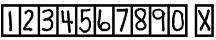
In order to claim the New York State earned income credit you must:

- complete Form IT-215 using the information from your federal return, worksheets, and, if applicable, the federal return's federal earned income credit line instructions; or
- if you file the IT-100 return, complete the *Claim for earned income credit for IT-100 filers* on the back of the return.

### Filling in your claim form

Form IT-215 for 2000 has been designed to let us use the latest scanning and image-processing equipment. Rectangular boxes and white entry areas have been printed on the form to guide you in making your handwritten entries. This will enable our scanning equipment to read your return more accurately and let us process it more efficiently. Please spend a moment reviewing the method below for making your entries:

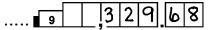
- Please keep your name and address entries within the spaces provided. For example, your first name and middle initial should not go past the vertical line separating them from your last name, and your last name should start to the right of the vertical line. Similarly, your mailing address, ZIP code, etc., should be kept within the boxes provided.
- Please print (using a blue or black ballpoint pen; no pencils, please) or type all "X" marks and money amounts in the boxes or spaces provided.
- Do not use dollar signs, commas, decimal points, dashes or any other punctuation marks or symbols.
- Write your numerals like this:



Carefully enter your money amounts so that the whole **dollar amount** ends in the box immediately to the **left** of the cents decimal and the **cents amount** starts in the box immediately to the **right** of the cents decimal.

- Make your money amount entries in the
- boxes allowing one numeral for each area.

*Example:* If your entry for line 9 is \$329.68, your money field entry should look like:



 Leave blank any spaces and boxes that do not apply to you.

## Line instructions for

### all filers

All resident, nonresident, and part-year resident filers complete lines 1 through 18 as applicable. (Form IT-100 filers - Do not file Form IT-215 unless you have already filed your Form IT-100 for 2000.)

All part-year resident filers must also complete lines 19 through 27.

Line 1 — You must have claimed the federal earned income credit for 2000 in order to claim the New York State earned income credit.

**Line 2** — You cannot claim the New York State earned income credit if your investment income is more than \$2,400. For most people, investment income is the total amount of:

- taxable interest (from line 8a of federal Form 1040 or 1040A);
- tax-exempt interest (from line 8b of federal Form 1040 or 1040A);
- ordinary dividends income (from line 9 of federal Form 1040 or 1040A); and
- capital gain net income from line 13 of Form 1040 (if more than zero).

For additional information on what qualifies as investment income, see **federal** Publication 596, *Earned Income Credit*.

Line 3 — File Form IT-215 with your original 2000 New York State income tax return. If you have already filed your original return, you may file Form IT-215 by itself. If you haven't previously filed your income tax return for this year, you **must** file one with this claim.

Line 4 — If you filed federal schedule EIC, be sure to list the name, relationship, number of months the child lived with you, social security number and year of birth for the **same** children you claimed on the federal schedule.

**Caution:** To be eligible to claim the New York State earned income credit, you must provide a correct and valid social security number (SSN) for each child listed on line 4.

If you have applied for a social security number by filing federal Form SS-5 with the Social Security Administration, but you have not received it by the April 16, 2001 (April 17, 2001 if you file your federal return at the IRS Service Center in Andover, Mass.), filing deadline, you can either:

- File Form IT-370 requesting an automatic extension of time to file until August 15, 2001. (This extension does not give you any extra time to pay any tax owed. You should pay any New York taxes you expect to owe to avoid interest or penalty charges. For more information, see Form IT-370, *Application for Automatic Extension of Time* to File for Individuals.) or
- File your return on time without claiming the earned income credit and do not attach Form IT-215. After receiving the SSN, file Form IT-215 and claim the credit.

Be sure to place an **X** in the box under the heading *Full-time student* if your child was born before 1982 and was a full-time student under 24. Place an **X** in this box **only** if you put a checkmark in the *yes* box on your 2000 federal Schedule EIC, line 4a.

Be sure to place an **X** in the box under the heading *Person with disability* if your child was born before 1982 and was permanently disabled during any part of 2000. Place an **X** in this box **only** if you put a checkmark in the **Yes** box on your 2000 federal schedule EIC, line 4b.

If you have checked the box *Person with disability*, and your qualifying person is 24 years of age or older, you must attach a letter from a doctor stating that the person is disabled. When we receive a letter from your qualifying person's doctor stating that your qualifying person is, by definition, permanently and totally disabled, we will keep that statement on file, and you will not have to provide this information again.

Line 6 — This amount can be found on the appropriate line of the **federal** return you filed.

Line 8 — If you received a taxable scholarship or fellowship that was not reported on a federal Form W-2, or if you were paid an amount as an inmate in a penal institution for work, enter the amount from your federal Form 1040 instructions for lines 60a and 60b, earned income credit computation step 7, item 3 (subtract line.)

Line 9 — Business income or loss, applies only to federal Form 1040 filers. Enter the amount of business income or loss from your federal Form 1040 instructions, Earned Income Credit Worksheet B, line 4a. Do not use a minus sign or brackets to show a loss. Check the appropriate box on line 9 to indicate if the amount reported is a profit or a loss. Be sure to enter your Employer Identification Number (EIN) for your business. If you have income or loss from more than one business, enter the EIN representing your primary business activity. If your primary business activity doesn't have an EIN, use your social security number.

Line 10 — If you are filing New York State Form IT-200, IT-201, or IT-203, you must enter your federal modified adjusted gross income (FMAGI) from the line instructions for the earned income credit for the federal form you filed.

- 1040 filers Form 1040 lines 60a and 60b instructions, *Step 6, Box A*
- 1040A filers Form 1040A lines 37a and 38b instructions, *Step 6, Box A*
- 1040EZ filers Form 1040EZ lines 8a and 8b instructions.

If you elected to have the Internal Revenue Service figure your federal earned income credit for you, you must figure your federal modified adjusted gross income using either:

- federal Publication 596, Earned Income Credit, or
   the Ecderal modified adjusted grass
- the Federal modified adjusted gross income worksheet provided on the back page of these instructions (even if you are requesting the Tax Department to compute your New York State earned income credit for you).

Federal modified adjusted gross income for most Form IT-200, IT-201 or IT-203 filers is the same as federal adjusted gross income. Federal adjusted gross income is the amount reported on Form IT-200, line 8, Form IT-201, line 18 or Form IT-203, line 18, *Federal Amount* column. But if you had tax exempt interest, a nontaxable distribution from a pension, annuity, or individual retirement arrangement (IRA), unless rolled over into a similar type of plan during the period allowed for rollovers, or you filed federal Schedule(s) C, C-EZ, D, E, or F, you must use the following worksheet to compute your federal modified adjusted gross income.

	Federal modified adjusted gross income worksheet	
1.		
1.	Enter your federal adjusted gross income from Form 1040, line 33 or federal Form 1040A, line 19	.1
2.	Enter any tax exempt interest from federal Form 1040 or 1040A, line 8b, or Form 1040EZ, line 2 (amount shown left of dollar amount boxes and identified as tax exempt interest "TEI").	. 2
3.	Enter any nontaxable distributions from a pension, annuity, or IRA, unless rolled into a similar type of plan during the period allowed for rollovers, included in the amount reported on federal Form 1040 lines, 15a and 16a, or federal Form 1040A, lines 11a and 12a.	. 3
4.	Enter any net capital loss claimed on federal Form 1040, Schedule D, line 18.	. 4
5.	Enter any net loss from an estate or trust claimed on federal Form 1040 Schedule E, line 36.	.5
6.	Enter any royalty loss included on federal Form 1040 Schedule E, line 26.	.6
7.	Enter any net business loss from federal Form 1040, Schedule C, line 317	
8.	Enter any net farm loss from federal Form 1040, Schedule F, line 36	_
9.	Enter any loss determined by combining any rental real estate income or loss included in federal Schedule E, line 26, any partnership or S corporation income or loss claimed on federal Schedule E, line 31, and net farm rental income or loss from federal Schedule E, line 39.	
	Note: Do not take into account items which are attributable to a trade or business which consists of performance of services by the taxpayer as an employee9	_
10.	Add lines 7, 8, and 9 10	
11.	Multiply line 10 by 75% (.75)	
12.	Add lines 1 through 6 and line 11	12
inco	s is your federal modified adjusted ome. Transfer this amount to Form • 10.	

Line 11 — This amount can be found on the appropriate line of your **federal** return. However, if you owe the federal alternative minimum tax, enter the amount of the federal earned income credit, as originally computed in the *EIC Worksheet* in your federal instructions **before** any reduction for the alternative minimum tax.

Line 12 — For 2000, the New York State earned income credit is 22.5% (.225) of the federal earned income credit reduced by any household credit allowed. The rate has already been filled in for you.

Line 13 — This amount represents your earned income credit **before** it has been reduced by the amount of household credit allowed. **IT-100 filers stop**; the Tax Department will compute your earned income credit for you.

Lines 14 - 16 — Form IT-200 filers, continue with line 14. Form IT-201 or IT-203 filers, complete Worksheet A on the back of the form. Then continue with line 14.

Line 17 — If you are attaching this claim to your original 2000 New York State income tax return and you answered *No* at line 3:

For filing status 1, 2, 4, or 5

- Residents Transfer the line 17 amount to Form IT-200, line 35, or Form IT-201, line 57.
- Nonresidents Transfer the line 17 amount to Form IT-203, line 41.
- Part-year residents Transfer the line 17 amount to Form IT-203, line 41 and continue on line 19.

### For filing status ③, Married filing separate return

 The line 17 amount represents both spouses' combined (total) earned income credit. You must complete line 18 and indicate the amount of line 17 that you are claiming.

If you have previously filed your 2000 New York State income tax return and you answered *Yes* at line 3:

For filing status 1, 2, 4, or 5

• Residents, nonresidents, and part-year residents - mail your completed Form IT-215 to: STATE PROCESSING CENTER

PO BOX 61000 ALBANY NY 12261-0001

### For filing status ③, Married filing separate return

• The line 17 amount represents both spouses' combined (total) earned income credit. You must complete line 18 and indicate the amount of line 17 that you are claiming.

Line 18 — Complete this line only if your filing status is ③, *Married filing separate return.* 

If you are attaching this claim to your original return and answered *No* at line 3, show the portion of line 17 that you are claiming as your share of the earned income credit and follow the appropriate instructions below. Remember, while the credit can be split in any manner you and your spouse agree to, the combined amount of both spouses' credits cannot be more than the amount on line 17.

- Residents Transfer the line 18 amount to Form IT-200, line 35, or Form IT-201, line 57.
- Nonresidents Transfer the line 18 amount to Form IT-203, line 41.
- Part-year Residents Transfer the line 18 amount to Form IT-203, line 41 and continue on line 19.

If you have already filed your 2000 New York State income tax return and answered *Yes* at line 3:

 Residents, nonresidents, and part-year residents - Mail your completed Form IT-215 to:

STATE PROCESSING CENTER PO BOX 61000 ALBANY NY 12261-0001

#### Need help? See the back cover of these instructions

#### Part-year residents only

Lines 19 through 27 need to be completed only by part-year residents claiming the earned income credit who are filing, or have previously filed, Form IT-203, *Nonresident and Part-Year Resident Income Tax Return*, for this year. The amounts for these lines can be found on the appropriate lines of the IT-203 or IT-203-B, *Other New York State and City of New York Taxes and Tax Credits*, or their instructions.

The earned income credit must first reduce your tax liability to zero before the remaining excess earned income credit is eligible to be refunded. The amount to be refunded will be based on the ratio of resident period income to the combined income from both the resident and nonresident periods.

Line 26 — Divide line 24 by line 25 and carry the result to four decimal places. (Do not enter more than 100% (1.0000) even if your actual result is more than 100%.) If the result is zero percent (0%), you have no remaining excess earned income credit available to be refunded. Do not complete line 27.

Line 27 — If line 26 is greater than 0%, multiply line 23 by line 26. If you answered *No* at line 3, transfer the line 27 amount to Form IT-203-B, line 45 and attach Form IT-215 to your Form IT-203. This amount represents the refundable portion of your part-year resident earned income credit.

If you have previously filed your 2000 New York State income tax return and you answered *Yes* at line 3, mail your completed Form IT-215 to:

STATE PROCESSING CENTER PO BOX 61000 ALBANY NY 12261-0001

A paid preparer must also sign your return.

If you pay someone to prepare your return, the paid preparer must also sign and fill in the other blanks in the paid preparer's area of your return. A person who prepares your return and does not charge you should not fill in the paid preparer's area.

#### Private delivery services

If you choose, you may use a private delivery service, instead of the U.S. Postal Service, to file your return. However, if, at a later date, you need to establish the date you filed your return, you cannot use the date recorded by a private delivery service **unless** you used a delivery service that has been designated by the U.S. Secretary of the Treasury or the Commissioner of Taxation and Finance. (Currently designated delivery services are listed in Publication 55, *Designated Private Delivery Services*. See *Need help?* below for information on ordering forms and publications.)

#### TNeed help?

Tax information: 1 800 225-5829 Forms and publications: 1 800 462-8100 Refund status: Access our website or call 1 800 443-3200;

- if electronically filed 1 800 353-0708;
- direct deposit refunds: 1 800 321-3213
- From outside the U.S. and outside Canada: (518) 485-6800

Fax-on-demand forms: 1 800 748-3676 Internet access: http://www.tax.state.ny.us

Hearing and speech impaired (telecommunications device for the

deaf (TDD) callers only): 1 800 634-2110

### Instructions for Form IT-216, Claim for Child and Dependent Care Credit

#### **General information**

The New York State child and dependent care credit is a minimum of 20% and as much as 110% of the federal credit, depending on the amount of your New York adjusted gross income.

#### Who qualifies

If you **qualify** to claim the federal child and dependent care credit, you can **claim** the New York State credit (whether you actually claim the federal credit or not).

If you did not file federal Form 2441, or federal Form 1040A, Schedule 2 you can still claim the New York State child and dependent care credit on Form IT-216 if **all five** of the following apply.

- 1. Your filing status is *Single, Head of household, Qualifying widow(er) with dependent child, or Married filing jointly.* However, see special rule for *Married persons filing separate federal and NYS returns* below.
- 2. The care was provided so you (and your spouse, if you were married) could work or look for work. However, if you did not find a job and have no earned income for the year, you cannot take the credit. If your spouse was a student or disabled, see the line 7 instructions on page 3.
- You (and your spouse, if you were married) paid over half the cost of keeping up your home. The cost includes rent, mortgage interest, real estate taxes, utilities, home repairs, and food eaten at home.
- 4. You and your child (or other qualifying person(s) for whom the care was provided) lived in the same home.
- The person who provided the care was not your spouse or a person whom you can claim as a dependent. If your child provided the care, he or she must have been age 19 or older by the end of 2000.

## Married persons filing separate federal and New York State returns

If your filing status is married filing separately and **all** of the following apply, you are considered unmarried for purposes of figuring the child and dependent care credit.

- You lived apart from your spouse during the last 6 months of 2000, **and**
- the qualifying person lived in your home more than half of 2000, and
- you provided over half the cost of keeping up your home.

If you meet **all** the requirements to be treated as unmarried and meet items 2 through 5 above, you may claim the credit. If you do not meet all the requirements to be treated as unmarried, you **cannot** claim the credit.

#### Married persons filing joint federal returns, but required to file separate New York returns

If you and your spouse file jointly for federal purposes, but are required to file separate New York returns because one spouse is a resident and the other spouse is either a nonresident or part-year resident, you may still claim the credit. However, the credit must be claimed on the return of the spouse with the lower taxable income (computed without regard to such credit).

## Married persons not required to file a federal return

If you and your spouse are not required to file a federal income tax return, the New York State child and dependent care credit is allowed only if you file a joint New York State tax return (Form IT-100, IT-200, IT-201, or IT-203).

#### How to claim the credit

In addition to the above federal requirements, to claim the New York State child and dependent care credit you must:

- file (or have filed) a New York State return for 2000,
- report the required information about the care provider on line 2 of Form IT-216, and
- complete Form IT-216.

### Important terms

#### Qualifying person(s)

A qualifying person is:

- Any child **under age 13** whom you can claim as a dependent (but see *Exception for children of divorced or separated parents* below). If the child turned 13 during the year, the child is a qualifying person for the part of the year he or she was under age 13.
- Your disabled spouse who is not able to care for himself or herself.
- Any disabled person not able to care for himself or herself whom you can claim as a dependent for federal purposes (or could claim as a dependent for federal purposes, except that the person had gross income of \$2,800 or more). If this person is your child, see *Exception for children of divorced or separated parents* below. To find out who is a dependent, see the instructions for federal Form 1040 or 1040A, line 6c.

**Caution:** To be a qualifying person, the person **must** have shared the same home with you in 2000.

#### Exception for children of divorced or separated parents

If you were divorced, legally separated, or lived apart from your spouse during the last 6 months of 2000, you may be able to take the credit even if your child is not your dependent. If your child is not your dependent, he or she is a qualifying person only if **all five** of the following **federal** requirements apply to you:

- You had custody of the child for a longer time in 2000 than the other parent. For the definition of custody, see federal Publication 501, *Exemptions, Standard Deduction, and Filing Information.*
- 2. One or both of the parents provided over half of the child's support in 2000.
- 3. One or both of the parents had custody of the child for more than half of 2000.
- The child was under age 13 or was disabled and could not care for himself or herself.
- 5. The other parent claims the child as a dependent because
  - as the custodial parent, you signed federal Form 8332, Release of Claim to Exemption for Child of Divorced or Separated Parents, or a similar statement agreeing not to claim the child's exemption for 2000, or
  - your divorce decree or written agreement went into effect before 1985 and it states that the other parent can claim the child as a dependent, and the other parent gave at least \$600 for the child's support in 2000. This rule does not apply if your decree or agreement was changed after 1984 to say that the other parent cannot claim the child as a dependent.

#### **Qualified expenses**

These include amounts paid for household services and care of the qualifying person(s) while you worked or looked for work. Child support payments are **not** qualified expenses. Also, expenses reimbursed by a state social service agency are **not** qualified expenses unless you included the reimbursement in your income.

#### Household services

These are services needed to care for the qualifying person as well as to run the home. They include, for example, the services of a cook, maid, babysitter, housekeeper, or cleaning person if the services were partly for the care of the qualifying person(s). Do not include services of a chauffeur or gardener.

You may also include your share of the employment taxes paid on wages for qualifying child and dependent care services.

#### Care of the qualifying person

Care includes the cost of services for the qualifying person's well-being and protection. It does not include the cost of clothing or entertainment.

You may include the cost of care provided outside your home for your dependent under age 13 or any other qualifying person(s) who regularly spends at least 8 hours a day in your home. If the care was provided by a dependent care center, the center must meet all applicable state and local regulations. A *dependent care center* is a place that provides care for more than six persons (other than persons who live there) and receives a fee, payment, or grant for providing services for any of those persons, even if the center is not run for profit.

You may include amounts paid for food and schooling **only** if these items are part of the total care and cannot be separated from the total cost. But **do not** include the cost of schooling for a child in the first grade or above. Also, **do not** include any expenses for sending your child to an overnight camp.

#### Prior year's expenses

If you had qualified expenses for 1999 that you didn't pay until 2000, you may be able to claim these qualified expenses and increase the amount of credit you can take in 2000. For more information, see *Amount of Credit* in **federal** Publication 503, *Child and Dependent* \_ *Care Expenses.* Also see the instructions for line 11 on the next page.

#### **Earned income**

Generally, this is your wages, salaries, tips, and other employee compensation. This is usually the amount shown on federal Form 1040, line 7. But earned income does not include a scholarship or fellowship grant if you did not get a wage and tax statement (federal Form W-2) for it.

Earned income does include certain nontaxable earned income, such as meals and lodging provided for the convenience of your employer. For more information, see federal Publication 503, *Child and Dependent Care Expenses.* However, including nontaxable earned income will only give you a larger credit if your other earned income (and your spouse's other earned income if filing a joint return) is less than the qualified expenses entered on line 5 of Form IT-216.

If you were a statutory employee and are filing Schedule C or C-EZ with your federal return to report income and expenses as a statutory employee, earned income also includes the amount from line 1 of that Schedule C or C-EZ.

If you were self-employed, earned income also includes the amount shown on federal Schedule SE, line 3, minus any deduction you claim on federal Form 1040, line 27. If you use either optional method to figure self-employment tax, subtract any deduction you claim on federal Form 1040, line 27, from the total of the amounts on federal Schedule SE, Section B, lines 3 and 4b, to figure your earned income.

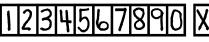
**Note:** You must reduce your earned income by any loss from self-employment.

If you are **filing a joint federal return,** disregard community property laws. If your spouse died in 2000 and had no earned income, see federal Publication 503. If your spouse was a student or disabled in 2000, see the line 7 instructions on the next page.

#### Filling in your claim form

Form IT-216 is designed to let us use the latest scanning and image-processing equipment. Rectangular boxes have been printed on the form to guide you in making your handwritten entries. This will enable our scanning equipment to read your return more accurately and let us process it more efficiently. Please spend a moment reviewing the method below for making your entries:

- Please keep your name and address entries within the spaces provided. For example, your first name and middle initial should not go past the vertical line separating them from your last name, and your last name should start to the right of the vertical line. Similarly, your mailing address, ZIP code, etc., should be kept within the boxes provided.
- Please print (using a blue or black ballpoint pen; no pencils, please) or type all "X" marks and money amounts in the boxes or spaces provided.
- Do not use dollar signs, commas, decimal points, dashes or any other punctuation marks or symbols.
- Write your numerals like this:



- Carefully enter your money amounts so that the whole dollar amount ends in the box immediately to the left of the cents decimal and the cents amount starts in the box immediately to the right of the cents decimal.
- Make your money amount entries in the boxes, allowing one numeral for each area.

*Example:* If your entry for line 5 is \$3,525.50, your money field entry should look like this:

|--|

 Leave blank any spaces and boxes that do not apply to you.

#### Line instructions (for all filers)

All filers complete lines 1 through 14 as applicable. (Form IT-100 filers - Do not file Form IT-216 unless you have already filed your Form IT-100 for 2000 and did not claim the child and dependent care credit on it.)

#### Line 1

File Form IT-216 with your original 2000 New York State income tax return. If you have already filed your original return, you may file Form IT-216 by itself. If you haven't previously filed your income tax return for this year, you **must** file one with this claim.

#### Line 2

Complete columns (A) through (D) for each person or organization that provided the care. If you have more than two providers, list the information on a separate sheet. You can use federal Form W-10, *Dependent Care Provider's Identification and Certification*, or any other source listed in its instructions to get the information from the care provider. If

you do not give correct or complete information, your credit may be disallowed unless you can show you used due diligence (a serious and earnest effort) in trying to get the required information.

You can show **due diligence** to get the information by keeping in your records a federal Form W-10 completed by the care provider. Or you may keep one of the other sources of information listed in the instructions for Form W-10. If the provider does not give you the information, complete the entries you can on line 2 of Form IT-216. For example, enter the provider's name and address. Write *See Attached* in the columns for which you do not have the information. Then, attach an explanation to your Form IT-216 indicating that the care provider did not give you the information you requested.

#### Columns (A) and (B)

Enter the care provider's name and address. If you were covered by your employer's dependent care plan and your employer furnished the care (either at your workplace or by hiring a care provider), enter your employer's name in column (A). Next, write **See wage and tax statement** in column (B). Then leave columns (C) and (D) blank. If your employer paid a third party (not hired by your employer) on your behalf to provide the care, you must give information on the third party in columns (A) through (D).

#### Column (C)

If the care provider is an individual, enter his or her social security number (SSN). Otherwise, enter the provider's employer identification number (EIN). If the provider is a tax-exempt organization, write *Tax-Exempt* in column (C).

#### Column (D)

Enter the total amount you **actually paid** in 2000 to the care provider. Also, include amounts your employer paid to a third party on your behalf. It does not matter when the expenses were incurred. Do not reduce this amount by any reimbursement you received.

#### Line 3

List the name, qualified expenses paid in 2000, social security number and year of birth for the qualifying person(s) for whom you are claiming the New York State child and dependent care credit.

**Caution:** To be eligible to claim the New York State child and dependent care credit, you must provide a correct and valid social security number (SSN) for each person listed on your tax return. If the Internal Revenue Service (IRS) has issued you an individual taxpayer identification number (ITIN) because either you or a qualifying person claimed on Form IT-216 is a resident or nonresident alien, enter this ITIN in place of the social security number.

If you have applied for a social security number by filing federal Form SS-5 with the Social Security Administration **or** you have applied for an ITIN by filing federal Form W-7 with the IRS, but you have not received your SSN or ITIN by the April 16, 2001, filing deadline (April 17, 2001, if you are required to file your federal return at the IRS Service Center in Andover, Mass.), you can either:

- File IT-370 requesting an automatic extension of time to file until August 15, 2001. (This extension does not give you any extra time to pay any tax owed. You should pay any New York taxes you expect to owe to avoid interest or penalty charges. For more information, see Form IT-370, Application for Automatic Extension of Time to File for Individuals.)
- File your return on time without claiming the child and dependent care credit and do not attach Form IT-216. After receiving the SSN, file Form IT-216 and claim the credit.

Also be sure to place an **X** in the box under the heading *Person with disability*, if the qualifying person had a disability and was incapable of caring for himself or herself during 2000. If you have checked the box *Person with disability* and your qualifying person is 13 years of age or older, you must attach a letter from a doctor stating that the person is disabled. When we receive a letter from your qualifying person's doctor stating that your qualifying person is, by definition, permanently and totally disabled, we will keep that statement on file, and you will not have to provide this information again.

#### Line 5

Using the filing description below that fits you, enter the amount of your qualified expenses as instructed.

- If you filed federal Form 2441 or federal Form 1040A, Schedule 2 to claim the federal child and dependent care credit, enter on Form IT-216, line 5, the line 3 amount from federal Form 2441, or federal Form 1040A, Schedule 3.
- If you filed Form 2441 or federal Form 1040A, Schedule 2 only to complete Part III because you have dependent care benefits reported in box 10 of your federal Form W-2, enter on Form IT-216, line 5, the amount from line e of *Worksheet 1* below.
- If you did not file federal Form 2441 or federal Form 1040A, Schedule 2 but are completing Form IT-216 to claim the New York State child and dependent care credit, enter the amount of qualifying expenses you incurred and paid in 2000.
   Do not include the following expenses on line 5:
  - Qualified expenses you incurred in 2000 but did not pay until 2001. However, next year you may be able to use these expenses to increase your 2001 credit.
  - 2. Qualified expenses you incurred in 1999 but did not pay until 2000. If you had prior year expenses you did not pay until 2000, see the instructions for line 11 below.

#### \_ Worksheet 1 \_

Enter the amount of a. qualified expenses you incurred and paid in 2000. Do not include on this line any excluded benefits shown on federal Form 2441, line 18 or federal Form 1040A, Schedule 2, line 18 ..... b. Enter \$2,400 (\$4,800 if two or more qualifying persons) ..... Enter the amount from C. federal Form 2441, line 18 or federal Form 1040A, Schedule 2, line 18 ..... d. Subtract line c from line b. If zero or less, stop. You cannot take the credit. Exception: If you paid prior year (1999) expenses in 2000, see the line 11 instructions below ..... d \_ e. Enter the smaller of line a or line d here and on Form IT-216, line 5 ..... e.

For more information, see *Qualified expenses* on the front page.

#### Line 6

Enter **only your** earned income on line 6 (do not include your spouse's). For more information, see *Earned income* on the previous page.

#### Line 7

If you are filing your return using filing status ②, *Married filing joint return*, enter **only your spouse's** earned income on line 7. If you are using any other filing status, enter the amount from line 6 on line 7.

#### Spouse who was a student or

**disabled** — Your spouse was a **student** if he or she was enrolled as a full-time student at a school during any 5 months of 2000. Your spouse was **disabled** if he or she was not capable of self-care. Figure your spouse's earned income on a monthly basis.

For each month or part of a month your spouse was a student or was disabled, he or she is considered to have worked and earned income. His or her other earned income for each month is considered to be at least \$200 (\$400 if more than one qualifying person was cared for in 2000). If your spouse also worked during that month, use the higher of \$200 (or \$400) or his or her actual earned income for that month. If, in the same month, both you and your spouse were either students or disabled, this rule applies to only one of you for that month.

For any month that your spouse was not disabled or a student, use your spouse's actual earned income if he or she worked during the month.

#### Line 8

Enter the smallest of line 5, 6, or 7. Federal limitations require you to use the lesser of qualified expenses, your earned income, or your spouse's earned income (if applicable) in the computation of the federal credit.

#### Page 3 of Instructions for Form IT-216 53

#### Line 9

Enter your federal adjusted gross income from federal Form 1040-A, line 20, or federal Form 1040, line 34.

#### Line 10

Enter on line 10 the appropriate decimal amount for your federal adjusted gross income shown on line 9. If you filed a federal joint tax return, but were allowed to file as *Married filing separately* for New York State income tax purposes, enter the decimal amount shown on the next page that applies to the amount shown on your federal return as federal adjusted gross income.

#### Line 11

This is your eligible federal child and dependent care credit. If you claimed the child and dependent care credit on your federal return, the amount shown on Form IT-216, line 11, should be the same as the amount shown on federal Form 2441, line 9, or federal Form 1040A, Schedule 2, line 9, before any federal limitation.

If you had qualified expenses for 1999 that you didn't pay until 2000, you may be able to claim these qualified expenses and increase the amount of credit you can take in 2000. If you can take a credit for 1999 expenses paid in 2000, write **PYE** and the amount of the credit you are claiming for prior year expenses on the dotted line next to line 11. Also include this amount in the line 11 amount box. Attach a statement showing how you figured the credit for 1999 expenses.

#### Line 12

Transfer the amount from line 11 to line 12 and complete the remainder of Form IT-216.

#### Line 13

For 2000, the New York State child and dependent care credit is a minimum of 20% and as much as 110% of the federal credit, depending on the amount of your New York adjusted gross income. Enter in the space provided your New York adjusted gross income using the following:

- Form IT-200 filers amount from line e of Worksheet 2 below.
- Form IT-201 filers amount from line 31 of Form IT-201.
- Form IT-203 filers amount from line 31 of Form IT-203.

### Worksheet 2 (for IT-200 filers only)

a.	Enter the amount from Form IT-200, line 11 a
b.	Enter the amount from Form IT-200, line 12 b.
c.	Enter the amount from Form IT-200, line 13 c.
d.	Add lines b and c d.
e.	Subtract line d from line a. Enter this amount here and on Form IT-216, in the New York adjusted gross income space

Use the table on the next page to determine the decimal to be entered on line 13.

If your New York adjusted gross income is -				If your New York adjusted gross income is -				If your New York adjusted gross income is -				If your New York adjusted gross income is -			
Over		But not over	Enter on line 13	Over		But not over	Enter on line 13	Over		But not over	Enter on line 13	Over		But not over	Enter on line 13
\$	-	25,000*	1.100	32,400	-	32,600	1.050	40,000	-	50,000	1.000	57,400	-	57,600	0.600
25,000	-	25,200	1.099	32,600	-	32,800	1.049	50,000	-	50,200	0.995	57,600	-	57,800	0.589
25,200	-	25,400	1.098	32,800	-	33,000	1.047	50,200	-	50,400	0.984	57,800		58,000	0.579
25,400	-	25,600	1.097	33,000	-	33,200	1.046	50,400	-	50,600	0.973	58,000	-	58,200	0.568
25,600	-	25,800	1.095	33,200	-	33,400	1.045	50,600	-	50,800	0.963	58,200		58,400	0.557
25,800	-	26,000	1.094	33,400	-	33,600	1.043	50,800	-	51,000	0.952	58,400	-	58,600	0.547
26,000	-	26,200	1.093	33,600	-	33,800	1.042	51,000	• -	51,200	0.941	58,600	-	58,800	0.536
26,200	-	26,400	1.091	33,800	-	34,000	1.041	51,200	-	51,400	0.931	58,800	-	59,000	0.525
26,400	-	26,600	1.090	34,000	-	34,200	1.039	51,400	-	51,600	0.920	59,000	-	59,200	0.515
26,600	-	26,800	1.089	34,200	-	34,400	1.038	51,600	=	51,800	0.909	59,200	-	59,400	0.504
26,800	-	27,000	1.087	34,400	-	34,600	1.037	51,800	-	52,000	0.899	59,400	-	59,600	0.493
27,000	-	27,200	1.086	34,600	-	34,800	1.035	52,000	-	52,200	0.888	59,600		59,800	0.483
27,200	-	27,400	1.085	34,800	-	35,000	1.034	52,200	-	52,400	0.877	59,800	-	60,000	0.472
27,400	-	27,600	1.083	35,000	-	35,200	1.033	52,400	-	52,600	0.867	60,000	-	60,200	0.461
27,600	-	27,800	1.082	35,200	-	35,400	1.031	52,600	-	52,800	0.856	60,200	-	60,400	0.451
27,800	-	28,000	1.081	35,400	-	35,600	1.030	52,800	-	53,000	0.845	60,400	-	60,600	0.440
28,000	-	28,200	1.079	35,600	-	35,800	1.029	53,000	-	53,200	0.835	60,600	-	60,800	0.429
28,200	-	28,400	1.078	35,800	-	36,000	1.027	53,200	-	53,400	0.824	60,800	-	61,000	0.419
28,400	-	28,600	1.077	36,000	-	36,200	1.026	53,400	-	53,600	0.813	61,000	-	61,200	0.408
28,600	-	28,800	1.075	36,200	-	36,400	1.025	53,600	-	53,800	0.803	61,200	-	61,400	0.397
28,800	-	29,000	1.074	36,400	-	36,600	1.023	53,800	-	54,000	0.792	61,400	-	61,600	0.387
29,000	•	29,200	1.073	36,600	-	36,800	1.022	54,000	-	54,200	0.781	61,600	-	61,800	0.376
29,200	-	29,400	1.071	36,800	-	37,000	1.021	54,200	-	54,400	0.771	61,800	-	62,000	0.365
29,400	-	29,600	1.070	37,000	-	37,200	1.019	54,400	-	54,600	0.760	62,000		62,200	0.355
29,600	-	29,800	1.069	37,200	-	37,400	1.018	54,600	-	54,800	0.749	62,200	~	62,400	0.344
29,800	-	30,000	1.067	37,400	-	37,600	1.017	54,800	-	55,000	0.739	62,400	-	62,600	0.333
30,000	-	30,200	1.066	37,600	-	37,800	1.015	55,000	-	55,200	0.728	62,600	-	62,800	0.323
30,200	-	30,400	1.065	37,800	-	38,000	1.014	55,200	-	55,400	0.717	62,800	-	63,000	0.312
30,400	-	30,600	1.063	38,000	-	38,200	1.013	55,400	-	55,600	0.707	63,000	-	63,200	0.301
30,600	-	30,800	1.062	38,200	-	38,400	1.011	55,600	-	55,800	0.696	63,200	-	63,400	0.291
30,800	-	31,000	1.061	38,400	-	38,600	1.010	55,800	-	56,000	0.685	63,400	-	63,600	0.280
31,000	-	31,200	1.059	38,600	-	38,800	1.009	56,000		56,200	0.675	63,600	-	63,800	0.269
31,200	-	31,400	1.058	38,800	-	39,000	1.007	56,200	-	56,400	0.664	63,800	-	64,000	0.259
31,400	-	31,600	1.057	39,000	-	39,200	1.006	56,400	-	56,600	0.653	64,000	-	64,200	0.248
31,600	-	31,800	1.055	39,200	-	39,400	1.005	56,600	-	56,800	0.643	64,200	-	64,400	0.237
31,800	-	32,000	1.054	39,400	-	39,600	1.003	56,800	-	57,000	0.632	64,400	-	64,600	0.227
32,000	-	32,200	1.053	39,600	-	39,800	1.002	57,000	-	57,200	0.621	64,600	-	64,800	0.216
32,200	-	32,400	1.051	39,800	-	40,000	1.001	57,200	-	57,400	0.611	64,800	-	65,000	0.205
						-						65,000		No Limit	0.200

New York State child and dependent care credit limitation table

\*This may be any amount up to \$25,000, including zero or a negative amount.

**Line 14** — If you are attaching this claim to your original 2000 New York State income tax return and you answered *No* at line 1:

- **Residents** Transfer the line 14 amount to Form IT-200, line 34, or Form IT-201, line 56.
- Nonresidents Transfer the line 14 amount to Form IT-203, line 39.
- Part-year residents Transfer the line 14 amount to Form IT-203, line 39 and continue on line 15 of Form IT-216.

If you pay someone to prepare your return, the paid preparer must also sign and fill in the other blanks in the paid preparer's area of your return. A person who prepares your return and does not charge you should not fill in the paid preparer's area.

#### Where to file

If you have previously filed your 2000 New York State income tax return and you answered *Yes* at line 1: mail your completed form to: State Processing Center, PO Box 61000, Albany NY 12261-0001.

#### Private delivery services

If you choose, you may use a private delivery service, instead of the U.S. Postal Service, to file your return. However, if, at a later date, you need to establish the date you filed your return, you cannot use the date recorded by a private delivery service **unless** you used a delivery service that has been designated by the U.S. Secretary of the Treasury or the Commissioner of Taxation and Finance. (Currently designated delivery services are listed in Publication 55, *Designated Private Delivery Services*. See *Need help*? on the back page of Form IT-216 for information on ordering forms and publications.) If you use **any** private delivery service, whether it is a designated service or not, address your return to: **State Processing Center**, **431C Broadway, Albany NY 12204-4836**.

## Line instructions for part-year residents only (lines 15-22)

Lines 15 through 22 need to be completed only by part-year residents claiming the New York State child and dependent care credit who are filing, or have previously filed, Form IT-203, *Nonresident and Part-Year Resident Income Tax Return*, for 2000. The amounts for these lines can be found on the appropriate lines of Form IT-203 or Form IT-203-B, *Other New York State and City of New York Taxes and Tax Credits*, or the instructions for Form IT-203. The New York State child and dependent care credit must first reduce your tax liability to zero before the remaining excess is eligible to be refunded. The amount to be refunded will be based on the ratio of resident period income to the combined income from both the resident and nonresident periods.

Line 21– Divide line 19 by line 20 and carry the result to four decimal places. Do not enter more than 100% (1.0000) even if your actual result is more than 100%. If the result is zero percent (0%), you have no remaining excess child care credit available to be refunded. Do not complete line 22.

Line 22 – If line 21 is greater than 0%, multiply line 18 by line 21 and enter the result on line 22. If you answered *No* at line 1, transfer the line 22 amount to Form IT-203-B, line 44 and attach Form IT-216 to your Form IT-203. This amount represents the refundable portion of your part-year resident child and dependent care credit.

See *Where to file* and *Private delivery services* above.



#### School districts and code numbers

If you were a part-year resident of New York State, use this list to find the name and code number of the public school district located in the county where you were last a New York State resident. (If you were also a part-year resident of New York City, look for your listing after Nassau County.) Enter the school district name and code number at the top of the front of your return in the spaces provided. If you do not know the name of your school district, contact your nearest public school to your New York State home.

Caution: You must enter your school district and code number even if you were absent temporarily, if the school your children attended was not in your school district, or if you had no children attending school. School aid may be affected if the school district or code number is not correct.

#### School district name School district code number

#### Albany

Albany 005 Berne-Knox-Westerlo 050 Bethlehem 051 Cairo-Durham 076 Cohoes 122 Duanesburg 153 Green Island 236 Greenville 240 Guilderland 246 Maplewood (Colonie) 371 Menands 388 Middleburgh 393 Mohonasen-Draper (Rotterdam) 402 Niskayuna 439 North Colonie 443 Ravena-Coeymans-Selkirk 524 Schalmont (Rotterdam) 568 Schoharie 572 South Colonie 595 Voorheesville 660 Watervliet 674

#### Allegany

Alfred Almond 010 Andover 017 Arkport 021 Belfast 044 Bolivar-Richburg 054 Canaseraga 083 Cuba-Rushford 138 Fillmore 192 Friendship 209 Genesee Valley (Angelica-Belmont) 018 Greenwood 242 Hinsdale 27 Keshequa (Dalton-Nunda) 320 Letchworth (Gainesville) 339 Pioneer (Yorkshire) 498 Portville 512 Scio 575 Wellsville 683 Whitesville 702

#### **Broome**

Afton 003 Bainbridge Guilford 031 Binghamton 053 Chenango Forks 107 Chenango Valley 108 Cincinnatus 113 Deposit 146 Greene 238 Harpursville 259 Johnson City 313 Maine Endwell 364 Marathon 372 Newark Valley 432 South Mountain-Hickory 720 Susquehanna Valley 627 Union-Endicott 651 Vestal 658 Whitney Point 703 Windsor 710

#### Cattaraugus

Allegany-Limestone 011 Cattaraugus-Little Valley 094

#### School district code number Cattaraugus (Cont'd)

School district name

Cuba-Rushford 138 Ellicottville 181 Forestville 198 Franklinville 205 Frewsburg 208 Gowanda 230 Griffith Institute (Springville) 244 Hinsdale 277 Olean 462 Pine Valley (South Dayton) 497 Pioneer (Yorkshire) 498 Portville 512 Randolph 522 Randolph Academy 723 Salamanca 556 West Valley 690

#### Cayuga

Auburn 025 Cato Meridian 092 Groton 245 Hannibal 257 Homer 281 Jordan Elbridge 315 Moravia 407 Oswego 472 Port Byron 507 Red Creek 525 Skaneateles 588 Southern Cayuga 609 Union Springs 650 Weedsport 681

#### Chautaugua

Bemus Point 048 Brocton 067 Cassadaga Valley 091 Chautauqua Lake (Mayville) 104 Clymer 119 Dunkirk 155 Falconer 189 Forestville 198 Fredonia 206 Frewsburg 208 Gowanda 230 Jamestown 306 Panama 479 Pine Valley (South Dayton) 497 Randolph 522 Ripley 536 Sherman 583 Silver Creek 587 Southwestern at Jamestown 611 Westfield 692

#### Chemung

Corning 132 Elmira 182 Elmira Heights 183 Horseheads 287 Newfield 436 Odessa Montour 460 Spencer Van Etten 613 Watkins Glen 675 Waverly 676

#### School district name School district code number Chenango

Afton 003 Bainbridge Guilford 031 Brookfield 070 Chenango Forks 107 Cincinnatus 113 De Ruyter 141 Gilbertsville-Mt. Upton 222 Greene 238 Harpursville 259 Norwich 455 Otselic Valley (Georgetown-South Otselic) 606 Oxford 475 Sherburne-Earlville 582 Sidney 586 Unadilla Valley (New Berlin-South New Berlin) 422 Whitney Point 703

#### Clinton

Ausable Valley (Keeseville) 026 Beekmantown 043 Chateaugay 102 Chazy 105 N. Eastern Clinton 418 Northern Adirondack 453 Peru 492 Plattsburgh 503 Saranac (Dannemora) 560 Saranac Lake 561

#### Columbia

Chatham 103 East Greenbush 158 Germantown 221 Hudson 289 Kinderhook (Ichabod Crane) 294 New Lebanon 426 Pine Plains 496 Red Hook 526 Schodack 571 Taconic Hills (Copake) 632 Webutuck (Northeast) 680 Cortland

Cincinnatus 113 Cortland 134 De Ruyter 141 Devolution 141 Dryden 152 Fabius-Pompey 187 Greene 238 Groton 245 Homer 281 Marathon 372 McGraw 385 Newark Valley 432 Tully 646 Whitney Point 703

#### Delaware

Andes 016 Bainbridge Guilford 031 Charlotte Valley 101 Delhi 144 Deposit 146 Downsville 150 Franklin 203 Gilboa Conesville 223 Hancock 256 Jefferson 310 Livingston Manor 349

### School district code number

#### **Delaware (Cont'd)**

School district name

Margaretville 375 Oneonta 464 Roscoe 545 Roxbury 547 Sidney 586 South Kortright 601 Stamford 620 Sullivan West (Delaware Valley-Jeff Youngsville-Narrowsburg) 143 Unatego (Otego-Unadilla) 649 Walton 663 Worcester 711

#### **Dutchess**

Arlington 022 Beacon 040 Carmel 089 Dover Union Free 149 Haldane (Philipstown) 249 Hyde Park 293 Millbrook 396 Pawling 483 Pine Plains 496 Poughkeepsie 514 Red Hook 526 Rhinebeck 531 Spackenkill 612 Taconic Hills (Copake) 632 Wappingers Falls 665 Webutuck (Northeast) 680

#### Erie

Akron 004 Alden 007 Amherst 719 Attica 024 Buffalo 073 Cheektowaga 106 Cheektowaga-Maryvale 378 Cheektowaga-Sloan 589 Clarence 114 Cleveland Hill 115 Depew 145 East Aurora 156 Eden 171 Frontier 210 Gowanda 230 Grand Island 232 Griffith Institute (Springville) 244 Hamburg 251 Holland 278 Iroquois 300 Kenmore-Town of Tonawanda 319 Lackawanna 326 Lake-Shore (Evans-Brant) 330 Lancaster 332 Maryvale (Cheektowaga) 378 North Collins 442 Orchard Park 468 Pioneer (Yorkshire) 498 Silver Creek 587 Sloan (Cheektowaga) 589 Sweet Home 628 Tonawanda (City of) 638 West Seneca 689 Williamsville 706

Albany - Erie

#### 56

Essex - Nassau

### School districts and code numbers



#### School district name School district code number

#### Essex

Ausable Valley (Keeseville) 026 Crown Point 137 Elizabethtown-Lewis 179 Keene 317 Lake Placid 328 Minerva 399 Moriah 408 Newcomb 434 Putnam 517 Saranac Lake 561 Schroon Lake 573 Ticonderoga 636 Westport 696 Willsboro 707

#### Franklin

Ausable Valley (Keeseville) 026 Brasher Falls (St. Lawrence) 058 Brushton Moira 072 Chateaugay 102 Malone 365 Northern Adirondack 453 Salmon River 558 Saranac Lake 561 St. Regis Falls 619 Tupper Lake 647

#### **Fulton**

Amsterdam 015 Broadalbin-Perth 065 Dolgeville 148 Edinburg 173 Fonda Fultonville 197 Fort Plain 201 Galway 212 Gloversville 227 Johnstown 314 Mayfield 383 Northville 454 Oppenheim Ephratah 467 St. Johnsville 618 Wheelerville 698

#### Genesee

Akron 004 Albion 006 Alden 007 Alexander 008 Attica 024 Batavia 036 Brockport 066 Byron Bergen 075 Caledonia Mumford 077 Elba 177 Le Roy 338 Medina 387 Oakfield Alabama 458 Pavilion 482 Pembroke 487 Royalton Hartland 548 Wyoming 714

#### Greene

Cairo-Durham 076 Catskill 093 Coxsackie Athens 135 Gilboa Conesville 223 Greenville 240 Hunter Tannersville 291 Margaretville 375 Onteora 466 Ravena-Coeymans-Selkirk 524 Windham-Ashland-Jewett 709

#### School district name School district code number

#### Hamilton

Indian Lake 296 Inlet 298 Lake Pleasant 329 Long Lake 354 Northville 454 Piseco (Morehouse) 499 Poland 506 Raquette Lake 523 Wells 682

#### Herkimer

Adirondack (Boonville) 002 Cherry Valley-Springfield 616 Dolgeville 148 Fort Plain 201 Frankfort-Schuyler 202 Herkimer 268 Holland Patent 279 Ilion 295 Little Falls 346 Mohawk 401 Mount Markham (Bridgewater-W. Winfield) 412 New Hartford 424 Oppenheim Ephratah 467 Owen D. Young (Hornesville) 474 Poland 506 Remsen 528 Richfield Springs 533 Sauquoit Valley 564 St. Johnsville 618 Town of Webb 639 West Canada Valley 685 Whitesboro 701

#### Jefferson

Alexandria Bay (Alexandria) 009 Belleville-Henderson 045 Carthage 090 Copenhagen 129 General Brown 217 Gouverneur 229 Hammond (Alexandria Common) 253 Indian River 297 La Fargeville 324 Lyme 356 Sackets Harbor (Hounsfield) 288 Sandy Creek 559 South Jefferson 600 Thousand Islands 634 Watertown 672

#### Lewis

Adirondack (Boonville) 002 Beaver River 041 Camden 079 Carthage 090 Copenhagen 129 Harrisville 261 Lowville 355 Sandy Creek 559 South Jefferson 600 South Lewis 602

#### Livingston

Avon 029 Caledonia Mumford 077 Canaseraga 083 Dansville 140 Geneseo 218

#### School district name School district code number

#### Livingston (Cont'd)

Honeoye 282 Honeoye Falls-Lima 283 Keshequa (Dalton-Nunda) 320 Le Roy 338 Livonia 350 Mount Morris 413 Naples 420 Pavilion 482 Perry 490 Wayland-Cohocton 677 Wheatland Chili 697 York 716

#### Madison

Brookfield 070 Canastota 084 Cazenovia 095 Chittenango 111 De Ruyter 141 East Syracuse-Minoa 167 Edmeston 174 Fabius-Pompey 187 Fayetteville-Manlius 370 Hamilton 252 Madison 361 Morrisville Eaton 411 Mount Markham (Bridgewater-W. Winfield) 412 Oneida (Sylvan Beach) 463 Otselic Valley (Georgetown-South Otselic) 606 Sherburne-Earlville 582 Sherrill 584 Stockbridge Valley 624 Unadilla Valley (New Berlin-South New Berlin) 422 Waterville 673

#### Monroe

Avon 029 Brighton 063 Brockport 066 Byron Bergen 075 Caledonia Mumford 077 Churchville Chili 112 East Irondequoit 160 East Rochester 165 Fairport 188 Gates Chili 216 Greece 235 Hilton 276 Holley 280 Honeoye Falls-Lima 283 Irondequoit (West Irondequoit) 299 East Irondequoit 160 Kendall 318 Penfield 488 Pittsford 500 Rochester 538 East Rochester 165 Rush Henrietta 549 Spencerport 614 Victor 659 Wayne 678 Webster 679 Wheatland Chili 697

#### Montgomery

Amsterdam 015 Broadalbin-Perth 065 Canajoharie 081 Cherry Valley-Springfield 616 Cobleskill-Richmondville 120 Duanesburg 153

#### School district name School district code number

#### Montgomery (Cont'd)

Fonda Fultonville 197 Fort Plain 201 Galway 212 Johnstown 314 Owen D. Young (Hornesville) 474 Schalmont (Rotterdam) 568 Schoharie 572 Scotia Glenville 576 Sharon Springs 579 St. Johnsville 618

#### Nassau

Amityville 014 Baldwin 032 Bellmore 046 Bellmore-Merrick CHS\* Beinfold-Merrick CHS Bethpage 052 Carle Place 088 Cold Spring Harbor 123 East Meadow 162 East Rockaway 166 East Williston 168 Elmont 184 Farmingdale 191 Floral Park (Bellerose) 195 Franklin Square 204 Freeport 207 Garden City 214 Glen Cove 224 Great Neck 234 Hempstead 265 West Hempstead 687 Herricks 270 Hewlett Woodmere 272 Hicksville 273 Island Park 302 Island Trees 303 Jericho 311 Lawrence 337 Levittown 340 Locust Valley 352 Long Beach 353 Lynbrook 357 Malverne 366 Manhasset 368 Massapequa 379 Merrick 389 North Merrick 444 Mineola 398 New Hyde Park-Garden City Park 425 North Bellmore 441 North Merrick 444 North Shore (Sea Cliff) 448 Oceanside 459 Oyster Bay-East Norwich 476 Plainedge 501 Plainview-Old Bethpage 502 Port Washington 511 Rockville Centre 539 Roosevelt 544 Roslyn 546 Seaford 577 Sewanhaka\* Svosset 630 Uniondale 652 Valley Stream CHS\* Valley Stream Hempstead-13 655 Valley Stream Hempstead-24 656 Valley Stream Hempstead-30 657 Wantagh 664 West Hempstead 687 Westbury 691



### School districts and code numbers

New York City - Schuyler

#### School district name School district code number

#### New York City

Bronx 068 Brooklyn (Kings County) 071 Manhattan (NY County) 369 Queens 519 Staten Island (Richmond County) 622

#### Niagara

Akron 004 Barker 035 Lewiston Porter 341 Lockport 351 Medina 387 Newfane 435 Niagara Falls 437 Niagara Wheatfield 438 North Tonawanda 450 Royalton Hartland 548 Star Point 621 Wilson 708

#### Oneida

Adirondack (Boonville) 002 Brookfield 070 Camden 079 Central Square 098 Clinton 117 Holland Patent 279 Madison 361 Mount Markham (Bridgewater-W. Winfield) 412 New Hartford 424 New York Mills 430 Oneida (Sylvan Beach) 463 Oriskany 469 Poland 506 Remsen 528 Rome 541 Sauquoit Valley 564 Sherrill (Vernon-Verona) 584 Stockbridge Valley 624 Town of Webb 639 Utica 653 Wastroville 673 West Canada Valley 685 Westmoreland 695

#### Onondaga

Baldwinsville 033 Cato Meridian 092 Cazenovia 095 Central Square 098 Chittenango 111 De Ruyter 141 East Syracuse-Minoa 167 Fabius-Pompey 187 Fayetteville-Manlius 370 Homer 281 Jamesville-Dewitt 307 Jordan Elbridge 315 La Fayette 325 Liverpool 348 Lyncourt (Salina) 358 Marcellus 373 Moravia 407 North Syracuse 449 Onondaga 465 Phoenix 494 Skaneateles 588 Solvay 593 Syracuse 631 East Syracuse (Minoa) 167 North Syracuse 449 Tully 646 West Genesee (Camillus) 686 Westhill 694

#### School district name School district code number

#### Ontario

Canandaigua 082 East Bloomfield (Bloomfield) 157 Geneva 219 Honeoye 282 Honeoye Falls-Lima 283 Livonia 350 Lyons 360 Manchester-Shortsville (Red Jacket) 527 Marcus Whitman (Gorham-Middlesex) 374 Naples 420 Newark 431 Palmyra-Macedon 478 Penn Yan 489 Phelps-Clifton Springs 493 Pittsford 500 Victor 659 Wayland-Cohocton 677

#### Orange

Chester 110 Cornwall 133 Eldred 178 Florida (S.S. Seward) 196 Goshen 228 Greenwood Lake 243 Haverstraw-Stony Point (North Rockland) 445 Highland Falls 275 Kiryas Joel Village 725 Marlboro 377 Middletown 394 Minisink Valley 400 Monroe Woodbury 403 Newburgh 433 Pine Bush 495 Port Jervis 510 Ramapo (Suffern) 626 Tuxedo 648 Valley (Montgomery) 405 Wallkill 662 Warwick Valley 668 Washingtonville 669

#### Orleans

Albion 006 Barker 035 Brockport 066 Byron Bergen 075 Holley 280 Kendall 318 Lyndonville 359 Medina 387 Oakfield Alabama 458 Royalton Hartland 548

#### Oswego

Altmar Parish-Williamstown 012 Camden 079 Cato Meridian 092 Central Square 098 Fulton 211 Hannibal 257 Mexico 390 Oswego 472 Phoenix 494 Pulaski 516 Sandy Creek 559 South Jefferson 600

#### Otsego

Bainbridge Guilford 031 Charlotte Valley 101 Cherry Valley-Springfield 616 Cobleskill-Richmondville 120

#### School district name School district code number

#### Otsego (Cont'd)

Cooperstown 128 Edmeston 174 Franklin 203 Gilbertsville-Mt. Upton 222 Laurens 336 Milford 395 Morris 409 Mount Markham (Bridgewater-W. Winfield) 412 Oneonta 464 Owen D. Young (Hornesville) 474 Richfield Springs 533 Schenevus (Andrew S. Draper) 570 Sharon Springs 579 Sidney 586 Unadilla Valley (New Berlin-South New Berlin) 422 Unatego (Otego-Unadilla) 649 Worcester 711

#### Putnam

Brewster 060 Carmel 089 Garrison 215 Haldane (Philipstown) 249 Lakeland (Shrub Oak) 331 Mahopac 363 North Salem 447 Pawling 483 Putnam Valley 518 Wappingers Falls 665

#### Rensselaer

Averill Park (George Washington) 027 Berlin 049 Brittonkill (Brunswick Central) 064 Cambridge 078 East Greenbush 158 Hoosic Valley 284 Hoosick Falls 285 Kinderhook (Ichabod Crane) 294 Lansingburgh 334 Mechanicville 386 New Lebanon 426 North Greenbush (Williams) 704 Rensselaer 530 Schodack 571 Stillwater 623 Troy 642 Wynantskill 713

#### Rockland

Clarkstown (New City) 423 East Ramapo (Spring Valley) 615 Haverstraw-Stony Point (North Rockland) 445 Nanuet 419 Nyack 457 Pearl River 484 Ramapo (Suffern) 626 S. Orangetown 605

#### St. Lawrence

Alexandria Bay (Alexandria) 009 Brasher Falls (St. Lawrence) 058 Brushton Moira 072 Canton 087 Clifton Fine 116 Colton Pierrepont 124 Edwards-Knox 724 Gouverneur 229

#### School district name School district code number

#### St. Lawrence (Cont'd)

Hammond (Alexandria Common) 253 Harrisville 261 Hermon Dekalb 269 Heuvelton 271 Indian River 297 Lisbon 345 Madrid Waddington 362 Massena 380 Morristown 410 Norwood Norfolk 456 Ogdensburg 461 Parishville-Hopkinton 480 Potsdam 513 Salmon River 558 St. Regis Falls 619 Tupper Lake 647

#### Saratoga

Amsterdam 015 Ballston Spa 034 Broadalbin-Perth 065 Burnt Hills-Ballston Lake 074 Corinth 131 Edinburg 173 Galway 212 Hadley Luzerne 247 Hudson Falls 290 Mechanicville 386 Niskayuna 439 Northville 454 Saratoga Springs 562 Schuylerville 574 Scotia Glenville 576 Shenendehowa 581 South Glens Falls 597 Stillwater 623 Waterford-Halfmoon 670

#### Schenectady

Amsterdam 015 Burnt Hills-Ballston Lake 074 Duanesburg 153 Galway 212 Mohonasen-Draper (Rotterdam) 402 Niskayuna 439 Schalmont (Rotterdam) 568 Schenectady 569 Schoharie 572 Scotia Glenville 576 South Colonie 595

#### Schoharie

Berne-Knox-Westerlo 050 Cairo-Durham 076 Canajoharie 081 Charlotte Valley 101 Cobleskill-Richmondville 120 Duanesburg 153 Fonda Fultonville 197 Gilboa Conesville 223 Greenville 240 Jefferson 310 Middleburgh 393 Schoharie 572 Sharon Springs 579 Stamford 620

#### Schuyler

Bradford 057 Corning 132 Dundee 154 Hammondsport 254 Horseheads 287 Odessa Montour 460 South Seneca 607 Schuyler - Yates

### School districts and code numbers



#### School district name School district code number

#### Schuyler (Cont'd)

Spencer Van Etten 613 Trumansburg 643 Watkins Glen 675

#### Seneca

Clyde-Savannah 118 Géneva 219 Lyons 360 Phelps-Clifton Springs 493 Romulus 542 Seneca Falls 578 South Seneca 607 Trumansburg 643 Waterloo (Border City) 671

#### Steuben

Addison 001 Alfred Almond 010 Andover 017 Arkport 021 Avoca 028 Bath (Haverling) 037 Bradford 057 Campbell-Savona 080 Canaseraga 083 Canisteo 086 Corning 132 Dansville 140 Elmira 182 Greenwood 242 Hammondsport 254 Hornell 286 Jasper-Troupsburg 308 Naples 420 Penn Yan 489 Prattsburg 515 Wayland-Cohocton 677 Whitesville 702

#### Suffolk

Amagansett 013 Amityville 014 Babylon 030 North Babylon 440 West Babylon 684 Bay Shore 038 Bayport Blue Point 039 Brentwood 059 Bridgehampton 062 Center Moriches 096 Central Islip 097 Cold Spring Harbor 123 Commack 125 Comsewogue (Brookhaven) 126 Connetquot 127 Copiague 130 Deer Park 142 East Hampton 159 East Islip 161 East Moriches 163 East Quogue 164 Eastport-South Manor CHS\* Elwood 186 Farmingdale 191 Fire Island (Ocean Beach) 193 Fishers Island 194 Greenport 239 Half Hollow Hills 250 Hampton Bays 255 Harborfields 258 Hauppauge 264 Huntington 292 South Huntington 599 Islip 304 Central Islip 097

#### School district name School district code number Suffolk (Cont'd)

East Islip 161 West Islip 688 Kings Park 321 Lindenhurst 344 Longwood (Middle Island) 392 Mattituck (Cutchogue) 382 Middle Country 391 Miller Place 397 Montauk 404 Mount Sinai 414 New Suffolk 429 North Babylon 440 Northport-East Northport 452 Oysterponds 477 Patchogue-Medford 481 Port Jefferson 509 Quogue 521 East Quogue 164 Remsenburg-Speonk 529 Riverhead 537 Rocky Point 540 Sachem (Holbrook) 553 Sag Harbor 554 Sagaponack 555 Sayville 566 Shelter Island 580 Shoreham-Wading River 585 Smithtown 590 South Country (South Haven) 596 South Huntington 599 South Manor (West Manor) 603 Southhampton 608 Southold 610 Springs 617 Three Village 635 Tuckahoe Common (Southampton) 645 Wainscott 661 West Babylon 684 West Islip 688 Westhampton Beach 693 William Floyd (Mastic Beach) 381 Wyandanch 712

#### Sullivan

Eldred 178 Ellenville 180 Fallsburgh 190 Liberty 342 Livingston Manor 349 Minisink Valley 400 Monticello 406 Pine Bush 495 Port Jervis 510 Sullivan West (Delaware Valley-Jeff Youngsville-Narrowsburg) 143 Roscoe 545 Tri Valley 640

#### Tioga

Candor 085 Dryden 152 Ithaca 305 Maine Endwell 364 Marathon 372 Newark Valley 432 Owego-Apalachin 473 Spencer Van Etten 613 Tioga 637 Union-Endicott 651 Vestal 658 Waverly 676 Whitney Point 703

#### School district name School district code number

#### Tompkins

Candor 085 Cortland 134 Dryden 152 Groton 245 Homer 281 Ithaca 305 Lansing 333 Moravia 407 Newark Valley 432 Newfield 436 Odessa Montour 460 Southern Cayuga 609 Spencer Van Etten 613 Trumansburg 643

#### Ulster

Ellenville 180 Fallsburgh 190 Highland 274 Kingston 322 Livingston Manor 349 Margaretville 375 Marlboro 377 New Paltz 427 Onteora 466 Pine Bush 495 Rondout Valley 543 Saugerties 563 Tri Valley 640 Valley (Montgomery) 405 Wallkill 662

#### Warren

Bolton 055 Corinth 131 Glens Falls 225 Glens Falls Common (Abraham Wing) 226 Hadley Luzerne 247 Hudson Falls 290 Johnsburg 312 Lake George 327 Minerva 399 North Warren 451 Queensbury 520 Schroon Lake 573 Ticonderoga 636 Warrensburg 666

#### Washington

Argyle 020 Cambridge 078 Fort Ann 199 Fort Edward 200 Granville 233 Greenwich 241 Hartford 262 Hoosic Valley 284 Hoosick Falls 285 Hudson Falls 290 Lake George 327 Putnam 517 Salem 557 Schuylerville 574 Stillwater 623 Whitehall 700

#### Wayne

Cato Meridian 092 Clyde-Savannah 118 Gananda 213 Lyons 360 Marion 376 North Rose-Wolcott 446 Newark 431 Palmyra-Macedon 478

#### School district name School district code number

#### Wayne (Cont'd)

Penfield 488 Phelps-Clifton Springs 493 Port Byron 507 Red Creek 525 Sodus 592 Victor 659 Wayne 678 Webster 679 Williamson 705

#### Westchester

Ardsley 019 Armonk (Byram Hills) 023 Bedford (Mt. Kisco) 042 Blind Brook-Rye (Ridge Street) 535 Briarcliff Manor 061 Bronxville 069 Chappaqua 100 Croton Harmon 136 Dobbs Ferry 147 Eastchester 169 Edgemont 172 Elmsford 185 Greenburgh 237 Harrison 260 Hastings-on-Hudson 263 Hendrick Hudson 267 Irvington 301 Katonah Lewisboro 316 Lakeland (Shrub Oak) 331 Mamaroneck 367 Mt. Pleasant Central 417 Mount Vernon 416 New Rochelle 428 North Salem 447 Ossining 471 Peekskill 485 Pelham 486 Pleasantville 504 Pocantico Hills 505 Port Chester-Rye 508 Putnam Valley 518 Rye 551 Rye Neck 552 Scarsdale 567 Somers 594 Tarrytown 633 Tuckahoe 644 Valhalla 654 White Plains 699 Yonkers 715 Yorktown Heights (Yorktown) 717

#### Wyoming

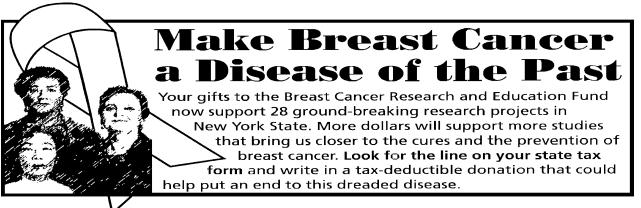
Alden 007 Alexander 008 Attica 024 Fillmore 192 Holland 278 Iroquois 300 Keshequa (Dalton-Nunda) 320 Letchworth (Gainesville) 339 Pavilion 482 Perry 490 Pioneer (Yorkshire) 498 Warsaw `667 Wyoming 714 York 716

#### Yates

Dundee 154 Geneva 219 Marcus Whitman (Gorham-Middlesex) 374 Naples 420 Penn Yan 489 Prattsburg 515

Do not use a high school district (CHS) in Eastport-South Manor. Use the code number for the elementary school district where you live.







### Lake Placid Olympic Training Center Fund

New York State is home to one of just three U.S. Olympic Training Centers. The \$16 million Lake Placid complex, constructed by the New York State Olympic Regional Development Authority,

features 96 hotel-style rooms, a gymnasium, sports medicine, weight training and dining facilities. Your voluntary contribution on your tax return to the Olympic Training Center fund will help provide the necessary facilities for America's Olympic hopefuls. The Lake Placid training center is used principally by the Olympic winter sports of bobsled, biathlon, luge, speed skating, figure skating, ice hockey and skiing as well as certain summer olympic sports. In addition to these winter sports, some summer sports include: mountain biking, volleyball, handball, and canoe/kayak.



#### Let's help the families

Until preventions and a cure are found, we must commit ourselves to helping the nearly 400,000 families affected by Alzheimer's Disease in New York State. Family members provide more than 75% of the

caregiving required by persons with Alzheimer's. Your Alzheimer's Association chapters, located in communities across the state, serve as the nation's leaders in education, support, and advocacy on behalf of these important, and hardpressed, long-term care providers. Look for the Alzheimer's check-off line on your state income tax form ... and help us to help these families meet their significant challenges. For more information about the Alzheimer's Association in NYS, call (toll free) 1-877-489-1339 or find us on the web at www.alzheimersnewyorkstate.org.

#### NEW YORK STATE ISSING & (PLOITE CHILDREN CLEARINGHOUSE

Your voluntary contribution helps the NYS Missing and **Exploited Children** Clearinghouse to provide direct assistance to

parents, law enforcement officials and others when searching for missing and abducted children. Contributions also support statewide dissemination of informational and educational materials, and advanced training for law enforcement officers in the area of missing, abducted and exploited children. Additional information, including a listing of all available services, can be obtained by contacting the Clearinghouse at 1 800 FIND-KID or via the Internet (http://criminaljustice.state.ny.us)

## Don't delay your refund

We want to send your refund to you as soon as possible. You can help us by filing an error-free return. Be sure that you have checked your correct filing status, and that you have signed your return and attached your wage and tax statements so that we do not have to send your return back to you. Please check the figures on your return and carefully follow Steps 5, 6, 7, 8, and 9 on pages 31 through 33 of these instructions.

# IT-203-I (2000)

# Instructions

## **Need help?**

	4:25 p.m. (eastern time), Monday thro For tax information:	1 800 225-5829		1 800 634-2110 from 8:30 a.m. to 4:25 p.m. (eastern time), Monday through Friday. If you do not own a telecommunications device for the deaf (TDD), check with			
	To order forms and publications:	1 800 462-8100		independent living centers or community action programs			
	Refund status: (electronically filed)			to find out where machines are available for public use.			
			Ľ.	<b>Persons with disabilities:</b> In compliance with the Americans with Disabilities Act, we will ensure that our lobbies, offices, meeting rooms, and other facilities are			
	From areas outside the U.S. and outside Canada:	(518) 485-6800	$\smile$ .	accessible to persons with disabilities. If you have questions about special accommodations for persons with disabilities, please call 1 800 225-5829.			
נ	Fax-on-demand forms: (available 24 hours a day, 7 days a week)	1 800 748-3676		If you need to write, address your letter to: NYS TAX DEPARTMENT			
	Internet access: http://www.tax.state (for forms, publications, your refund s information)			TAXPAYER ASSISTANCE BUREAU W A HARRIMAN CAMPUS ALBANY NY 12227			

### **Resolving tax problems**

The best ways to avoid tax problems are to keep accurate tax records and to stay on top of current tax requirements. These instructions contain information that can help you do both; the instructions list free publications you can order and give toll-free numbers you can call for answers to your specific questions.

Most tax problems can be resolved informally. If your refund is late, call our toll-free refund information number; if you receive a tax deficiency notice that you think is in error, promptly call the number listed on the notice. These instructions also list a toll-free number for ordering any forms you might need.

If you have a problem with the Tax Department which you have not been able to resolve through normal channels, or if for any reason you have a complaint about the Tax Department, call toll free 1 800 225-5829. From areas outside the U.S. and outside Canada, call (518) 485-6800.

Our representatives will, depending upon the nature of your complaint, either give you the address and phone number of the Problem Resolution Officer in your area, or refer your complaint for further investigation and analysis.

Our Problem Resolution Officers are available to assist you when you have repeatedly attempted to clear up a difficulty and you have been unable to do so.

Problem Resolution Officers help remedy specific taxpayer circumstances that have not been resolved through routine department procedures.

If you have made two or more attempts to resolve your problem and feel that you aren't getting anywhere, you may want to turn to our Problem Resolution Program. The program is set up specifically for taxpayers who have tried to resolve their problems through the normal channels but have been unsuccessful.

Only a relative handful of tax problems fail to be resolved by these informal means. However, if you are issued a Notice of Deficiency or a refund denial and you feel that the Tax Department has made a mistake, you still have a number of options available to you:

- You can request a conciliation conference through the Bureau of Conciliation and Mediation Services. The conference is conducted informally by a conferee who issues an order that is binding on the Tax Department, but not on you (you can appeal by filing a petition for a formal hearing, as explained below). To set up a conference, get a *Request for Conciliation Conference* by calling toll free 1 800 462-8100 or by writing to the Bureau of Conciliation and Mediation Services, NYS Tax Department, W A Harriman Campus, Albany NY 12227.
- You can request a small claims hearing before an impartial presiding officer if the disputed amount is within certain dollar limitations set by the *Rules of Practice and Procedure*. The presiding officer's decision is final, but at any time before the end of the small claims hearing, you can request a transfer to a formal hearing before an administrative law judge. A copy of the *Rules of Practice and Procedure* will be sent to you when you request a petition form as explained below.
- You can file a petition for a tax appeals hearing. The hearing is held before an administrative law judge, and both you and the Tax Department may appeal the judge's decision to the Tax Appeals Tribunal. The Tax Department cannot seek a review of the Tribunal's decision, but you can by instituting an Article 78 proceeding in the Appellate Division of the State Supreme Court. You can get the petition forms by writing to the Division of Tax Appeals, Riverfront Professional Tower, 500 Federal Street, 4th Floor, Troy NY 12180-2894.

Regardless of which appeal option you exercise, you may appear on your own behalf or you may have an authorized representative present your case for review. An authorized representative must have Power of Attorney from you in order to appear on your behalf. Further, your representative must be in compliance with the Ethics in Government Act which restricts appearances by former Tax Department employees. A summary of these restrictions is included on the back of Form POA-1, *Power of Attorney*.