ST-810

Quarterly

Instructions



Instructions for Form ST-810

New York State and Local Sales and Use Tax Return Quarterly for Part-Quarterly Filers

For tax period: December 1, 2001, through February 28, 2002

Effective December 1, 2001, monthly filers remitting sales tax by electronic funds transfer (EFT) or certified check, covering any period, will not be required to file Form ST-809, *New York State and Local Sales and Use Tax Return for Part-Quarterly Filers*. However, they are still required to file Form ST-810, *New York State and Local Sales and Use Tax Return Quarterly for Part-Quarterly Filers*.

Effective December 1, 2001, the Sales Tax Regulations have been amended to provide a standard rule for rounding the amount of tax collected to the nearest penny. The existing bracket schedules found in the regulations have been repealed. For the convenience of those vendors who use our published bracket schedule charts, we have published new charts that reflect the standard rounding rule. These are available by contacting us as indicated below.

The New York State Tax Department is dedicated to answering any questions you have about sales and use taxes. For assistance, please call our Business Tax Information Center at

1 800 972-1233

or

For updated tax news, downloadable tax forms, links to related sites, and other information, visit our Web site at

www.tax.state.ny.us




Please read this section before completing your return.

Filing requirements

Monthly filing: If your combined total of taxable receipts, purchases subject to tax, rents, and amusement charges are \$300,000 or more in a quarter, or if you are a distributor as defined under Article 12-A and you have sold a total of 100,000 gallons or more of motor fuel or diesel motor fuel (taxable or nontaxable), you must file monthly returns beginning with the first month of the next sales tax quarter. You must then continue to file monthly returns until you no longer meet the above conditions for four consecutive quarters. Call 1 800 972-1233 immediately to change to monthly filing status and to obtain the necessary forms.

Importers and others registered under Article 12-A as distributors of motor fuel or diesel motor fuel: Do not include on this return (Form ST-810), or on the part-quarterly returns (Form ST-809), any amounts reported on Form FT-945/1045, Report of Sales Tax Prepayment on Motor Fuel/Diesel Motor Fuel.



Quarterly filing: If you are presently required to file part-quarterly (monthly) returns and

- your total taxable receipts (including purchases subject to use tax), rents, and amusement charges amounted to less than \$300,000 in every one of the last four quarters, or
- you are a distributor as defined under Article 12-A selling motor fuel or diesel motor fuel, and you sold less than 100,000 gallons in every one of the last four quarters,

you may request conversion to quarterly filing.

To change your filing period, contact the Business Tax Information Center; see *Need help?* on page 4. If you fail to file a return on time, you may be subject to penalty and interest charges.

Preaddressed labels

Place the enclosed peel-and-stick preaddressed label in the appropriate section on the front of the return (also be sure to include your identification number and name on any schedules you may be required to file). Please be sure to keep a copy of your completed return for your records.

If you did not receive a return with a preaddressed label, complete the identification number, name, and address boxes on the front of the return. Page 2 of 4 ST-810-I (2/02)

Instructions

Step 3. Then go to Step 9.

Quarterly schedule

A

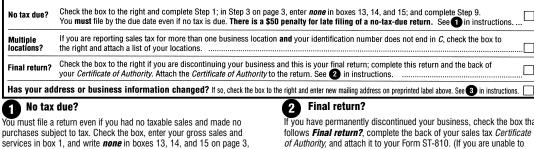
return by the due date or do not pay in full.

Step 1 of 9 Gross sales and services

Step 2 of 9 Identify required schedules

Description

Entries in these examples are fictional. Do not use these figures when completing your return.



in box 1

Use Form ST-810.2, Quarterly Schedule A for Part-Quarterly Filers, to report tax and taxable receipts from sales of food and drink (restaurant meals, takeout, etc.) and from hotel occupancy in Nascen as the same sales of the s

If you have permanently discontinued your business, check the box that return your certificate, attach an explanation.)

1

Check the box(es) on the right below, then complete the schedule(s) if necessary and proceed to Step 3. Need to obtain schedules? See Need help? on page 4 of this form

4

Ch

3,938.00

ck the box for each ule you are attachi

Has your address or business 3 information changed?

If you need to update your sales tax mailing address, enter your correct address on the label we provided. If you need to change your address for other New York taxes, or change other business information such as the name, ID number, physical address, owner/officer information, or paid preparer address, complete and send in Form DTF-95, Business Tax Account Update. If only your address has changed, you may use Form DTF-96, Report of Address Change for Business Tax Accounts. Obtain forms through faxon-demand, Internet access, or call one of the telephone assistance numbers listed in the Need help? section on page 4.

Complete the required schedules, if any, and proceed to Step 3

If you are filing Form ST-810.4, Quarterly Schedule NJ for Part-Quarterly Filers, or Form ST-810.11, Monthly Schedule CT, or both, do not enter the sales information from the schedules onto Form ST-810, but do include the amount of tax due to New Jersey and Connecticut, along with the amount due from Form ST-810, in your check or money order.

Form ST-810.4 is used by those taxpayers registered in the New Jersey/New York reciprocal tax agreement to report sales subject to New Jersey tax. Form ST-810.11 is used by those taxpayers

registered in the Connecticut/New York reciprocal tax agreement to report sales subject to Connecticut tax.

Column D - Purchases subject to tax 9

• Purchases outside New York State: Report the full amount of purchases made outside New York State of tangible personal property and services used in your business in New York State.

• Purchases in New York State in one jurisdiction/use in another jurisdiction: Report the full amount of any tangible personal property or services purchased for use in your business, if the tax rate is higher in the jurisdiction where the property or services are used than the tax rate in the jurisdiction where you purchased the property or services.

In either of the cases above, you may be able to claim a credit for tax paid on such purchases in Step 5. See 16.

Do not include in Column D purchases of property or services purchased for resale or which are exempt. Contractors: Also report materials purchased in one jurisdiction that are incorporated into realty in another.

Column E – Tax rate Ð

Tax rates for the period are printed in Column E in percentage formats

Column F - Sales and use tax M

For each jurisdiction for which you reported sales, purchases, or credits, add the amounts in Columns C and D, then multiply the total by the tax rate in Column E, one line at a time. Enter the result in Column F. (C + D) x E = F.

This result may be a net credit, which you should identify by enclosing it in parentheses. Note: Any net credits should be subtracted when totaling the column



a. On page 2, separately subtotal Column C (box 6), Column D (box 7), and Column F (box 8). Include the amounts from schedules, listed in boxes 2, 3, 4, and 5, when subtotaling each column. Transfer the box 6, 7, and 8 amounts to page 3, boxes 10, 11, and 12, respectively.

b. On page 3, separately total Column C (box 13), Column D (box 14), and Column F (box 15). Include the column subtotals from page 2 (entered in boxes 10, 11, and 12) when totaling each column. Enter the box 15 amount in Step 6.

c. Enter the total dollar amount of credit against the tax claimed in Step 3 or on any schedules filed (except on Form ST-810.10). Show any net credits in parentheses. Attach a statement and any other supporting documentation explaining the basis for the amount of credit claimed. Do not include credits for the vendor collection credit, prepaid sales tax on motor fuel or diesel motor fuel or cigarettes, or any other credit claimed in Step 5 on page 3.

Enter gross sales and services

4) Enter the total taxable, nontaxable, and exempt sales from your New York State business locations and from locations outside New York State delivered into the state in box 1. Sales tax should be excluded from this amount. Also, do not include sales from

5

admissions, club dues, and cabaret charges in

Note: You may be subject to penalty and interest if you do not file a

Do not include sales tax in the gross sales and services amount. See (1) in instructions.

Form ST-810.10, Quarterly Schedule FR for Part-Quarterly Filers

Identify required schedules 5

Enter total gross sales and services

Determine which schedules, if any, you are required to complete and file with Form ST-810. Brief descriptions of schedules A, B, FR, H, N, P, Q, and T are included on the front of Form ST-810. For more detailed information, see the specific schedule. Check the appropriate box on page 1 of Form ST-810 for any schedules you are required to file.

►	Step 3 of 9 Calculate sales and use taxes Refer to instructions (Form ST-810-I) if you have questions or	need help.	Taxa	lumn C ble sales services	Column D Purchases subject to tax	Column E X Tax rate	Column F Sales and use tax (C + D) × E	
4	Enter total from Form ST-810.10 (if any) in box 2 🕞 6						2	
raye z	Enter totals (if any) from: $A + B + B + B + H + N + Q + C + C + C + C + C + C + C + C + C$	- T + T.AT =	3	1000 .00	0 .00		5 182	2 50
	Column A Taxing jurisdiction	Column B Code	8		9	10	0	
	New York State only 7	NE 0002		.00	.00	4%		
•	Albany County	AL 0179		1549 .00	0 .00	8%	123	92
-	Taxes in New York City [includes counties of Bronx, Kings (Brooklyn), New York (Manhattan), Queens, and Richmond (Staten Island)]							
Γ	New York City/State combined tax	NE 8009		.00	.00	8¼%		
	New York State/MCTD (fuel and utilities)	NE 8040		300 .00	65 .00	4¼%	15	51
	New York City — local tax only (enter box 9 amount in Step 7B)	NE 8010	9	.00	.00	4%		
— rage 3	New York City — local tax only (transportation and delivery of gas and electricity) (enter box 9a amount in Step 7B)	NE 8013	9a	.00	.00	2%		
	12							
	Column subtotals from page 2, boxes 6, 7, and 8:		10	2549 .00	11 () .00		¹² 306	42
-	Colu	mn totals:	13	2849 .00	14 65 .00		15 3 21	93
	Credit summary — Enter the total amount of credits claim	ed in Step	3 above, ar	id on any attac	ched schedules (see	₽c).		

Calculate sales and use taxes

6 If you are filing Form ST-810.10, enter the amount from box 16 on that schedule in box 2 on page 2 of Form ST-810.

If you are filing schedule A, B, B-ATT, H, N, Q, T, or T-ATT (or any combination of these), enter the combined totals from the completed schedules in boxes 3, 4, and 5 on page 2 of Form ST-810. (Do not include amounts from schedules CT and NJ.)

Columns A & B – Taxing jurisdiction and code

7 Report each sale of property and services, and each purchase subject to tax, for the jurisdiction in which the sale was made and delivered and where the purchase was used. Do not report on these jurisdiction lines any sale or purchase already reported on a schedule.

Reporting New York City taxes

Use the *New York State/MCTD* 4½% tax rate line to report purchases of fuel and utility services subject to sales tax at 8½%, for which you paid 4% New York City tax. Report fuel or utilities used for **residential** purposes on **Form ST-810.3**, *Quarterly Schedule B for* Part-Quarterly Filers.

Use the New York City - local tax only 4% tax rate line to report sales Use the New York City — local tax Only 4% tax fate line to report sates in the city of New York for: 1) fuel and utility services used in the production of gas, electricity, refrigeration, and steam for sale; and 2) installation, repair, and maintenance services to property used in farming. Do not report these transactions on the New York City/State combined tax 81/4% tax rate line.

Use the New York City - local tax only 2% tax rate line to report sales of the service of transportation and delivery of gas and electricity used in the production of gas, electricity, refrigeration, and steam for sale.

Column C – Taxable sales and services

8 Report taxable sales for each jurisdiction in New York State where delivery of sales and services occurred. Do not include sales tax in this amount.

Credits against sales and services

Credits that can be identified by locality should be taken on the appropriate line in Step 3. If the result is a negative number, enter it in parentheses. Examples of such credits include:

· Tax paid on property purchased in bulk and stored, but not used by the purchaser, and subsequently shipped for use in another jurisdiction. · Tax paid on property fabricated, assembled, processed, printed, or imprinted in one jurisdiction, that was shipped for use in another jurisdiction.

· Tax paid on cancelled sales, returned merchandise, and bad debts. · Tax paid on construction materials resold or incorporated into realty in another jurisdiction. (Unless the materials were used out of state or otherwise exempt, tax should be reported on the materials.)

Note: To claim an empire zone (EZ) credit, a credit from your prior return, or a credit that you are unable to associate with a particular jurisdiction see 16

See 🕑 c for information about documenting any credits claimed.

Step 4 of 9 Calculate special taxes	Internal code	Column G Taxable receipts	Column H X Tax rate =	Colur Special ta: (G >	ces due	,
Passenger car rentals	PA 0003	.00	5%	-		T
Information & entertainment services furnished via telephony and telegraphy	IN 7009	310 .00	5%	14	15	5 50
		Total specia	taxes: 1	6	15	5 50

Step 5 of 9 Calculate tax credits and advance payments	Internal code	Colum Credit ar		
Credit for prepaid sales tax on cigarettes	CR C8888			
Credits against sales or use tax (see G in instructions) 15	С			
Advance payments (including ST-809 and PrompTax payments) (see 10 in instructions)	A		63	50
Unclaimed vendor collection credit (attach Form PR-912)	UN 7802		25	00
Total tax credits and advance	payments:	17 19	88	50

Calculate tax credits and advance payments

Credit for prepaid sales tax on cigarettes

Ð Enter your credit for prepaid sales tax on cigarettes, if any, in Column K.

Credits against sales or use tax (16)

Credits must be substantiated by attaching a statement and any other supporting documentation explaining the basis for credit claimed.

Enter the total amount of other credits or refunds of sales tax you are claiming (excluding the vendor collection credit). You must keep records to validate all credits and refunds claimed, and attach to your return the forms or explanations that verify them. Do not enter any credits that were claimed on jurisdiction lines in Step 3.

Credits that may be claimed in Step 5 include:

· Credit for sales tax paid against additional tax on purchases reported in Column D (included are credits for taxes paid in another jurisdiction in New York State or to another state).

Example: You purchased tangible personal property in a jurisdiction with a 6% tax rate; you later use this property at your business located in a jurisdiction with an 8% tax rate. You must report the purchase in Column D on the appropriate 8% jurisdiction line, and take a credit for the 6% sales tax originally paid on the purchase.

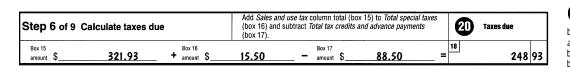
 Credits where the tax rate for the period in which tax was paid is different from the tax rate in the period in which the credit is claimed

Example: You paid 8% tax, and later determined that you are entitled to a credit. During that time, the tax rate changed to 7%. You are still entitled to the 8% credit.

 Credit for an overpayment of tax made in a prior quarter that you have not previously claimed.

Note: Any credit against tax taken in Step 5 should be based on the amount of tax paid or paid over at the time of the original transaction.

· Credit for state tax and some local taxes paid on certain construction materials in empire zones (EZ) (see Publication 30).



You are eligible for **vendor collection credit ONLY** if you file by March 20, 2002, **and** you pay the full amount due with the return. If you are not eligible, enter "0" in box 19 and go to **70**. Step 7 of 9 Calculate vendor collection credit or pay penalty and interest 7A If you are not required to file any schedules, 7B Schedule FR, Part 3, box 7 start at the asterisk (*) in 7B. 2849.00 * Form ST-810, Step 3, box 13 Schedule B, Part 4, box 4 Total adjustment from 7A 375.00 21 Schedule B, Part 4, box 6 Form ST-810, Step 3, box 9 Schedule B-ATT + Form ST-810, Step 3, box 9a 300.00 Schedule H 2474.00 Eligible sales amount (move to 7C) = Schedule N 75.00 Schedule Q Schedule T-ATT 375.00 Total adjustment State tax rate from 78 above Credit rate Vendor collection credit VE 7702 2474.00 98.96 X 4% = (subtotal a)\$ 7C dule B. Part 4. box 6 from 7A abov \mathbf{X} 2% = (subtotal b) \$ 98.96 X 3½% = \$-19 (add subtotals a and b) \$ -3.46 🖷 **In box 19, enter the amount calculated, but not more than \$150 46 Penalty and interest OR Pay penalty and interest if you are filing late Call 1 800 972-1233 or access our Web site at www.tax.state.ny.us/salespi/salespi.asp for an estimate of the penalty and 7D interest due on the amount shown in box 18, Taxes due. Enter this amount in box 20.

Calculate vendor collection credit or pay penalty and interest

Vendor collection credit 20

The Tax Law provides you with a credit for your collection of state sales tax from your customers. You may not include in the credit computation any use tax paid or any local tax collected. The maximum vendor collection credit you can claim on your return is \$150.

You can receive this credit only if you file your return on time and pay the full amount due. If you file on time but do not pay the full amount due, or if you file late, you cannot claim this credit. Enter "0" in box 19 and go to Step 7D.

To order forms, call 1 800 462-8100

If you qualify, calculate your vendor collection credit in Step 7. If the result is less than \$150, enter the result in box 19. If the result is equal to or more than \$150, enter only \$150 in box 19.

7A — If you completed schedules B, B-ATT, H, N, Q, or T-ATT, enter the appropriate amount (see each schedule for the amount to enter). Schedules A and T are not included as no adjustment is needed. Add the amounts in 7A and enter the total on the Total adjustment line. Note: If you did not complete any schedules, skip Step 7A on the return and start at the asterisk in Step 7B.

7B — If you completed Form ST-810.10, enter the amount from box 7 of that form. Fill in the lines as applicable, and add or subtract them according to the math symbols provided. Enter and add the amount from Form ST-810, page

13 Calculate special taxes Enter taxable receipts from sales or uses of passenger car rentals and of information and entertainment services furnished via telephony and telegraphy on the appropriate lines in Column G. Multiply the taxable receipts (Column G) by 5% (.05). Enter the resulting tax in Column J.

Ð Add the two lines in Column J and enter the total in box 16. Also enter the box 16 amount in Step 6.

 Credit for additional tax paid on property incorporated into realty according to a preexisting lump-sum or unit price contract, where the additional tax is the result of a rate increase.

Note: Form AU-11, Application for Credit or Refund of Sales or Use Tax, should also be filed for any of these transactions




Enter the total amount remitted on part-quarterly sales tax returns (Form ST-809; no receipts required) and any advance payments (including PrompTax payments; see Schedule P, line 17).

Unclaimed vendor collection credit 18 If you received a Form PR-912, Notice of

Unclaimed New York State Sales Tax Vendor Collection Credit, enter the total Unclaimed vendor collection credit amount on the appropriate line in Step 5. Attach a copy of Form PR-912 to the return.

Total tax credits and advance payments

Add Column K and enter the total in box 17. Also enter the box 17 amount in Step 6.



Enter the amounts from box 15, Sales and use tax; box 16, Total special taxes; and box 17, Total tax credits and advance payments in the appropriate spaces. Add boxes 15 and 16, and subtract box 17. Enter the result in box 18.

3 box 13 Enter and subtract the Total adjustment from 7A if any. Enter and subtract the amounts from Form ST-810. page 3, boxes 9 and 9a*. Enter the result of the addition and subtractions on the Eligible sales amount line. Transfer this amount to 7C.

*New York City only: If you reported sales on the New York City 4% tax rate line or the 2% tax rate line (page 3, in boxes 9 and 9a), enter these amounts in Step 7B. As local sales, they do not qualify for the vendor collection credit.

7C — Calculate your vendor collection credit following these steps: 1) multiply the Eligible sales amount from 7B by its state tax rate (subtotal a); 2) multiply the Schedule B, Part 4, box 6 amount from 7A by its state tax rate (subtotal b); 3) add subtotal a and subtotal b; and 4) multiply the sum of subtotals a and b by the credit rate. If the credit amount is less than \$150 enter the credit in box 19. If the credit amount is equal to or more than \$150, enter \$150 in box 19.

22 Determine penalty and interest

If you are filing your return late or not paying the full amount due, or both, you owe penalty and interest, and cannot claim a vendor collection credit. Penalty and interest are calculated on the amount of tax due, from box 18. The minimum penalty for late filing is \$50. Late payment and underpayment also result in interest charges; interest rates are adjusted quarterly and compounded daily.

For an estimate of your penalty and interest amount, call 1 800 972-1233. A Tax Department representative will calculate this estimate for you. Or you can use our Web site at www.tax.state.ny.us/salespi/salespi.asp to estimate your penalty and interest. Enter this amount in box 20

Step 8 of 9 Calculate total amount due		Make check or money order payable to New York State Sales Tax. Write on your check your sales tax ID#, \$7-810 , and 2/28/02 .	Total amount due
Final calculation:		n credit? Subtract box 19 from box 18. rest? Add box 20 to box 18.	245 47
23 Calculate total am If you were eligible for a	ount due Ind claimed the vendor collection	Form ST-810.11, or both, include in your tax due with those schedules and with For	
credit in Step 7, subtract the b (<i>Taxes due</i>) and enter the resu	ox 19 credit amount from box [•] It.	Form ST-810, and 2/28/02. Enclose your	payment with
f you are filing late and you er 20, add box 20 to box 18 (<i>Tax</i>	tered penalty and interest in bo es due) and enter the result.	your account.	
f you are not claiming the ven entering penalty and interest, e Total amount due.	dor collection credit and not inter the box 18 amount as you	If the total amount due is an overpayment, a credit or apply for a refund. To claim a c on Step 5 of your next return and attach si	redit, enter this amount
Payment information		To apply for a refund, file Form AU-11, unl	- Anno an
	.4 or Form ST-810.11, make yo <i>Total amount due</i> payable to Ne are filing Form ST-810.4 or		

- 1 FT-949, Application for Refund of Prepaid Sales Tax on or Fuel Sold Other Than at Retail Service Stations.
- 1 FT-950, Application for Refund of Prepaid Sales Tax on or Fuel Sold by Retail Service Stations.
- **FT-1007**, Application for Refund of Prepaid Sales Tax iesel Motor Fuel Sold by Retail Service Stations.
- 1 FT-1010, Application for Refund of Prepaid Sales Tax iesel Motor Fuel Sold Other Than at Retail Service ions

attach the refund application (Forms AU-11, FT-949

50, FT-1007 or FT-1010) to your return. This ion must be filed separately and mailed to the address on that form.

Step 9 of 9 Sign and mail this return Please be sure to keep a completed copy for your records.	Must be postmarked by Wednesday, March 20, 2002 , to be considered filed on time. See below for complete mailing information.	
Printed name of taxpayer	Title	
Signature of taxpayer		Private delivery service address

Sign and mail this return. 24)

Signatures required

If you are a sole proprietor, you must sign the return and print your name, title, date, and telephone number.

If you are filing this return for a corporation, partnership, or other type of entity, an officer, employee, or partner must sign the return on behalf of the business, and print his or her name, title, date, and telephone number

If you do not prepare the return yourself, sign, date, and provide the requested taxpayer information. The preparer must also sign the return and print his or her name address and telephone number

Please be sure to keep a copy of your completed return for your records.

Where to mail your return <u>୍</u>ଜା and attachments

Use the enclosed preprinted return envelope to mail your return and attachments. If you are using your own envelope, see page 4 of Form ST-810 to determine where to send your completed return, attachments, and payment. If you are not using the U.S. Postal Service, see Private delivery service address below.

you choose, you may use a private delivery service, instead of the U.S. Postal Service, to file your return. However, if, at a later date, you need to establish the date you filed your return, you cannot use the date recorded by a private delivery service unless you used a delivery service that has been designated by the U.S. Secretary of the Treasury or the Commissioner of Taxation and Finance. (Currently designated delivery services are listed in Publication 55, Designated Private Delivery Services. See Need help? below for information on ordering forms and publications.) Address your return to:

.IPMORGAN NYS GOVERNMENT TAX PROCESSING 12 CORPORATE WOODS BLVD - 4TH FLOOR ALBANY NY 12211-2524

Need help?



Telephone assistance is available from 8:30 a.m. to 4:25 p.m. (eastern time), Monday through Friday.

or business tax information New York State Business Tax	·
Information Center:	1 800 972-1233
or general information:	1 800 225-5829
o order forms and publication	s: 1 800 462-8100
rom areas outside the U.S. ar outside Canada:	nd (518) 485-6800
outside Canada:	(518) 485-



NWW

Fax-on-demand forms: Forms are available 24 hours a day, 7 days a week. 1 800 748-3676

Internet access: www.tax.state.ny.us

Privacy notification

The Commissioner of Taxation and Finance may collect and maintain personal information pursuant to the New York State Tax Law, including but not limited to, sections 171, 171-a, 287, 308, 429, 475, 505, 697, 1096, 1142, and 1415 of that Law; and may require disclosure of social security numbers pursuant to 42 USC 405(c)(2)(C)(i).

This information will be used to determine and administer tax liabilities and. when authorized by law, for certain tax offset and exchange of tax information programs as well as for any other lawful purpose.



Hotline for the hearing and speech impaired: 1 800 634-2110 from 8:30 a.m. to 4:25 p.m. (eastern time), Monday through Friday. If you do not own a

telecommunications device for the deaf (TDD), check with independent living centers or community action programs to find out where machines are available for public use.



Persons with disabilities: In compliance with the Americans with Disabilities Act, we will ensure that our lobbies, offices, meeting rooms, and other facilities are accessible to persons with disabilities. If you have questions about special accommodations for persons with disabilities, please call 1 800 225-5829.



If you need to write, address your letter to: NYS TAX DEPARTMENT TAXPAYER ASSISTANCE BUREAU W A HARRIMAN CAMPUS ALBANY NY 12227

Information concerning quarterly wages paid to employees is provided to certain state agencies for purposes of fraud prevention, support enforcement, evaluation of the effectiveness of certain employment and training programs and other purposes authorized by law.

Failure to provide the required information may subject you to civil or criminal penalties, or both, under the Tax Law.

This information is maintained by the Director of the Registration and Data Services Bureau, NYS Tax Department, Building 8, Room 338, W A Harriman Campus, Albany NY 12227; telephone 1 800 225-5829. From areas outside the United States and Canada, call (518) 485-6800.