

New York State Department of Taxation and Finance

Instructions for Form IT-203

Nonresident and Part-Year Resident Income Tax Return

New York State • New York City • Yonkers

(including instructions for Forms IT-203-ATT, IT-203-B, and IT-203-D)

File electronically

Before you file a paper return, consider preparing and filing your return electronically.

- Electronic preparation and filing is fast, easy, and secure.
- Electronic filers get their refunds faster than paper filers (more than twice as fast, on average).

Go online

The Tax Department now offers more than 60 online services that allow you to file returns, pay tax, respond to notices, get email notifications and much more. Visit our Web site at **www.tax.ny.gov** for more information.

Table of contents

▼ Go to topic	Print ▼	▼ Go to topic	Print ▼
What's new for 2014?	3 🖃	Sales or use tax – line 56	29
1099-G information	5	Voluntary contributions – line 57	30
How are nonresident and part-year residents taxed?	6	Part-year New York City school tax credit – line 60	31
Who must file?	6	Other refundable credits – line 61	31
Filing information for same-sex married co	ouples 7 📛	New York State, New York City, and Yonkers withheld – lines 62, 63, and 64	s tax
Credits for individuals and businesses	8 🖃		
Other forms you may have to file	12 📛	Check your withholding for 2015	
Filing status and items B through I	14 📛	Estimated tax payments – line 65	
Part-year resident income allocation works		Calculate your refund or the amount you ow	e 32 📛
Line instructions for Form IT-203	10 <u></u>	Refund options	32
lines 1 through 19	17 🚍	Payment options	33
New York additions and subtractions	23	Account information – line 73	34
Standard or itemized deduction and deperexemptions – lines 33 and 35	ndent 26 📛	Finish your return	36
New York State tax – line 38		Instructions for Form IT-203-ATT	37
		Instructions for Form IT-203-B	37
New York State household credit – line 39		Instructions for Form IT-203-D	40
New York State child and dependent care credit – line 41	28 💾	Additional information	43
New York State earned income credit – line	e 43 28 📛	School districts and code numbers	47
Income percentage – line 45	28 🖃	New York State Tax Table	51
Other New York State nonrefundable credits – line 47	28 🚍	New York State tax rate schedule	59
Net other New York State taxes – line 49		Tax computation – New York AGI of more than \$104,600	60
Part-year New York City resident tax – line	e 51 28 📛	Index inside ba	ack cover
Part-year resident nonrefundable		When to file/Important dates ba	ack cover 🚞
New York City child and dependent care credit – line 52	28	Need help? ba	ack cover
Yonkers taxes – lines 53 and 54	28 📇		

What's NEW for 2014?

General changes for 2014

Yonkers resident income tax surcharge

The Yonkers resident income tax surcharge has increased from 15% to 16.75%.

START-UP NY program

The START-UP NY program provides tax benefits to approved businesses that have located within tax-free NY areas and for certain employees of these businesses. The program is administered by Empire State Development (ESD). See our Web site for more information.

New reporting method for other addition and subtraction modifications

Taxpayers must now report the identifying information for *other* addition and subtraction modifications using new Form IT-225, *New York State Modifications*. The total amount of other additions and other subtractions will continue to be reported on Form IT-203, lines 22 and 29. However, the description and individual amounts for these modifications will no longer be shown in the *Identify* area of these lines but on Form IT-225. See page 23, Form IT-225, and its instructions.

Paid preparer exclusion code

Paid preparers must now enter either their New York Tax Preparer Registration Identification Number (NYTPRIN) or an exclusion code (if they are not required to register). See page 35 and our Web site.

• Signature requirements for e-filed returns

To make the process less burdensome for tax professionals and further reduce barriers to electronic filing, taxpayers are now allowed to electronically send their authorization to e-file their tax returns to their tax preparer. See our Web site for more information.

Additional minimum personal income tax repealed

The New York State and New York City additional minimum personal income taxes have been repealed. Therefore, Form IT-220, *Minimum Income Tax*, is obsolete for tax years beginning on or after January 1, 2014.

Cost of living adjustment

The New York State standard deduction and tax rate schedules have been adjusted to reflect the cost of living adjustment required under the Tax Law.

• Public Trust Act

Any taxpayer who is convicted, or a shareholder of an S corporation or partner in a partnership which is convicted, of an offense defined in New York State Penal Law Article 200 (*Bribery Involving Public Servants and Related Offenses*) or 496 (*Corrupting the Government*), or section 195.20 (*Defrauding the Government*), is not eligible for any tax credit allowed under Tax Law Article 9, 9-A, 32, or 33, or any business tax credits allowed under Tax Law Article 22. A *business tax credit allowed under Article 22* is a tax credit allowed to taxpayers under Article 9-A. See the instructions for Form IT-203-ATT, Line A, on page 37.

Metropolitan Commuter Transportation Mobility Tax (MCTMT) estimated tax payments for 2015

Beginning with tax year 2015, individuals who are subject to the MCTMT will be required to report and pay their MCTMT with their personal income taxes. Therefore, Form IT-2105 has been modified for tax year 2015 to allow taxpayers to make their estimated MCTMT and personal income tax payments together. See 2015 Form IT-2105 and our Web site.

Changes to existing credits

Accumulation distribution credit

The accumulation distribution credit for resident beneficiaries has been expanded to include a credit for income tax paid by the trust to another state, political subdivision, or the District of Columbia. See page 37.

Empire State commercial production credit

This credit has been extended through tax year 2016. Visit www.nylovesfilm.com and see Form IT-246, Claim for Empire State Commercial Production Credit, for information about this credit

Youth works tax credit

The New York Youth Works Tax Credit Program has been extended and expanded. See Form IT-635, *New York Youth Works Tax Credit*. For more information about the program, see the New York State Department of Labor Web site (at *www.labor.ny.gov*).

New credits

• Family tax relief credit

The advance payment for the 2014 family tax relief credit was mailed by the Tax Department to qualified taxpayers in the fall of 2014. Eligible taxpayers who did not receive their advance payment may apply for the credit on our Web site. For tax years 2015 and 2016, taxpayers will claim this credit when filling their tax returns. For more information about this credit (including eligibility), see page 8 and our Web site.

• Real property tax freeze credit

An advance payment for the real property tax freeze credit was mailed to qualified taxpayers in the fall of 2014. Additional payments will be sent out in 2015 and 2016. For more information on the credit (including eligibility), see page 9 and our Web site.

START-UP NY tax elimination credit

A new credit is available to approved businesses located in a tax-free NY area. The credit is based on the business's economic presence in the tax-free NY area. See Form IT-638, START-UP NY Tax Elimination Credit, and its instructions.

START-UP NY telecommunication services excise tax credit

A new credit is available to approved businesses located in a tax-free NY area that paid excise tax on telecommunication services. See Form IT-640, START-UP NY Telecommunication Services Excise Tax Credit, and its instructions.

What's NEW for 2014? (continued)

Manufacturer's real property tax credit

A new credit, equal to 20% of the real property taxes paid, is available to qualified New York manufacturers. The New York real property must be owned by the manufacturer and principally used for manufacturing. See Form IT 641, *Manufacturer's Real Property Tax Credit*, and its instructions.

• Hire a veteran credit

A new credit is available to a business that hires a qualified veteran on or after January 1, 2014. The credit may be claimed for tax years beginning on or after January 1, 2015, but before January 1, 2017. For more information, see TSB-M-13(9)C, (8)I.

Minimum wage reimbursement credit

A new refundable credit is available to a business that hires an eligible employee who is paid minimum wage during all or part of the tax year. See Form IT-639, *Minimum Wage Reimbursement Credit*, and its instructions.

New and revised income modifications

Incomplete gift non-grantor trust

A new addition modification must be made if you transferred property to an incomplete gift non-grantor trust for the income of the trust. A new subtraction modification is allowed to a beneficiary for income received from an incomplete gift non-grantor trust that terminated and distributed all assets before June 1, 2014. See TSB-M-14(3)I and the instructions for Form IT-225.

Addition modification for manufacturer real property taxes

A new addition modification must be made for any federal deduction for real property taxes if you also claimed the real property tax credit for manufacturers. See the instructions for Form IT-225.

Addition modification for excise tax on telecommunication services

A new addition modification must be made for any federal deduction for excise taxes on telecommunication services if you also claimed the START-UP NY telecommunication services excise tax credit. See the instructions for Form IT-225.

• START-UP NY wages

A new subtraction modification is allowed to an eligible employee working for an approved START-UP NY business. See TSB-M-13(6)I, the instructions for Form IT-225, and our Web site.

Volunteer firefighter or ambulance worker length of service award

A new subtraction modification is allowed for length of service awards paid to volunteer firefighters and ambulance workers that were included in their federal adjusted gross income. See the instructions for Form IT-225.

Small business modification

A new subtraction modification is allowed for a farm business or small business that employs one or more persons during the tax year, and has net farm or small business income of greater than zero but less than \$250,000. See the instructions for Form IT-225.

E-file information

E-file your return

Using software?

You must e-file if your software allows you to e-file your return. E-file is easy, safe, and allows you to get your refund faster. Most New Yorkers e-file.

You may also qualify for free electronic filing.

Pay a balance due by authorizing the Tax Department to withdraw the payment from your bank account. Authorize the payment when you e-file or after you file your return (using

the Make a Return Payment online service on our Web site). You may also pay with a credit card or submit a check or money order with Form IT-201-V, *Payment Voucher for Income Tax Returns*.

Visit our Web site at www.tax.ny.gov for more information.

File a valid return



Forms that have a year in the New York State map can only be used for that tax year.

Important reminder to file a complete return

You must complete all required schedules and forms that make up your return, and include all pages of those forms and schedules when you file. Submit **only** those forms and schedules that apply to your return, and be sure that you have made all required entries. Returns that are missing required pages or that have pages with missing entries are considered incomplete and cannot be processed, and may subject taxpayers to penalty and interest.

Entering whole dollar amounts

When entering amounts on your return, including on any credit forms, schedules, or other forms submitted with your New York return, enter **whole dollar amounts only** (zeros have been preprinted).

Use the following rounding rules when entering your amounts; drop amounts below 50 cents and increase amounts from 50 to 99 cents to the next dollar. For example, \$1.39 becomes \$1 and \$2.50 becomes \$3.

Common words and phrases

To save space and enhance clarity, these instructions may use common abbreviations, including:

EIC = earned income credit

federal AGI = federal adjusted gross income IRC = Internal Revenue Code

IRS = Internal Revenue Service

New York AGI = New York State adjusted gross income

NYS = New York State
NYC = New York City

Online Services

New York State Tax Department Online Services

Create an Online Services account and log in to:

- file certain returns and other tax forms
- make payments
- · view your filing and payment history
- get email notifications for refunds, bills, and notices
- · respond to bills and notices

Access is available 24 hours a day, 7 days a week.

www.tax.ny.gov

How do I fill in the forms?

Please follow these guidelines.

Use black ink only (no red or other color ink or pencils) to print or type all entries.

If you show a loss, place a minus sign **immediately to the left** of the loss amount. Do not use [] brackets or parentheses.

Mark an X to fill in boxes as appropriate. Do not use a check mark. Keep your Xs and numerals inside the boxes.

Do not write in dollar signs or commas when making entries.

Special symbols

Keep an eye out for the following icons or symbols. They will alert you to important new information and to areas where particular caution should be used.





New information

Caution

1099-G information

Need to know the amount of your 2013 New York State Tax refund?

We are no longer mailing Form 1099-G, Statement for Recipients of State Income Tax Refunds. If you need this information to complete your federal return:

- · check your paperwork
- go to Online Services at www.tax.ny.gov
- call (518) 457-5181

What you can find on our Web site

- · The most up-to-date information
- · Income tax Web File program
- · Free e-file options
- · Forms and instructions
- · Publications and other guidance
- Online services and account information
- · Change of address
- · Free tax return assistance information
- · How to resolve an issue
- · Taxpayer rights information
- · Subscription service sign-up

Visit our site to see other services and information.

How to get New York City forms

If you need to get NYC tax forms and instructions or information about NYC business taxes, contact the NYC Department of Finance:

Online - Visit www.nyc.gov/finance

By phone - From any of the five boroughs in New York City, call 311. From outside New York City, call **(212) 639-9675**.

How are nonresidents and part-year residents taxed?

If you were a nonresident of New York State, you are subject to New York State tax on income you received from New York State sources in 2014. If you were a resident of New York State for only part of 2014, you are subject to New York State tax on all income you received while you were a resident of the state and on income you received from New York State sources while

you were a nonresident. To compute the amount of tax due, use Form IT-203, *Nonresident and Part-Year Resident Income Tax Return.* You will compute a base tax as if you were a full-year resident, then determine the percentage of your income that is subject to New York State tax and the amount of tax apportioned to New York State.

Who must file?

New York State nonresidents and part-year residents

You must file Form IT-203 if you meet any of the following conditions:

- You have income from a New York source (see below and page 7) and your New York AGI (Federal amount column) is more than your New York State standard deduction. Complete Form IT-203, lines 1 through 31 and compare the line 31 Federal amount to your standard deduction from the table on page 26 of these instructions.
- You want to claim a refund of any New York State, New York City, or Yonkers income taxes withheld from your pay.
- You want to claim any of the New York State, New York City, or Yonkers refundable or carryover credits listed in the chart beginning on page 8.
- You were a part-year resident and you are subject to a separate tax on any lump-sum distributions for your resident period derived from or connected with New York sources (Form IT-230, Separate Tax on Lump-Sum Distributions). See Other forms you may have to file on page 12.
- You incurred a net operating loss (NOL) for New York State personal income tax purposes for the tax year, without incurring a similar NOL for federal income tax purposes.
 See New York State net operating loss on page 45 for more information.

Nonresidents - New York source income

For nonresidents *New York source income* is the sum (with adjustments for special accruals as defined on page 44) of income, gain, loss, and deduction from:

- real or tangible personal property located in New York State (including certain gains or losses from the sale or exchange of an interest in an entity that owns real property in New York State);
- services performed in New York State;
- a business, trade, profession, or occupation carried on in New York State; and
- a New York S corporation in which you are a shareholder (including installment income from an IRC 453 transaction).

New York source income also includes:

- your distributive share of New York State partnership income or gain;
- · your share of New York State estate or trust income or gain;
- lottery winnings won in the New York State lottery, if the prize was won on or after October 1, 2000, and the total proceeds of the prize are more than \$5,000;
- any gain from the sale, transfer, or other disposition of shares
 of stock in a cooperative housing corporation in connection
 with the grant or transfer of a proprietary leasehold, when the
 real property comprising the units of such cooperative housing
 corporation is located in New York State;

- any income you received related to a business, trade, profession, or occupation previously carried on in this state, whether or not as an employee, including but not limited to, covenants not to compete and termination agreements (for additional information, see Form IT-203-F, *Multi-Year Allocation Form*, and its instructions);
- in the case of a shareholder in an S corporation that has made the election to be a New York S corporation, and the S corporation has distributed an installment obligation under IRC section 453(h)(1)(A) to the shareholders, any gain recognized on the receipt of payments from an installment obligation for federal income tax purposes;
- in the case of a shareholder in an S corporation that has made the election to be a New York S corporation, and the S corporation has made an election under IRC section 338(h)(10), any gain recognized on the deemed asset sale for federal income tax purposes; and
- in the case of a shareholder in an S corporation that has made the election to be a New York S corporation, and that S corporation terminates its taxable status in New York, any income or gain recognized on the receipt of payments from an installment sale contract entered into when the S corporation was subject to tax in New York.

New York source income **does not include** the following income even if it was included in your federal adjusted gross income:

- certain pensions that are exempt from New York State taxation by reason of U.S. Code, Title 4, section 114 (see line 10 instructions on page 19), and annuities and pensions that meet the New York State definition of an annuity, unless the annuity is employed in or used as an asset of a business, trade, profession, or occupation carried on in New York State;
- interest, dividends, or gains from the sale or exchange of intangible personal property, unless they are part of the income you received from carrying on a business, trade, profession, or occupation in New York State;
- gambling winnings, other than lottery winnings won in the New York State lottery as described above, unless you are engaged in the business of gambling and you carry on that business in New York State;
- compensation you received for active service in the United States military (see Members of the armed forces on page 45);
- your income as a shareholder of a corporation that is a New York C corporation;
- compensation you received from an interstate rail carrier, interstate motor carrier, or an interstate motor private carrier for regularly assigned duties performed in more than one state;

- compensation you received from an interstate air carrier if 50% or less of that compensation is earned in New York State;
- compensation paid to you if (1) you are engaged on a vessel
 to perform assigned duties in more than one state as a pilot
 licensed under U.S. Code, Title 46, section 7101, or (2) you
 perform regularly assigned duties while engaged as a master,
 officer, or crewman on a vessel operating on the navigable
 waters of more than one state.

Part-year residents – New York source income

For part-year residents *New York source income* is the sum of the following with adjustments for special accruals as defined on page 44:

- all income reported on your federal return for the period you are a resident of New York State; and
- 2) the New York source income for the period you were a nonresident of New York State.

Additional notes to all filers

See Other forms you may have to file to make sure your tax return is complete.

See the credit charts on pages 8 through 11 to review credits available for nonresidents and part-year residents.

Does your child have **investment income** over \$2,000? It would be to your advantage to file a New York return for your child to report your child's investment income, since there will be no New York tax on the first \$3,100 of that income. When you file your federal return, report your child's investment income on federal Form 8615 (instead of federal Form 8814). If you file Form 8814, the amount of your child's investment income over \$2,000 that was included in your federal gross income will be reported in the *Federal amount* column of your Form IT-203 on your New York return and taxed at your rate.

Joint filing exception for some married taxpayers

If you are married and filing a joint federal income tax return but one spouse is a New York State resident and the other is a nonresident or part-year resident, you are required to file separate New York State returns. The resident must use Form IT-201, *Resident Income Tax Return*. The nonresident or part-year resident, if required to file a New York State return, must use Form IT-203. However, if you both choose to file a joint New York State return, use Form IT-201 and both spouses' income will be taxed as full-year residents of New York State.

Filing information for same-sex married couples

Same-sex married couples have the same state tax benefits and requirements as different-sex married couples filing and paying New York State personal income tax. In addition, as a result of the Supreme Court's decision *United States v. Windsor*, and IRS Revenue Ruling 2013-17, for federal tax purposes the IRS will recognize a marriage between a same-sex couple that is a legal marriage under the laws of the jurisdiction (either domestic or foreign) where the

marriage was performed. Therefore, you must determine your filing status using the general married filing status rules (see *Item A* on page 14).

The term *spouse* should be read as gender neutral and includes a person in a marriage with a same-sex spouse. The term *marriage* includes a marriage between same-sex spouses.

Credits for individuals

Key: ☐ indicates that this credit may be refunded to you, even if you owe no tax.

Credit	See Key above.	You may qualify for this credit if you:	Form
Accumulation distribution		are a beneficiary of a trust who received an accumulation distribution.	page 37*
Accumulation distribution (Part-year New York City)		are a beneficiary of a trust who received an accumulation distribution during the period you were a New York City resident.	IT-360.1
Alternative fuels		have unused credit for purchasing a new alternative-fuel vehicle or converting a vehicle to use alternative fuel, or have unused credit for investing in new clean-fuel vehicle refueling property.	IT-253
Alternative fuels and electric vehicle recharging property		placed in service alternative fuel vehicle refueling or electric vehicle recharging property in New York State.	IT-637
Child and dependent care (New York State)		are able to claim the federal child and dependent care credit. Part-year NYS residents: This credit may be refunded to you, even if you owe no tax.	IT-216
Child and dependent care (Part-year New York City)		are qualified to claim the NYS child and dependent care credit.	IT-216
Claim of right (New York State)		had a claim of right credit on your federal return for income that was subject to New York State tax on a prior year's return.	IT-257
Claim of right (New York City)		had a claim of right credit on your federal return for income that was subject to New York City tax on a prior year's return.	IT-257
Claim of right (Yonkers)		had a claim of right credit on your federal return for income that was subject to Yonkers tax on a prior year's return.	IT-257
Clean heating fuel		purchased bioheat that is used for space heating or hot water production for residential purposes.	IT-241
Conservation easement		own land that is subject to a conservation easement held by a public or private conservation agency.	IT-242
Defibrillator		purchased an automated external defibrillator machine.	IT-250
Earned income (New York State)		are allowed an earned income credit (EIC) on your federal income tax return. Part-year NYS residents: This credit may be refunded to you, even if you owe no tax.	IT-215
Earned income (Part-year New York City)		are allowed an EIC on your federal income tax return.	IT-215
Empire State child		have a spouse who qualifies to claim the Empire State child credit on their separately filed New York State resident return.	IT-213
Family tax relief		in 2012, were a New York State resident, filed Form IT-201 or IT-201-X listing a dependent child under age 17, had a New York AGI between \$40,000 and \$300,000, and had a tax liability of zero or greater.	See Note below.
Green building		had expenses for a building meeting certain environmental and energy standards.	DTF-630
Historic homeownership rehabilitation		had qualified rehabilitation expenditures made with respect to a qualified historic home located in New York State.	IT-237
Household (New York State)		cannot be claimed as a dependent on another taxpayer's federal return and your federal adjusted gross income (AGI), Federal amount column, is not over \$32,000 (\$28,000 if filing as single).	page 27*
Household (New York City)		cannot be claimed as a dependent on another taxpayer's federal return and your federal AGI, <i>Federal amount</i> column, is not over \$22,500 (\$12,500 if filing as single).	IT-360.1
Long-term care insurance		paid premiums during the tax year for a long-term care insurance policy.	IT-249
Lump-sum distribution		received a federal lump-sum distribution while a New York State resident that was taxed by a specified jurisdiction outside New York State.	IT-112.1
Nursing home assessment		paid an amount directly relating to the assessment imposed on a residential health care facility located in New York State.	IT-258

^{*} See this page in the instructions. There is no form for this credit.

Note: These were advance payments mailed in the fall of 2014. For more information, see our Web site.

Credits for individuals (continued)

Key: □ indicates that this credit may be refunded to you, even if you owe no tax.

Credit	See Key above.	You may qualify for this credit if you:	Form
Property tax freeze		are a New York State homeowner (outside of New York City) who is eligible for the STAR property tax exemption.	See Note below.
Residential fuel oil storage tank		have unused credit for replacing or installing a residential fuel oil storage tank.	page 37*
School tax (Part-year New York City)		are a part-year New York City resident and you cannot be claimed as a dependent on another taxpayer's federal return. You may apply for this credit even if you don't have to file Form IT-203. You do not have to file Form NYC-210 if you are claiming this credit on Form IT-203.	NYC-210
Solar energy system equipment		purchased or leased solar energy system equipment and installed it at your principal residence in New York State.	IT-255
Solar and wind energy		have unused credit for purchasing and installing a solar or wind energy system.	page 37*
Taxes paid to another state or jurisdiction		received income during your New York State resident period from outside New York State that was taxed by a jurisdiction outside New York State.	IT-112-R
Taxes paid to Canada		received income during your New York State resident period from Canada that was taxed by a province of Canada.	IT-112-C

^{*} See this page in the instructions. There is no form for this credit.

Note: These were advance payments mailed in the fall of 2014. For more information, see our Web site.

Credits for businesses

Key: $\ \square$ indicates that this credit may be refunded to you, even if you owe no tax.

Credit	See <i>Key</i> above.	You may qualify for this credit if you or your business:	Form
Alternative fuel	s	have unused credit for purchasing a new alternative-fuel vehicle or converting a vehicle to use alternative fuel, or have unused credit for investing in new clean-fuel vehicle refueling property.	IT-253
Alternative fuel and electric vehicl recharging propert	е	placed in service alternative fuel vehicle refueling or electric vehicle recharging property in New York State.	IT-637
Beer productio	n 🗖	is a registered beer distributor that produced 60,000,000 or fewer gallons of beer in New York State in the tax year.	IT-636
Biofuel productio	n 🗖	produced biofuel at a biofuel plant located in New York State.	IT-243
Brownfield credit	s 🗖	was issued a certificate of completion by the New York State Department of Environmental Conservation (DEC) under the Brownfield Cleanup Program.	IT-611 IT-611.1 IT-612 IT-613
Clean heating fue	el 🗆	purchased bioheat that is used for space heating or hot water production for residential purposes.	IT-241
Conservatio easemer	_	own land that is subject to a conservation easement held by a public or private conservation agency.	IT-242
Defibrillato	r	purchased an automated external defibrillator machine.	IT-250
Economic Transformatio and Facility Redevelopmer Prograr	nt	was issued a certificate of eligibility by Empire State Development (ESD) admitting you into the Economic Transformation and Facility Redevelopment Program.	IT-633
Empire Stat commercial productio		had expenses for the production of certain qualified commercials.	IT-246
Empire State filr productio		had expenses for the production of certain qualified films and television shows.	IT-248
Empire State filr post-productio		had expenses for the post-production of certain qualified films and television shows.	IT-261
Empire State Job Retention Prograr		was issued a certificate of eligibility by Empire State Development (ESD) under the Jobs Retention Program.	IT-634
Empire zone (EZ) capita	al 🗆	made investments or contributions to an EZ business or project, or have an unused EZ capital tax credit from a prior year.	IT-602
EZ employment incentiv	е 🗖	acquired, built, or erected property for which an EZ investment credit is allowed.	IT-603
EZ investmer	nt 🗆	is EZ-certified and placed qualified property in service in an EZ.	IT-603
EZ wag	e 🗆	is EZ-certified and paid wages to employees within the EZ.	IT-601
Employment incentiv		put property in service that qualified for the investment credit.	IT-212-ATT
Employment of person with disabilitie		employed persons with disabilities.	IT-251
Excelsior job	s 🗖	was issued a certificate of eligibility by Empire State Development (ESD) under the Excelsior Jobs Program.	IT-607
Farmers' school ta	х 🗆	are in the farming business and paid school taxes on agricultural property in New York State.	IT-217
Financial services industr EZ employment incentiv		is a financial services industry (FSI) business that was allowed an FSI EZ investment credit.	IT-605
Financial service industry EZ investmer		is an FSI business that placed qualified property in service in an EZ.	IT-605
Financial services industr employment incentiv		put property in service that qualified for the FSI investment credit.	IT-252-ATT
Financial service industry investmen		is an FSI business that placed qualified property in service in New York State.	IT-252
Green buildin	g	had expenses for a building that meets certain environmental and energy standards.	DTF-630

Credits for businesses (continued) Key: □ indicates that this credit may be refunded to you, even if you owe no tax.

	Credit	See <i>Key</i> above.	You may qualify for this credit if you or your business:	Form
Hist	oric barn rehabilitatio	n	paid or incurred expenses to restore a historic barn in New York State.	IT-212-ATT
	Investmen	t 🗆	placed qualified property in service in New York State.	IT-212
Lor	ng-term care insurance	е	paid premiums during the tax year for a long-term care insurance policy.	IT-249
	Low-income housing	g 🗖	had construction or rehabilitation expenses for eligible rent-restricted housing.	DTF-624
NEW S	Manufacturer rea	_	is a qualified New York manufacturer that paid eligible real property taxes.	IT-641
ENEW?	Minimum wag reimbursemen		paid wages at the New York State minimum wage rate to students who are 16 to 19 years old.	IT-639
	New York Youth Work		was issued a certificate of eligibility by New York State Department of Labor under the New York Youth Works Tax Credit Program.	IT-635
	QETC capita	ı 🗆	held investments in a qualified emerging technology company (QETC).	DTF-622
	QETC employmen	t 🗆	is a QETC company that paid wages to full-time employees.	DTF-621
QE	ZE real property taxes	s 🛚	is a qualified empire zone enterprise (QEZE) that paid eligible real property taxes.	IT-606
	QEZE tax reduction	n 🗆	is a QEZE that meets the employment requirements.	IT-604
	Rehabilitation o		had qualified expenses related to the rehabilitation of a certified historic structure located in New York State.	IT-238
	Security office training		employed qualified security officers and received a certificate from the New York State Office of Homeland Security.	IT-631
n	Special additiona nortgage recording ta		paid the special additional mortgage recording tax.	IT-256
NEW?	START-UP N' telecommunication services excise ta:	n _	is an approved START-UP NY business and paid excise tax on telecommunication services.	IT-640
NEW?	START-UP NY ta elimination		is an approved START-UP NY business operating in a tax-free NY area.	IT-638
	Taxicabs and livery service vehicles accessible to	s O	have unused credit for upgrading a vehicle so that it is accessible to persons with disabilities. (For costs incurred before January 1, 2011.)	IT-239
	persons with disabilities	s	had costs associated with the purchase or upgrading of a vehicle that is accessible to persons with disabilities. (For costs incurred on or after January 1, 2011.)	
	Temporary deferra nonrefundable payou		deferred certain nonrefundable credits in 2010, 2011, or 2012.	IT-501
	Temporary deferra refundable payou		deferred certain refundable credits in 2010, 2011, or 2012.	IT-502
	Unincorporated business tax (UBT (Part-year New York City)	is a New York City business that filed Form NYC-202 or NYC-202S and paid UBT; or was a partner in a New York City partnership that filed Form NYC-204 and paid UBT; or was a beneficiary of an estate or trust that filed Form NYC-202EIN and paid UBT.	IT-219
	Zone equivalent area (ZEA) wage		has an unused credit from a prior year for wages paid to employees within a ZEA.	IT-601.1

Other forms you may have to file

Form IT-203-ATT Other Tax Credits and Taxes Attachment to Form IT-203	To report any other New York State taxes you are subject to, or to claim credits other than those reported on Form IT-203. For more information, see the instructions for Form IT-203-ATT.
Form IT-201-V Payment Voucher for Income Tax Returns	To make a payment by check or money order. For more information, see Form IT-201-V.
Form IT-203-B Nonresident and Part-Year Resident Income Allocation and College Tuition Itemized Deduction Worksheet	To allocate wages to New York, report living quarters maintained in New York State during any part of the tax year, and to compute your college tuition itemized deduction.
Form IT-203-C Nonresident or Part-Year Resident Spouse's Certificate	To allow a spouse with no New York source income, in the case of married nonresidents and part-year residents who are required to file a joint return, the option to not sign the joint return and to not be held liable for any tax, penalty, or interest due.
Form IT-203-D Nonresident and Part-Year Resident Itemized Deduction Schedule	To claim the New York itemized deduction. For more information, see the instructions for Form IT-203-D.
Form IT-203-F Multi-Year Allocation Form	To allocate income to New York, includable in federal AGI, attributable to past employment in New York, and to report stock option income.
NEW York State Modifications	To report New York State addition and subtraction modifications to federal AGI other than those specifically listed on Form IT-203. For more information, see page 23 and the instructions for Form IT-225.
Form IT-230 Separate Tax on Lump-Sum Distributions	To compute tax due if you used federal Form 4972 to compute your federal tax on a lump-sum distribution from a qualified retirement plan. For more information, see the instructions for Form IT-230.
Form IT-360.1 Change of City Resident Status	To compute the tax due if you changed your New York City or Yonkers resident status during the year. You must pay the New York City income tax or Yonkers resident income tax surcharge for the part of the year that you lived in New York City or Yonkers. For more information, see the instructions for Form IT-360.1.
Form IT-2105 Estimated Tax Payment Voucher for Individuals	To pay estimated tax for 2015 if you expect to owe at least \$300 of New York State or New York City or Yonkers income tax after deducting tax withheld and credits you are entitled to claim or owe any amount of MCTMT. For more information, see the instructions for Form IT-2105.
Form Y-203 Yonkers Nonresident Earnings Tax Return	To compute the tax due if you were not a Yonkers resident for 2014 but you earned wages or had self-employment income from within Yonkers, and you have to file a New York State income tax return. For more information, see the instructions for Form Y-203.
Form IT-203-X Amended Nonresident and Part-Year Resident Income Tax Return	To amend a previously filed New York State income tax return. Generally, an amended return claiming credit for, or a refund of, an overpayment must be filed within three years of the date that the original return was filed, or within two years of the date that the tax was paid, whichever is later. However, if you file an amended federal return, you must also file an amended New York State return within 90 days from the date you amend your federal return.
	You must also file an amended return to correct any error on your original state return and to report changes made on your federal return by the IRS. You must report such changes to the New York State Tax Department within 90 days from the date the IRS makes its final determination.
	In addition, you must use Form IT-203-X to file a protective claim or to report a net operating loss (NOL) carryback.
	For more information, see <i>Amending your return</i> on page 46 and the instructions for Form IT-203-X.

Step 1 – Complete the taxpayer information section

Name and address

Write the following in the spaces provided:

- Name: First name, middle initial, and last name for you, and, if you are filing a joint return, your spouse.
- Mailing address: PO box or street address, city, state, and ZIP code where you wish to receive your mail (refund and correspondence).

If you are required to file Form IT-203-C (see page 12), only enter the name of the spouse with New York source income.

Foreign addresses

Enter the information in the following order: city, abbreviation for the province or state, postal code (follow the country's practice), and country. Do not abbreviate the country name.

Taxpayer's permanent home address

If your mailing address is different from your permanent home address (for instance, you use a PO box), enter your permanent home address.

Part-year residents

Your permanent home address is the address of the dwelling place in New York State that you occupied last in the tax year, whether you or your spouse own or rent it.

- If you moved **into** the state, enter your permanent home address as of December 31, 2014. If you moved out of the state prior to December 31, 2014, enter as your permanent home address the address of the New York State residence you occupied last in 2014.
- · If you use a paid preparer and you use the preparer's address as your mailing address, enter the address of your permanent home in the space provided.
- If you are a permanent resident of a nursing home, enter the nursing home address.
- · If you are in the armed forces and your permanent home was in New York State when you entered the military, enter your New York permanent home address regardless of where you are stationed.
- · If you are married and maintain separate New York State residences and are filing separate New York State returns, enter as your permanent home address the address of your own residence.

Nonresidents

Enter the address of your residence outside New York State that you consider to be your domicile and your permanent place of abode if it is different from your mailing address. For definitions of domicile and permanent place of abode, see page 43.

If you moved into New York State after December 31, 2014, enter the address of the residence that you maintained during 2014 outside New York State that you considered to be your domicile and your permanent place of abode.

Dates of birth and social security numbers

Enter your date(s) of birth and social security number(s) in the same order as your names.

If you are required to file Form IT-203-C, include both your and your spouse's social security number.

New York State county of residence

Part-year residents

Enter the county of the last residence where you lived in New York State. If you lived in New York City, use one of the following county names:

> If you live in use county Bronx **Bronx** Brooklyn **Kings** Manhattan New York Queens Queens Staten Island Richmond

Nonresidents

Enter the abbreviation **NR** in the county space.

School district name and code

Part-year residents

Enter the correct code number and the name of your school **district**. This is the district where you were a resident on December 31, 2014, or the district where you were a resident of New York before you moved out of the state. School districts and code numbers are on pages 47 through 50. If you do not know the name of your school district, contact your nearest public school.

You must enter your school district name and code number even if you were absent from the school district temporarily, if the school your children attended was not in your school district, or if you had no children attending school. Incorrect district names and code numbers may affect school aid.

Nonresidents

Enter the abbreviation NR in the school district name box. Leave the code box blank.

Decedent information

If the taxpayer whose name is listed **first** on the return died after December 31, 2013, and before you filed your return, enter the date of death in the boxes labeled *Taxpayer's date of death*, in month, day, and last two digits of year order. If the taxpayer whose name is listed second died after December 31, 2013, and before you filed your return, enter the date of death in the boxes labeled Spouse's date of death.

In addition, you must make the appropriate entry at item F if you qualify for an automatic 90-day extension of time to file your return because your spouse died within 30 days before the due date of your return (see page 15).

Also see Deceased taxpayers on page 44.



Step 2 - Select your filing status and complete items B through I

Item A

In nearly all cases you must use the same filing status that you used on your federal return. If you did not have to file a federal return, use the filing status you would have used if you had filed.

The only exceptions to this rule apply to married individuals who file a joint federal return. If you filed a joint federal return, see below. All others, go to item B.

If you filed a joint federal return and:

- 1) both spouses are nonresidents and both have New York source income, or
- 2) one spouse is a part-year resident and the other is a nonresident with New York source income, or
- 3) both spouses are part-year residents,

you must file a joint New York State return using filing status 2. Both spouses must sign the return and will generally be jointly and individually liable for the entire tax, penalty, or interest due. This means that if one spouse does not pay the tax due, the other may have to.

If you meet one of the preceding three conditions but are unable to file a joint New York return because:

- 1) the address or whereabouts of your spouse is unknown, you can demonstrate that reasonable efforts have been made to locate your spouse, and good cause exists for the failure to file a joint New York return, or
- 2) your spouse refuses to sign a joint New York return, reasonable efforts have been made to have your spouse sign a joint return, there exists objective evidence of alienation from your spouse such as judicial order of protection, legal separation under a decree of divorce or separate maintenance, or living apart for the twelve months immediately preceding application to file a separate return or commencement of an action for divorce or commencement of certain family court proceedings, and good cause exists for the failure to file a joint New York return.

you may file a separate New York return using filing status 3.

If you filed a joint federal return and:

- 1) both spouses are nonresidents but only one has New York source income, or
- 2) one spouse is a part-year resident and the other is a nonresident with no New York source income,

you must file a joint New York State return using filing status 2 and include in the *Federal amount* column the joint income as reported on your federal income tax return. However, only the spouse with New York source income (or the part-year resident spouse) should sign Form IT-203. That spouse must also complete Form IT-203-C, Nonresident or Part-Year Resident Spouse's Certification (see Other forms you may have to file), and submit it with your Form IT-203. In this case, any refund or notice of tax, penalty, or interest due will be issued only in the name of the spouse required to sign Form IT-203.

If you filed a joint federal return and one spouse is a New York State resident and the other is a nonresident or part-year resident, you are required to file separate New York State returns. The resident must use Form IT-201. The nonresident or part-year resident, if required to file a New York State return, must use Form IT-203. However, if you both choose to file a joint New York State return, use Form IT-201; both spouses' income will be taxed as full-year residents of New York State.

Item B

If you itemized your deductions on your 2014 federal income tax return, mark an X in the Yes box. If you claimed the standard deduction on your federal return, mark an **X** in the **No** box.

Item C

If you can be claimed as a dependent on another taxpayer's federal return, you must mark an **X** in the **Yes** box. You must mark the **Yes** box even if the other taxpayer did not claim you as a dependent. For example, if another taxpayer was entitled to claim you as a dependent on his or her federal return, but chose not to so that you can claim the federal education credit, you must mark the Yes box.

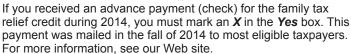
Item D1

If you marked Yes on federal Schedule B, then mark an X in the Yes box.

Item D2 Yonkers residents and part-year residents only: NEW

If you received a check for the property tax freeze credit, you must mark an **X** in the **Yes** box and enter the amount you received. The payment was generally mailed in the fall of 2014. For more information, and to determine your amount, see our Web site.

Item D3 All taxpayers: NEW



Yonkers residents: Your part-year Yonkers resident tax could be overstated if you do not mark the appropriate box in items D2 and D3 above.

Item E

New York City part-year residents only:

Enter in the applicable box the number of months you and your spouse (if filing a joint return) lived in New York City during 2014.

We need this information to verify your New York City school tax

All other taxpayers should leave the boxes at item E blank.

Item F

If you qualify for one or more of the special conditions below, enter the specified 2-character code(s).

Code A6 Build America Bond (BAB) interest

Enter this code if you included BAB interest in your federal AGI. For additional information, see TSB-M-10(4)I, *Treatment* of Interest Income from Build America Bonds, available on our Web site.

Code C7 Combat zone

Enter this code if you qualify for an extension of time to file and pay your tax due under the combat zone or contingency operation relief provisions. See Publication 361, New York State Income Tax Information for Military Personnel and Veterans.



Code D9 Death of spouse

Enter this code if you qualify for an automatic 90-day extension of time to file your return because your spouse died within 30 days before the due date of your return.

Code K2 Combat zone, killed in action (KIA)

Enter this code if you are filing a return on behalf of a member of the armed forces who died while serving in a combat zone. See Publication 361 for information on filing a claim for tax forgiveness.

Code E3 Out of the country

Enter this code if you qualify for an automatic two-month extension of time to file your federal return because you are out of the country. For additional information, see When to file/Important dates on the back cover.

Code E4 Nonresident aliens

Enter this code if you are a U.S. nonresident alien for federal income tax purposes and you qualify to file your federal income tax return on or before June 15, 2015. The filing deadline for your New York return is also June 15, 2015.

Code E5 Extension of time to file beyond six months

Enter this code if:

- 1) You qualify for an extension of time to file beyond six months under section 157.3(b)(1) of the personal income tax regulations because you are outside the United States and Puerto Rico, or you intend to claim nonresident status under section 605(b)(1)(A)(ii) of the Tax Law (548-day rule). If you qualify under section 157.3(b)(1)(i) of the personal income tax regulations, submit a copy of the letter you sent to the IRS to request the additional time to file.
- 2) You received a federal extension to qualify for the federal foreign earned income exclusion and/or the foreign housing exclusion or deduction. Submit a copy of the approved federal Form 2350, Application for Extension of Time to File U.S. Income Tax Return.

Code M2 Military spouse exempt income

Enter this code if you had exempt income under the federal Military Spouses Residency Relief Act (Public Law 111-97). For additional information, see TSB-M-10(1)I, Military Spouses Residency Relief Act, available on our Web site.

Code 56 Losses from *Ponzi-type* fraudulent investment arrangements

Enter this code if you had a Ponzi-type fraudulent investment arrangement and are reporting a federal and New York State theft loss deduction (itemized deduction) using the federal safe harbor rules. Also submit a copy of your federal Form 4684, Casualties and Thefts, and a copy of the statement made in accordance with federal Revenue Procedure 2009-20.



Failure to complete item G or item H, whichever applies, may result in a delay in the processing of your return.

Item G

New York State part-year residents

If you were a New York State resident for part of the year, enter the date you moved and mark an **X** in the box that describes your situation on the last day of the tax year.

Item H

New York State nonresidents

Did you maintain living quarters in New York State?

If you or your spouse had living quarters available for your use in New York State during any part of 2014 (whether or not you personally used those living quarters for any part of the year), mark an **X** in the **Yes** box and complete Schedule B on Form IT-203-B.

These living quarters would include a house, apartment, co-op or any other living quarters that are suitable for year-round use, maintained or paid for by you or your spouse, or any New York State living quarters maintained for your primary use by another person, family member or employer.

For an example of living quarters maintained for your primary use, see the instructions for Form IT-203-B, Schedule B.

Note: If you marked the Yes box, and you spend 184 days or more (any part of a day is a day for this purpose) in New York State, you may be considered a resident for New York State income tax purposes. The determination of residency is based on the facts and circumstances of your own situation. See the definitions of Resident, Nonresident, and Part-year resident in these instructions and the Nonresident Audit Guidelines available on our Web site.

In addition, if you marked the Yes box and the living quarters were located in New York City or Yonkers, you may also be considered a resident of New York City or Yonkers for income tax purposes.

If you meet the definition of a resident of New York State, New York City, or Yonkers, you may not file Form IT-203. You must file Form IT-201, Resident Income Tax Return.

If you are in the military and did not maintain a permanent place of abode within the state, submit a statement to that effect with your return (see Publication 361, New York State Income Tax Information for Military Personnel and Veterans).

Item I

Enter the required information for each **dependent** for whom you claimed an exemption on federal Form 1040 or 1040A. Also enter the required information for any dependent for whom you were entitled to claim an exemption on your federal return but chose not to (see Example below). If you did not have to file a federal return, enter the required information for each dependent for whom an exemption would be allowed for federal income tax purposes.

Example: You were entitled to claim your daughter as a dependent on your federal return but chose not to in order to allow her to claim a federal education credit on her federal tax return; you may still claim her as a dependent on your New York State return.

If you have more than 6 dependents, submit a separate piece of paper marked Form IT-203- item I continued, and enter the required information for the additional dependents on that paper (be sure to include your name and social security number at the top of each sheet).

Note: If you are married filing a joint federal return but are required to file separate returns for New York State (see page 7), complete item I as if you had filed separate federal returns.



Step 3 – Enter your federal income and adjustments

Overview

The purpose of lines 1 through 19 is to determine the portion of your federal AGI that is subject to New York State tax, before certain adjustments. This portion includes any items of income you received as a nonresident from New York State sources plus, if you were a resident of New York State for part of the year, any items you received from any source while you were a resident.

Federal amount column

Enter the amount reported on your federal return for each item of income or adjustment. In general, you must report income as it appears on your federal return. (If you did not file a federal return, report the amounts you would have reported as if you had filed a federal return.)

However, if you are subject to the special accrual rules, either as a full-year nonresident or a part-year resident, also include all items you would have to include as if you filed a federal return on the accrual basis. See Special accruals on page 44.

If you file a joint federal return but must file a separate return for New York State, calculate the Federal amount column as if you had filed a separate federal return.

New York State amount column

Nonresidents

Enter all the income included in the Federal amount column that you received from New York State sources.

Part-year residents

Enter the total of (a) your New York State source income for the part of the year you were a nonresident, and (b) the income included in the Federal amount column that you received from all sources earned while you were a New York State resident. Complete the Part-year resident income allocation worksheet below to determine your New York State source income.

Part-year resident income allocation worksheet

	Adjusted gross income		Federal income (all sources)	New Yor nonreside		New York State resident period	Totals
	Married persons filing separate New York Stat returns should complete separate worksheets		Column A Income from federal return	Column B Income from Column A for nonresident period	Column C Income from Column B from NYS sources	Column D Income from Column A for resident period	Column E (C + D)
1	Wages, salaries, tips, etc	1					
2	Taxable interest income	2					
3	Ordinary dividends	3					
4	Taxable refunds, credits or offsets of						
	state and local income taxes	4					
5	- 3	5					
6	Business income or loss (from federal						
	Schedule C or C-EZ)	6					
7	Capital gain or loss	7					
8	Other gains or losses (from federal Form 4797)	8					
9	Taxable amount of IRA distributions	9					
10	The second of th	10					
11							
	S corporations, trusts, etc. (from federal						
	Schedule E)	11					
12	Rental real estate included in line 11						
	(federal amount) 12						
13	Farm income or loss (from federal Schedule F)						
14	P	14					
15		15					
16		16					
17		17					
18		18					
19	Federal adjusted gross income						
	(subtract line 18 from line 17; see instructions below)	19					

The combined total of Columns B and D should equal the total of Column A unless you have capital gains or losses. Add the amounts in Column C and D for each line of the worksheet above and transfer the total to the corresponding line of Form IT-203 in the New York State amount column.

Instructions for Part-year resident income allocation worksheet

If you moved into or out of New York State during 2014, use the Part-year resident income allocation worksheet on page 16 along with the specific line instructions for Form IT-203 beginning below to determine your New York State source income for the entire tax year.

Enter only whole dollar amounts (see page 5).

Resident period is the period you were a New York State resident; nonresident period is the period you were a New York State nonresident.

Column A

Enter the amounts you reported on your federal return. Include items you would have to include if you were filing a federal return on the accrual basis.

Column B

Enter that portion of the Column A amount that you received during your nonresident period. If you moved into New York State, include items you would have to report if you were filing a federal return on the accrual basis for the period before you changed your resident status.

Column C

Enter that portion of the Column B amount that you received during your nonresident period from:

- · services you performed in New York State (for example, wages, salaries, termination agreements, covenants not to compete, stock options, and stock appreciation rights);
- · property located in New York State: and
- businesses, trades, professions, or occupations conducted in New York State.

If you earned salary or wages both inside and outside of New York State, you must complete Schedule A on Form IT-203-B to determine the amount that is allocable to New York State. Enter that amount in Column C. See the instructions for Form IT-203-B for more information.

See Form IT-203-F, Multi-Year Allocation Form, if you received income from a termination agreement, covenant not to compete, stock option, restricted stock, or stock appreciation right.

Column D

Enter that portion of the Column A amount that you received during your resident period. If you moved out of New York State, include items you would have to report if you were filing a federal return on the accrual basis for the period before you changed vour resident status.

Transfer the amounts in Column A to the corresponding lines on Form IT-203 in the Federal amount column.

Transfer the amounts in Column E to the corresponding lines on Form IT-203 in the New York State amount column.

Example 1: You moved from Indiana to New York State on August 15, 2014. On your federal return, you report \$35,000 in total wages. Of this amount, you earned \$12,000 while you were a New York State resident. On line 1, you would enter \$35,000 in Column A, \$23,000 in Column B, \$0 in Column C (you earned no income in New York State prior to the move), \$12,000 in Column D, and \$12,000 in Column E.

Example 2: You moved from New York State to Georgia on June 10, 2014. On June 1, 2014, your employer awarded you a guaranteed bonus of \$2,000 that it paid to you on July 1, 2014. You must enter the \$2,000 bonus in Column D, line 1, since this is income accruable to your resident period.

Example 3: You moved from New Jersey to New York State on May 10, 2014. You own stock in the XYZ Corporation which, on May 1, 2014, declared a \$1,000 dividend payable on June 1, 2014. You also received \$500 a month from rental property located in New York which you sold on April 30, 2014. You must report the \$1,000 dividend income in Column B on line 3, since this is income accruable to the nonresident period. You would report the rental income in Column B and in Column C on line 11. since you derived this income from New York State sources during your nonresident period.

Line instructions for Form IT-203

Line 1 - Wages, salaries, tips, etc.

Federal amount column

Enter the total of all wages, salaries, fees, commissions, bonuses, tips, fringe benefits, etc., you reported on your 2014 federal return. Generally, the amount you enter should be shown in box 1 of your federal Form(s) W-2, Wage and Tax Statement. However, you must include all of these items even if your employer did not report them on a wage and tax statement or other income statement.

New York State amount column

Enter that part of the federal amount that represents services performed in New York State as a nonresident. This amount cannot exceed the amount entered in the Federal amount column.

Part-year residents

Also add that part of the federal amount that you earned while a resident.

Allocation of nonresident income earned partially in **New York State**

If you earned your salary or wages both inside and outside of New York State, you must determine the amount that is allocable to New York State. This is not necessarily the amount shown in the State wages, tips, etc. box on your Form(s) W-2. To correctly determine your income earned in New York State, use one of the following methods:

- To allocate income that does not depend directly on the volume of business transacted (for example, wages), complete Schedule A, Allocation of wage and salary income to New York State, on Form IT-203-B to determine the amount earned in New York State. See page 37. Also see the caution
- To allocate income from a termination agreement, covenant not to compete, stock option, restricted stock, or stock appreciation right, complete Form IT-203-F to determine the amount to allocate to New York State.



 To allocate income that depends entirely on the volume of business transacted, as in the case of a salesperson working on commission, divide your volume of business transacted in the state by your total volume of business transacted both in and out of New York State. (The location where the services or sales activities were actually performed determines where business is transacted.) Multiply your total income subject to allocation by this percentage. This is the amount allocated to New York State. Submit a schedule with your return showing how you computed this allocation.

If you allocate your personal service income differently, submit a separate schedule showing complete details.

Failure to complete Schedule A of Form IT-203-B (and Form IT-203-F, if applicable) and submit it with your return will delay the processing of your return and could result in penalties and interest being charged.

Line 2 - Taxable interest income

Federal amount column

Enter the amount you reported on your federal return.

New York State amount column

Enter that part of the federal amount that you received as a nonresident from a business, trade, profession, or occupation carried on in New York State. If the business is carried on both in and out of New York State, see the instructions for line 6.

Part-year residents

Also add that part of the federal amount that you earned while you were a resident.

Line 3 – Ordinary dividends

Federal amount column

Enter the amount you reported on line 9a of your federal return.

New York State amount column

Enter that part of the federal amount that you received as a nonresident from a business, trade, profession, or occupation carried on in New York State. If the business is carried on both in and out of New York State, see the instructions for line 6.

Part-year residents

Also add that part of the federal amount that you earned while you were a resident.

Line 4 – Taxable refunds, credits, or offsets of state and local income taxes

Federal amount column

Enter the amount you included as income on your federal return. Also enter this amount on line 24, Federal amount column.

New York State amount column

Enter that part of the federal amount that was derived from or connected with New York State sources as a nonresident. Also enter this amount on line 24, New York State amount column.

Part-year residents

Also add that part of the federal amount that you received while you were a resident. Include this amount on line 24, New York State amount column.

Line 5 – Alimony received

Federal amount column

Enter the amount you reported on your federal return.

New York State amount column

Do not enter alimony you received as a nonresident.

Part-year residents

Enter that part of the federal amount that you received while you were a resident.

Line 6 – Business income or loss

Federal amount column

Enter the amount you reported on your federal return and submit a copy of your federal Schedule C or Schedule C-EZ.

New York State amount column

Enter that part of the federal amount that you received as a nonresident from a business, trade, or profession you carried on in New York State.

Part-year residents

Also add that part of the federal amount that you received while you were a resident.

Business carried on in New York State

Your business, trade, profession, or occupation (not including personal service as an employee) is carried on in New York State if you have, maintain, operate or occupy desk space, an office, a shop, a store, a warehouse, a factory, an agency or other place in New York State where you regularly carry on your affairs, or transact your business, with a fair measure of permanency and continuity. This definition is not exclusive.

Business carried on both in and out of New York State

If you carry on your business, trade, or profession both in and out of New York State, and you maintain accounts clearly reflecting income from the New York operations, enter the net profit or loss from business carried on in New York State.

If the business's books do not clearly reflect income from New York operations, you must allocate the income according to a prescribed formula or an approved alternative method. Complete Form IT-203-A, Nonresident Business Allocation Schedule, and submit it with Form IT-203. If you submit an alternative method for allocation, submit all information about your own method of allocation, along with Form IT-203-A (see the instructions for Form IT-203-A).

Passive activity loss

Complete and submit Form IT-182, Passive Activity Loss Limitations for Nonresidents and Part-Year Residents, to report any passive activity losses from New York sources.

New York City businesses

If you are self-employed and carry on a business, trade, or profession in New York City, you may have to file New York City's Form NYC-202, Unincorporated Business Tax Return for Individuals and Single-Member LLCs, or Form NYC-202S, Unincorporated Business Tax Return for Individuals. See How to get New York City forms on page 5. New York State does not administer the New York City unincorporated business tax. You must file your Form NYC-202 or NYC-202S at the address specified on that form; do not submit it with your state return.

Line 7 – Capital gain or loss

Federal amount column

Enter the amount you reported on your federal return. Submit a copy of federal Schedule D, if required for federal purposes, and any related schedules. If the copy of federal Schedule D contains gains or losses from the sale of real property, please note on the schedule the state(s) where the property is located.

New York State amount column

Enter your New York capital gain or loss as a nonresident. To compute this amount, use a copy of federal Schedule D (Form 1040) as a worksheet, and the federal provisions for computing capital gains and losses only for transactions that were from New York sources. If you have a net capital loss for New York State purposes the loss is limited to \$3,000 (\$1,500 if you are married and filing separately) on your New York State return. You must treat any balance of a loss in excess of the amount claimed on your 2014 return as a carryover loss on returns for later years.

Capital gains and losses from New York State sources (New York State amount column) include:

- capital gains or losses derived from real or tangible personal property located within New York State, whether or not connected with a trade or business (including all or a portion of the gain or loss from the sale or exchange of an interest in an entity if the entity owns real property in New York State and the real property has a fair market value that equals or exceeds 50% of the fair market value of the assets the entity has owned for at least two years as of the date of the sale or exchange; for additional information, see TSB-M-09(5)I, Amendment to the Definition of New York Source Income of a Nonresident Individual);
- any gain from the sale, transfer, or other disposition of shares of stock in a cooperative housing corporation in connection with the grant or transfer of a proprietary leasehold with respect to real property located in New York State, whether or not connected with a trade or business;
- capital gains from stock options, if you performed services in New York State for the grantor during the period options were granted, and the compensation (difference between the option price and the fair market value of the stock at the time the option was exercised) was not previously reported (see Form IT-203-F);
- · capital gains or losses from stocks, bonds and other intangible personal property used in or connected with a business, trade, profession, or occupation carried on in New York State; and
- any capital gain or loss derived from New York sources you received as a member of a partnership, a beneficiary of an estate or trust, or a shareholder of a New York S corporation (the partnership, S corporation, or estate or trust should provide this information to you).

If any capital gains or losses are from business property (other than real property) of a business carried on both in and out of New York State, apply the business allocation percentage (from Form IT-203-A) or an approved alternative method to determine the New York capital gain or loss. Gains and losses from the sale or disposition of real property are not subject to allocation. In all cases, use the federal tax basis of property in computing capital gains or losses.

Part-year residents

Also add that part of the federal amount that you realized while you were a resident.

Line 8 – Other gains or losses

Federal amount column

Enter the amount you reported on your federal return and submit a copy of federal Form 4797.

New York State amount column

Enter your New York gain or loss from the sale or exchange of noncapital assets as a nonresident. To compute this amount, use the federal provisions for computing gains or losses from the sale or exchange of noncapital assets only for transactions that were from New York sources.

Noncapital transactions from New York sources (New York State amount column) are:

- · noncapital transactions included in your federal return relating to property used in connection with a business, trade, profession, or occupation carried on in New York State, and
- · your share of any noncapital gain or loss you received as a member of a partnership, a beneficiary of an estate or trust, or a shareholder of a New York S corporation (the partnership, S corporation, or estate or trust should provide this information to you).

If the business's books do not clearly reflect the New York gain or loss, you must allocate the gain or loss according to a prescribed formula or an approved alternative method. Complete Form IT-203-A, Nonresident Business Allocation Schedule, and submit it with Form IT-203. If you submit an alternative method for allocation, submit all information about your own method of allocation, along with Form IT-203-A (see the instructions for Form IT-203-A).

Part-year residents

Also add that part of the federal amount that you realized while you were a resident.

Line 9 – Taxable amount of IRA distributions

Federal amount column

Enter the amount you reported on your federal return.

New York State amount column

Do not enter any part of the federal amount you received as a nonresident.

Part-year residents

Enter that part of the federal amount that you received while you were a resident.

See the instructions for line 28 to see if you qualify for the pension and annuity income exclusion.

Line 10 – Taxable amount of pensions and annuities

Federal amount column

Enter the taxable amount you reported on your federal return.

New York State amount column

Certain pension income received while a nonresident is not taxable to New York State and should not be included in the New York State amount column.

• U.S. Code, Title 4, section 114, prohibits states from taxing nonresidents on income they receive from (a) pension plans recognized as qualified under the IRC and (b) certain deferred compensation plans that are nonqualified retirement plans but which meet additional requirements.



 A pension or other retirement benefit that is not exempt under Title 4 of the U.S. Code, is exempt if it meets the New York definition of an annuity.

See Publication 36, General Information for Senior Citizens and Retired Persons.

If your pension and annuity income is not exempt from New York tax and is based on services performed inside and outside New York State, enter the amount you received as a nonresident to the extent that the services were performed in New York State.

Part-year residents

Enter that part of the Federal amount column that represents the taxable amount you received while you were a New York State resident.

Government pensions

If the amount on line 10, either column, represents a pension or other benefit paid by the New York State or a municipal retirement system (including distributions from the TIAA-CREF Optional Retirement Program) or the United States, its territories or possessions, political subdivisions of these territories or possessions, the District of Columbia or any agency or instrumentality of any of the above (including the military), also include this amount on line 25. See the instructions for line 25.

Pension and annuity income exclusion

If you entered an amount on line 10, either column, see the instructions for line 28 to see if you qualify for the pension and annuity income exclusion.

Line 11 – Rental real estate, royalties, partnerships, S corporations, trusts, etc.

Federal amount column

Enter the amount you reported on your federal return and submit a copy of federal Schedule E.

New York State amount column

Enter that part of the federal amount you received as a nonresident that was derived from or connected with New York State sources. See the instructions below relating to specific types of income.

- Rent and royalty income from personal property Include rents and royalties from (1) tangible personal property not used in a business, if the property is located in New York State; and (2) tangible and intangible personal property used in or connected with a business, trade, profession or occupation you carried on in New York State. If you carry on a business both in and out of New York State, determine your income from New York State sources by applying the business allocation percentage (from Form IT-203-A) or an alternate allocation method. Include also your share of any rental or royalty income you received as a member of a partnership or as a beneficiary of an estate or trust (this information should be provided to you by your partnership or the estate or trust).
- **Rent from real property –** Include rents and royalties from real property located in New York State, whether or not used in connection with a business. Also include your share of any rental or royalty income you received as a member of a partnership or as a beneficiary of an estate or trust (this information should be provided to you by your partnership or the estate or trust).
- Partnership income Include your distributive share of partnership income as reported on your Form IT-204-IP, New York Partner's Schedule K-1. Include only those items of partnership income that you are not required to include

- elsewhere in the New York State amount column. For example, your share of a partnership's New York capital gain is included on line 7. (See Special rule for part-year residents below.)
- S corporation income Include your pro rata share of New York S corporation income, gain, loss and deduction (this information should be provided to you by the S corporation). Include only those items of S corporation income that you are not required to include elsewhere in the New York State amount column. For example, your share of S corporation capital gains is included on line 7. If the corporation carried on business both in and out of New York State, use the corporation's business allocation percentage and investment allocation percentage determined under Article 9-A, or the entire net income allocation percentage determined under Article 32, to compute the amount of your income or loss derived from or connected with New York State sources. (See Special rule for part-year residents below.)
- Estate and trust income Include your share of estate or trust income from New York State sources (this information should be provided to you by the fiduciary). Include only those items of estate or trust income that you are not required to include elsewhere in the New York State amount column. For example, your share of the estate's or trust's capital gains is included on line 7. (See Special rule for part-year residents
- Passive activity loss Complete and submit Form IT-182. Passive Activity Loss Limitations for Nonresidents and Part-Year Residents, to report your passive activity losses from New York sources. Your passive activity loss as a nonresident must be recomputed to determine the amounts that would be allowed if your federal AGI took into account only items of income, gain, loss, or deduction derived from or connected with New York sources.

Part-year residents

Also add that part of the federal amount that you received while you were a resident. Any passive activity loss must be recomputed as if you filed separate federal returns for your resident and nonresident periods.

Special rule – Part-year residents must determine, and include in the New York State amount column, the portion of their share of income from a partnership, S corporation, or estate or trust using either of two methods of allocation: the direct accounting method or the proration method.

Note: If you are a partner, shareholder, or beneficiary of more than one entity, apply either method (direct accounting method or proration method) separately to each entity. You are not required to use the same method for all entities.

Direct accounting method – The direct accounting method requires you to determine the actual amount of your share of income attributable to the period you were a resident and nonresident during the partnership's, S corporation's, or estate's or trust's tax year ending within your tax year. If you elect to use the direct accounting method, you must use the partnership's, S corporation's, or estate's or trust's method of accounting for federal income tax purposes to determine the amount attributable to each period. In addition, you must use the method for all items of income, gain, loss and deduction that are included in your distributive share of partnership income, your pro rata share of S corporation income, or your share of estate or trust income.

(continued)

Proration method - Allocate the items of income based on the number of days you were a resident and the number of days you were a nonresident during the partnership's, S corporation's, or estate's or trust's tax year which ends during your tax year. The

portion attributable to your nonresident period is limited to the percentage of income derived from or connected with New York State sources. (Obtain this percentage from your partnership, S corporation, or estate or trust.) The following formula illustrates the computation:

_		Step 1		1	Step 2						Step 3
	Share of income for federal tax purposes	×	Number of days you were a resident during entity's tax year ending during your tax year Number of days in entity's tax year	+	Share of income for federal tax purposes	×	Number of days you were a nonresident during entity's tax year ending during your tax year Number of days in entity's tax year	×	Entity's New York allocation percentage (or, if estate or trust, portion derived from New York sources)	=	New York State amount

Example 1: Sam Smith was a partner in partnership Q during 2014. Partnership Q's tax year ends on December 31, 2014. Partnership Q carried on business both within and outside New York State and has determined that the partnership's New York allocation percentage is 65%. For tax year 2014, the distributive share of income from partnership Q included in Sam's Federal amount column on Form IT-203 was \$40,000. Sam changed residence from New York State to New Jersey on September 30, 2014. Using Steps 1 through 3, the amount of partnership income that Sam Smith must include in New York source income (the New York State amount column) on his 2014 Form IT-203, is computed as follows:

Step 1 (resident period)

\$40,000 × 273 (number of days from 1/1/2014 through $9/30/2014) \div 365 = $29,917.81$

Step 2 (nonresident period)

\$40,000 × 92 (number of days from 10/1/2014 through 12/31/2014) ÷ $365 = $10,082.19 \times .65 = $6,553.42$

Total amount to include in New York State amount column = \$36,471

Example 2: Tim Jones was a partner in partnership R during 2014. Partnership R's tax year began on November 1, 2013, and ended on October 31, 2014. Partnership R carried on business both within and outside New York State and has determined the partnership's New York allocation percentage is 60%. For tax year 2014, the distributive share of income from partnership R included in Tim's Federal amount column on Form IT-203 was \$65,000. Tim changed residence from New York State to Vermont on May 31, 2014. Using steps 1 through 3, the amount of partnership income that Tim Jones must include in New York source income (the New York State amount column) on his 2014 Form IT-203, is computed as follows:

Step 1 (resident period)

\$65,000 × 212 (number of days from 11/1/2013 through 5/31/2014) ÷ 365 = \$37,753.42

Step 2 (nonresident period)

\$65,000 × 153 (number of days from 6/1/2014 through 10/31/2014) ÷ $365 = $27,246.58 \times .60 = $16,347.95$

Total amount to include in New York State amount column = \$54.101

Line 13 - Farm income or loss

Federal amount column

Enter the amount you reported on your federal return. Submit a copy of your federal Schedule F.

New York State amount column

Enter that part of the federal amount that represents income or loss from farming carried on in New York State as a nonresident.

Reporting farm income is similar to reporting business income. See the instructions for reporting business income on line 6. including the instructions for reporting when business is carried on both in and out of New York State.

Part-year residents

Also add that part of the federal amount that you realized while you were a resident.

Line 14 – Unemployment compensation

Federal amount column

Enter the amount reported on your federal return.

New York State amount column

Enter that part of the federal amount that represents taxable unemployment compensation received as a nonresident resulting from employment in New York State. If the unemployment compensation received from New York State sources is based on wage or salary income earned partly in and partly out of New York State, determine the amount allocable to New York State in the same manner as the wage and salary income on which it is based.

Part-year residents

Also add that part of the federal amount that you received while you were a resident.

Line 15 – Taxable amount of social security benefits

Federal amount column

Enter the amount of taxable social security (and Tier 1 railroad retirement benefits) you reported on your federal return. Also enter this amount on line 26.

New York State amount column

Do not enter any amount you received as a nonresident.

Part-year residents

Enter that part of the federal amount that represents any taxable amount of social security (and Tier 1 railroad retirement benefits) you received while you were a New York State resident. Also enter this amount on line 26.



Line 16 – Other income

Federal amount column

Enter the total other income you reported on your federal return. Write each type of income and its amount in the *Identify* area on line 16. If you need more room, submit a list with your New York return showing each type of income and its amount.

New York State amount column

Enter that part of the federal amount you received as a nonresident that was derived from or connected with New York State sources.

Part-year residents

Also add that part of the federal amount that you received while you were a New York State resident.

Special rules

1) New York State lottery winnings

Nonresidents

Include prizes (not proceeds) won in the New York State Lottery if the total proceeds of the prize exceed \$5,000. Proceeds means the total amount of the prize (not the installment amount, if the prize is payable in installments), less the cost to purchase just the winning ticket. If a group wins a prize, use the total prize (not each group member's share) to determine if the proceeds exceed \$5,000.

Part-year residents

Also add that part of the federal amount that you received while you were a resident.

In the case of a lottery prize you elected to receive on the installment basis, see Special accruals on page 44.

For additional information, see Publication 140-W, FAQs: New York State Lottery Winners, What are my Tax Responsibilities for New York State?

2) Net operating loss (NOL)

For New York State income tax purposes, your NOL deduction is limited to the lesser of your NOL deduction derived from New York sources (recomputed using federal rules) or your federal AGI from the New York State amount column (but not less than zero) computed without the NOL deduction. Also see page 45 and addition modification number A-215 in the instructions for Form IT-225.

If you are carrying forward an NOL derived from New York sources (without a corresponding federal NOL), enter the amount of the loss in the New York State amount column with a minus sign. Submit a statement explaining the loss.

Part-year residents

Also add that part of the federal amount, if any, that you incurred while you were a resident.

Line 18 – Total federal adjustments to income

Federal amount column

Enter the total adjustments to income you reported on your federal return. Write each adjustment and its amount in the Identify area on line 18. If you need more room, submit a list showing each adjustment and its amount.

If you did not have to file a federal return, claim the same adjustments to income that you would have claimed for federal income tax purposes.

New York State amount column

Enter that part of the federal amount that represents adjustments

related to income you received as a nonresident that was derived from or connected with New York State sources.

Part-year residents

Also add that part of the federal adjustment deductible while you were a New York State resident.

Special rules

1) Alimony paid

You must use the following formula to compute the amount of the federal deduction allowed in the New York State amount column for alimony paid:

NYS amount New York Federal column, line 17 alimony alimony Federal amount deduction* deduction column, line 17

The New York alimony deduction included on line 18 cannot exceed the alimony deduction you claimed on your federal

*If this amount is a negative number, your New York alimony deduction is zero.

2) Moving expenses

Federal amount column

Enter the amount you reported on your federal return.

New York State amount column

Include moving expenses that you incurred as a nonresident only if you moved to a new home because (1) you changed job locations in New York State, or (2) you started a new job in New York State. Do not include moving expenses you incurred if your new job or new work location is outside New York State.

Part-year residents

Also add that part of the federal amount that you paid or incurred during your resident period.

Other adjustments to income

Allocate to New York State any other adjustment to income that relates to wage or salary income earned partly in New York State, or to income from a business carried on both in and out of New York State, on the same basis as the income to which it relates. Some of these adjustments include IRA deduction, one-half of self-employment tax, and self-employed SEP, SIMPLE, and qualified plans.

Example: You are allowed an adjustment of \$800 on your federal return for payments by a self-employed person to a retirement plan, and these payments were made in connection with a business you operated both in and out of New York State.

If, in determining your business income from New York State sources, you compute your business allocation percentage on Form IT-203-A to be 75% (see the instructions for line 6), then 75% of this adjustment, or \$600, should be included in the New York State amount column on line 18.

Line 19 – Federal adjusted gross income

Subtract line 18 from line 17 in each column and enter the results on line 19. Generally, the Federal amount column will be the same as the adjusted gross income reported on your federal return. However, this amount will not be the same if you are subject to the special accruals, either as a full-year nonresident or part-year resident.



Do not leave line 19 blank.

Step 4 – Calculate your New York additions and subtractions

Overview

The computation of your New York State income tax is based on your New York AGI, which is your federal AGI modified by certain New York adjustments (New York additions and New York subtractions).

New York State taxes certain items of income not taxed by the federal government (New York additions). Similarly, New York State does not tax certain items of income taxed by the federal government (New York subtractions). See below and Form IT-225, New York State Modifications, and its instructions.

Nonresidents

These New York State additions or subtractions must be added or subtracted from your federal AGI in the Federal amount column and, to the extent they relate to income, loss, or deduction derived from or connected with New York State sources, they must be added or subtracted in the New York State amount column.

New York additions and subtractions that relate to intangible items of income, such as interest or ordinary dividends, are only required to the extent the property that generates the income is employed in a business, trade, profession, or occupation carried on in New York State.

Part-year residents

If you were a part-year resident, include the portion of any of the additions and subtractions that relate to your New York State resident period in the New York State amount column. Also, for the period you were a nonresident, include in the New York State amount column the portion of any of the additions and subtractions to the extent they are related to a business, trade. profession, or occupation carried on in New York State or are from real or tangible personal property located in New York State.

Partners and S corporation shareholders

If you have income from a partnership or S corporation, include any New York adjustments that apply to that income. This information should be provided by the entity. For important information regarding these modifications, see Form IT-225, New York State Modifications, and its instructions.

If you have any of the addition or subtraction modifications in the chart below relating to your partnership or S corporation income, include the amount on the applicable line of Form IT-203.

Modification code	Description	Line number
A-113 or EA-113	Interest income on state and local bonds and obligations	20
S-108 or ES-108	Taxable refunds, credits, or offsets of state and local income taxes	24
S-125 or ES-125	Interest income on U.S. government bonds	27

For all other additions and subtractions relating to your partnership and S corporation income, complete Form IT-225.

Beneficiaries (estates and trusts)

If you have income from an estate or trust, any New York adjustments that apply to that income, as well as any additions to or subtractions from federal itemized deductions, will be shown in your share of a single fiduciary adjustment. You, as a nonresident beneficiary, must include in the Federal amount column your share of the total fiduciary adjustment. Include in the New York State amount column only that portion of the nonresident beneficiary's share of the fiduciary adjustment that relates to income, loss, or deduction derived from or connected with New York State sources. Submit a schedule showing how the fiduciary adjustment was computed. If the adjustment is a net addition, complete Form IT-225 and enter the amount and addition modification number EA-901 on line 5 of Form IT-225. If the adjustment is a net subtraction, complete Form IT-225 and enter the amount and subtraction modification number ES-901 on line 14 of Form IT-225. Complete Form IT-225 and transfer the amounts to Form IT-203.

If you filed federal Form 4970, Tax on Accumulation Distribution of Trusts, the income you reported on line 1 of Form 4970 is not included on line 11 of Form IT-203 because the IRC considers the distribution part of federal gross income. You must therefore include on line 5 of your Form IT-225 the amount of income you reported on Form 4970, line 1, less any interest income on state and local bonds and obligations of New York State and its local governments (that was included on Form 4970, line 5). See addition modification number A-114 in the instructions for Form IT-225.

New York additions

Line 20 - Interest income on state and local bonds and obligations

Do you have interest income from state and local bonds and obligations from states other than New York State or its local governments? If No, go to line 21. If Yes, see below.

Federal amount column

If Yes, enter any such interest income that you received or that was credited to you during 2014, that was not included in your federal AGI. This includes interest income on state and local bonds, interest and dividend income from tax-exempt bond mutual funds, and tax-exempt money market funds that invest in obligations of states other than New York.

If you purchased a bond between interest dates, include the amount of interest you received during the year, less the seller's accrued interest (the amount accrued from the interest date preceding your purchase to the date you purchased the bond). If you sold a bond between interest dates, include the amount of interest you received during the year plus the accrued interest amount (the amount accrued from the interest date preceding the date you sold the bond to the date you sold the bond). You should have received this information when you purchased or sold the bond.

New York State amount column

Do **not** make this addition for any period you were a **nonresident** unless the addition is attributable to a business, trade, profession, or occupation carried on in New York State.

If you were a part-year resident, you must also add the part of the federal amount that you received or that was credited to you for the period you were a resident.

Line 21 – Public employee 414(h) retirement contributions

Are you a public employee of NYS or its local governments? If No, go to line 22.



If **Yes**, enter in both the *Federal amount* column and the *New* York State amount column the amount of 414(h) retirement contributions, if any, shown on your wage and tax statement(s), federal Form W-2, if you are:

- a member of the NYS and Local Retirement Systems, which includes the NYS Employees' Retirement System and the NYS Police and Fire Retirement System; or
- a member of the NYS Teachers' Retirement System; or
- an employee of the State or City University of New York who belongs to the Optional Retirement Program; or
- · a member of the NYC Employees' Retirement System, the NYC Teachers' Retirement System, the NYC Board of Education Retirement System, the NYC Police Pension Fund or the NYC Fire Department Pension Fund; or
- · a member of the Manhattan and Bronx Surface Transit Operating Authority (MABSTOA) Pension Plan.

Do not enter contributions to a section 401(k) deferred arrangement, section 403(b) annuity or section 457 deferred compensation plan.

Line 22 - Other additions

Use this line to report other additions that are not specifically listed on Form IT-203.

Enter on line 22, Federal amount column, the amount from Form IT-225, line 9. Enter on line 22, New York State amount column, the sum of the entries from Form IT-225, lines 1 and 5, column B. Submit Form IT-225 with your return.

New York subtractions

Line 25 – Pensions of New York State and local governments and the federal government

Did you receive a pension or other distribution from a NYS or local government pension plan or federal government pension plan? If No, go to line 26.

If Yes, and the pension or distribution amount was included in your federal AGI, enter in both the Federal amount column and New York State amount column the amount included in line 10 that represents any pension you received, or distributions made to you from a pension plan which represents a return of contributions in a year prior to retirement, as an officer, employee, or beneficiary of an officer or employee of:

NYS, including State and City University of New York and NYS Education Department employees who belong to the Optional Retirement Program.

Optional Retirement Program members may only subtract that portion attributable to employment with the State or City University of New York or the NYS Education Department.

- · Certain public authorities, including:
 - Metropolitan Transit Authority (MTA) Police 20-Year Retirement Program;
 - Manhattan and Bronx Surface Transit Operating Authority (MABSTOA); and
 - Long Island Railroad Company.
- · Local governments within the state (for more details see Publication 36. General Information for Senior Citizens and Retired Persons).
- The United States, its territories, possessions (or political subdivisions thereof), or any agency or instrumentality of the United States (including the military), or the District of Columbia.

Also include distributions received from a New York State or local pension plan or from a federal government pension plan as a nonemployee spouse in accordance with a court-issued qualified domestic relations order (QDRO) that meets the criteria of IRC section 414(p)(1)(A) or in accordance with a domestic relations order (DRO) issued by a New York court. For additional information, see Publication 36.

You may not subtract (1) pension payments or return of contributions that were attributable to your employment by an employer other than a New York public employer, such as a private university, and any portion attributable to contributions you made to a supplemental annuity plan which was funded through a salary reduction program; or (2) periodic distributions from government (IRC section 457) deferred compensation plans. However, these payments and distributions may qualify for the pension and annuity income exclusion described in the instructions for line 28 below.

Line 27 – Interest income on U.S. government

Did you include interest income from U.S. government bonds or other U.S. government obligations on lines 2, 6, or 11? If No, go to line 28.

If Yes, enter in the Federal amount column and, if applicable, the New York State amount column the amount of interest income earned from bonds or other obligations of the U.S. government.

Dividends you received from a regulated investment company (mutual fund) that invests in obligations of the U.S. government and meet the 50% asset requirement each quarter qualify for this subtraction. The portion of such dividends that may be subtracted is based upon the portion of taxable income received by the mutual fund that is derived from federal obligations.

Contact the mutual fund for further information on meeting the 50% asset requirement and computing your allowable subtraction (if any).

If you include an amount on line 27 from more than one line on Form IT-203, submit a schedule showing the breakdown from each line.

Do not list the same interest more than once on lines 27 and 29: see the instructions for Form IT-225, subtraction modification numbers S-121 and S-123.

Line 28 – Pension and annuity income exclusion

Did you enter an amount on line 9 or 10 that was not from a NYS or local government pension plan or federal government pension plan? If No, go to line 29.

Federal amount column

If Yes, and you were 59½ before January 1, 2014, enter the qualifying pension and annuity income included in your 2014 federal AGI, but not more than \$20,000. If you became 591/2 during 2014, enter only the amount received after you became 59½, but not more than \$20,000. If you received pension and annuity income and are married, or received pension and annuity income as a beneficiary, see below.

\$20,000 limit

You may not take a pension and annuity income exclusion that exceeds \$20,000, regardless of the source(s) of the income.

Qualifying pension and annuity income includes:

- periodic payments for services you performed as an employee before you retired;
- periodic and lump-sum payments from an IRA, but not payments derived from contributions made after you retired;



- periodic distributions from government (IRC section 457) deferred compensation plans;
- · periodic distributions from an annuity contract (IRC section 403(b)) purchased by an employer for an employee and the employer is a corporation, community chest, fund, foundation, or public school;
- periodic payments from an HR-10 (Keogh) plan, but not payments derived from contributions made after you retired;
- · lump-sum payments from an HR-10 (Keogh) plan, but only if federal Form 4972 is not used. Do not include that part of your payment that was derived from contributions made after you
- periodic distributions of benefits from a cafeteria plan (IRC section 125) or a qualified cash or deferred profit-sharing or stock bonus plan (IRC section 401(k)), but not distributions derived from contributions made after you retired.

Qualifying pension and annuity income does not include distributions received as a nonemployee spouse in accordance with a court-issued qualified domestic relations order (QDRO) that meets the criteria of IRC section 414(p)(1)(A) or in accordance with a domestic relations order (DRO) issued by a New York court. For additional information, see Publication 36.

Married taxpayers

If you both qualify, you and your spouse can each subtract up to \$20,000 of your own pension and annuity income. However, you cannot claim any unused part of your spouse's exclusion.

Example: Chris and Pat. both age 62. included total pension and annuity income of \$45,000 in their federal AGI on their joint federal tax return. Chris received qualifying pension and annuity payments totaling \$30,000 and Pat received qualifying payments totaling \$15,000. They are filing a joint New York State resident personal income tax return. Chris may claim the maximum pension and annuity income exclusion of \$20,000, and Pat may claim an exclusion of \$15,000, for a total pension and annuity income exclusion of \$35,000.

Beneficiaries

If you received a decedent's pension and annuity income, you may make this subtraction if the decedent would have been entitled to it, had the decedent continued to live, regardless of your age. If the decedent would have become 59½ during 2014, enter only the amount received after the decedent would have become 59½, but not more than \$20,000.

In addition, the pension and annuity income exclusion of the decedent that you are eligible to claim as a beneficiary must first be reduced by the amount subtracted on the decedent's New York State personal income tax return, if any. The total pension and annuity income exclusion claimed by the decedent and the decedent's beneficiaries cannot exceed \$20,000.

If the decedent has more than one beneficiary, the decedent's \$20,000 pension and annuity income exclusion must be allocated among the beneficiaries. Each beneficiary's share of the \$20,000 exclusion is determined by multiplying \$20,000 by a fraction, whose numerator is the value of the pensions and annuities inherited by the beneficiary, and whose denominator is the total value inherited by all beneficiaries.

Example: A taxpayer received pension and annuity income totaling \$6,000 as a beneficiary of a decedent who was 591/2 before January 1, 2014. The decedent's total pension and annuity income was \$24,000, shared equally among four beneficiaries. Each beneficiary is entitled to one-quarter of the decedent's pension exclusion, or \$5,000 (\$20,000 divided by 4). The taxpaver also received a qualifying pension and annuity payment of \$14,000 in 2014. The taxpayer is entitled to claim

a pension and annuity income exclusion of \$19,000 (\$14,000 attributable to the taxpayer's own pension and annuity payment, plus \$5,000 received as a beneficiary *).

* The total amount of the taxpayer's pension and annuity income exclusion that can be applied against the taxpayer's pension and annuity income received as a beneficiary is limited to the taxpayer's share of the decedent's pension and annuity income exclusion.

Disability income exclusion

If you are also claiming the disability income exclusion (Form IT-225, S-124), the total of your pension and annuity income exclusion and disability income exclusion cannot exceed \$20,000.

New York State amount column

Nonresidents

If you received pension or annuity income as a nonresident of New York State, and were required to report it in the New York State amount column on line 10 and it qualifies for the pension and annuity income exclusion (see above), enter that amount, but not more than \$20,000, in the New York State amount column.

However, if you allocated the amount included on line 10, in the New York State amount column because you performed services inside and outside New York State, then you must allocate the pension and annuity exclusion in the same manner, using the same allocation percentage (but not more than \$20,000).

Part-year residents

You may be entitled to deduct in the New York State amount column a pension and annuity income exclusion of up to \$20,000 for each of your taxable periods.

For your period of residence, include that part of the qualifying pension and annuity income that you received during the period you were a resident, but not more than \$20,000.

For your period of nonresidence, include only that part of the qualifying pension and annuity income you received during the period you were a nonresident that was required to be included in the line 10, New York State amount column, but not more than \$20,000. If you allocated the pension and annuity income that you received during your nonresident period to New York because it was attributable to services performed inside and outside New York State, you must allocate the pension and annuity income exclusion using the same allocation percentage applied to your pension and annuity income included on line 10 (but not more than \$20,000).

Line 29 - Other subtractions

Use this line to report other subtractions that are not specifically listed on Form IT-203.

Enter on line 29. Federal amount column, the amount from Form IT-225, line 18. Enter on line 29, New York State amount column, the sum of the entries from Form IT-225, lines 10 and 14, column B. Submit Form IT-225 with your return.

Line 31 – New York adjusted gross income

In the amount boxes to the left of line 45, enter the amounts from line 31 in the Federal amount column and the New York State amount column. If the amount on line 31 in either the Federal amount column or the New York State amount column is zero or less, skip lines 32 through 44; enter 0 on line 45; and continue on line 47.



Do not leave line 31 blank.



Step 5 – Enter your standard or itemized deduction and dependent exemption amounts

Line 33 – Standard or itemized deduction

Determine which deduction to use:

- 1. If you took the standard deduction on your federal return, or if you did not have to file a federal return, you must take the New York standard deduction. Use the standard deduction table below to find the standard deduction amount for your filing status. Enter the amount on line 33, mark an X in the Standard box, and go to line 34.
- 2. If you itemized deductions on your federal return, use Form IT-203-D, Nonresident and Part-year Resident Itemized Deduction Schedule, and its instructions beginning on page 40 to compute your New York itemized deduction. Compare the Form IT-203-D, line 15 amount to your New York standard deduction amount from the standard deduction table. For greater tax savings, enter the larger of these amounts on line 33 and mark an **X** in the appropriate box, **Standard** or Itemized.

Note: If you choose the itemized deduction, you must submit Form IT-203-D with your return.

If you are married and filing separate returns (filing status ③), both of you must take the standard deduction unless both of you itemized deductions on your federal returns and both of you elect to itemize deductions on your New York returns.

Note: If you paid qualified college tuition expenses, your New York itemized deduction may be increased to an amount greater than your New York standard deduction. You should complete Form IT-203-D to determine if your allowable New York itemized deduction is greater than your standard deduction.

New York State standard deduction table

Filing status (see page 14)	Standard deduction (enter on line 33)
 Single and you marked item C Ye Single and you marked item C No Married filing joint return 	7,800
Married filing separate return	
Head of household (with qualifying)	,
⑤ Qualifying widow(er) with dependent	ent child15,650

Line 35 – Dependent exemptions

Unlike on your federal return, you may not take personal exemptions for yourself and for your spouse on your New York State return.

The value of each New York State dependent exemption is \$1,000.

Enter on line 35 the number of your dependent exemptions listed on Form IT-203, item I (and on Form IT-203 - item I continued, if needed).

Lines 36 and 37 – Taxable income

Subtract line 35 from line 34. The result is your taxable income. Enter this amount on both line 36 and line 37. If line 35 is more than line 34, leave line 36 and line 37 blank.

Step 6 – Compute your taxes

Line 38 – New York State tax

Is line 32 (your New York AGI) \$104,600 or less?

If Yes, find your New York State tax using the 2014 New York State Tax Table on pages 51 through 58, or if line 37 is \$65,000 or more, use the New York State tax rate schedule on page 59. Enter the tax due on line 38.

If No, see Tax computation - New York AGI of more than \$104,600, beginning on page 60.

Line 39 – New York State household credit

If you marked the **Yes** box at item C on the front of Form IT-203, you do not qualify for this credit and should go to line 40. If you marked **No**, use the appropriate table (1, 2, or 3) and the notes on page 28 to determine the amount to enter on line 39.

- Filing status ① only (Single) Use New York State household credit table 1.
- Filing status 2, 4 and 5 Use New York State household credit table 2.
- Filing status 3 only (Married filing separate return) Use New York State household credit table 3.

New York State household credit table 1 -Filing status ① only (Single) If your federal AGI (see Note 1) is over: but not over enter on Form IT-203, line 39: 5,000 6,000 60 6,000 7,000 50 7.000 25,000 28,000 No credit is allowed; do not make an entry on Form IT-203, line 39.

		9	status ②	, o unic							
If your federal AGI (see No	I	And the number of exemptions listed on Form IT-203, item I, plus one for you (and one for your spouse if <i>Married filing joint return</i>) is:									
			1	ı	ı	ı	ı	ı	over 7		
Over	but not	1	2	3	4	5	6	7	(see <i>Note 3</i>)		
	over	Enter o	n Form	IT-203,	line 39:	:					
\$ (see Note 2)	\$ 5,000	\$90	105	120	135	150	165	180	₁ 15		
5,000	6,000	75	90	105	120	135	150	165	15		
6,000	7,000	65	80	95	110	125	140	155	15		
7,000		60	75	90	105	120	135	150	15		
20,000	22,000	60	70	80	90	100	110	120	10		
22,000	25,000	50	60	70	80	90	100	110	10		
25,000	28,000	40	45	50	55	60	65	70	5		
28,000	32 000	20	25	30	35	40	45	50	5		

your federal AGI (see No tal from both returns is:	And the number of exemptions (from both returns) listed on Form IT-203, item I (Form IT-201, item H) plus one for your spouse is:								
Over	but not	1	2	3	4	5	6	7	over 7 (see Note 3)
0.101	over	Enter on	Form I	•					(000 11010 0)
\$ (see Note 2)	\$ 5,000	\$45	53	60	68	75	83	90	8
5,000	6,000	38	45	53	60	68	75	83	8
6.000	7,000	33	40	48	55	63	70	78	8
7,000	20,000	30	38	45	53	60	68	75	8
20,000	22,000	30	35	40	45	50	55	60	5
22,000	25,000	25	30	35	40	45	50	55	5
25,000	28,000	20	23	25	28	30	33	35	3
28.000	32,000	10	13	15	18	20	23	25	3



Use these notes for New York State household credit tables 1 through 3

- Note 1 For most taxpayers, federal AGI is the amount from Form IT-203, line 19, Federal amount column. However, if on Form IT-203 you entered special condition code A6 (for Build America Bond (BAB) interest), your federal AGI is the line 19 amount minus any BAB interest that was included in the line 19 amount.
- **Note 2** This amount could be **0** or a negative amount.
- Note 3 For each exemption over 7, add the amount in this column to the column 7 amount.
- Note 4 For most taxpayers, federal AGI is the amount from Form IT-203, line 19, Federal amount column (or Form IT-201, line 19). However, if on your NYS return(s) you or your spouse entered special condition code A6 (for Build America Bond (BAB) interest), federal AGI is the line 19 amount minus any BAB interest that was included in the line 19 amount. If your spouse was not required to file a New York State return, use your spouse's federal AGI as reported on his or her federal return (minus any BAB interest included in that amount).
- **Note 5** The credit amounts have been rounded (see page 5).

Line 41 – New York State child and dependent care credit

Did you qualify to claim the **federal** child and dependent care credit for 2014 (whether or not you actually claimed it)?

If **No**, you do not qualify for this credit. Go to line 42.

If Yes, complete Form IT-216, Claim for Child and Dependent Care Credit, and transfer the amount from Form IT-216 to Form IT-203, line 41. Submit Form IT-216 with your return.

For more information, see the instructions for Form IT-216.

Line 43 – New York State earned income credit

Did you claim the federal earned income credit for 2014 on your federal income tax return?

If **No**, you do not qualify for this credit. Go to line 44.

If **Yes**, complete Form IT-215, Claim for Earned Income Credit, and transfer the amount from Form IT-215 to Form IT-203, line 43. Submit Form IT-215 with your return. For more information, see the instructions for Form IT-215.

If the IRS is computing your federal earned income credit, write **EIC** in the box to the left of the money column and leave the money column blank on line 43. You must complete Form IT-203. lines 45, 47, 49, 51 through 57, and 60 through 65, but do not complete lines 66 through 71.

Complete Form IT-215, lines 1 through 9 (and lines 21, 23, and 24, if you are a part-year resident), and submit it with your return. The Tax Department will compute your New York State earned income credit and the resulting refund or amount due.

If you are due a refund, we will send you the refund along with an explanatory statement. If you owe tax, you will receive a bill that must be paid within 21 days, or by April 15, 2015, whichever is

Line 45 – Income percentage

To compute your income percentage, divide the amount from line 31 in the New York State amount column by the amount from line 31 in the Federal amount column. (These amounts must be entered in the boxes to the left of line 45.) Round the result to the fourth decimal place. For example, if the amounts used were \$12,000 divided by \$36,000, the result would be .3333. Enter this decimal on line 45; do not convert to a percentage.

If the amount on line 31 in either the Federal amount column or New York State amount column is zero or less, enter 0 on line 45.

If the amount on line 31 in the New York State amount column is more than the amount on line 31 in the Federal amount column, the income percentage will be more than 100%. For example, if the amounts used were \$25,000 divided by \$15,000, the result would be 1.6667.

If you used Form IT-230, Part 2, you must complete the Nonresident and part-year resident income percentage schedule of Form IT-230-I, Instructions for Form IT-230, to compute the income percentage to enter on line 45.

Line 47 - New York State nonrefundable credits

See the credit charts beginning on page 8 for a list of nonrefundable credits. If you are claiming any nonrefundable credits, complete the appropriate credit forms and Form IT-203-ATT. Transfer the amount of nonrefundable credits to line 47. You must submit the completed credit forms and Form IT-203-ATT with your return.

Line 49 – Net other New York State taxes

If you are subject to any other taxes, complete the appropriate forms and Part 2 of Form IT-203-ATT. Transfer the total amount of net other New York State taxes to line 49. You must submit the completed forms and Form IT-203-ATT with your return.

Line 51 – Part-year New York City resident tax

If you were a New York City resident for part of 2014, complete Form IT-360.1, Change of City Resident Status. Enter the tax amount on line 51 and submit Form IT-360.1 with your return. For more information see Form IT-360.1-I, Instructions for Form IT-360.1.

Line 52 – Part-year resident nonrefundable New York City child and dependent care credit

If you qualify to claim the federal child and dependent care credit for 2014 (whether or not you actually claimed it) and:

- 1) have federal AGI* of \$30,000 or less, and
- 2) have a qualifying child under 4 years of age as of December 31, 2014,

you may qualify for this credit. Review the instructions for Form IT-216 and, if you qualify, complete Form IT-216 and transfer the amount from Form IT-216 to Form IT-203, line 52. Submit Form IT-216 with your return.

* For most taxpayers, federal AGI is the amount from Form IT-203, line 19, Federal amount column. However, if on Form IT-203 you entered special condition code A6 (for Build America Bond (BAB) interest), your federal AGI is the line 19 amount minus any BAB interest that was included in the line 19 amount.

Line 53 – Yonkers nonresident earnings tax

Did you earn wages or conduct a trade or business in Yonkers either as an individual or as a member of a partnership? If No, go to line 54.

If Yes, complete Form Y-203, Yonkers Nonresident Earnings Tax Return. Enter the amount of tax on line 53 and submit Form Y-203 with your return.

Line 54 – Part-year Yonkers resident income tax surcharge

If you were a resident of Yonkers for part of 2014, complete Form IT-360.1, Change of City Resident Status. Enter the tax amount on line 54 and submit Form IT-360.1 with your return.

Line 56 – Sales or use tax

Report your sales or use tax liability on this line.

You owe sales or compensating use tax if you:

- · purchased an item or service subject to tax that is delivered to you in New York State without payment of New York State and local tax to the seller; or
- · purchased an item or service outside New York State that is subject to tax in New York State (and you were a resident of New York State at the time of purchase) with subsequent use in New York State.

Note: You may be entitled to a credit for sales tax paid to another state. See the exact calculation method in the instructions for Form ST-140, Individual Purchaser's Annual Report of Sales and Use Tax.

For sales and use tax purposes, a resident includes persons who have a permanent place of abode in the state. Accordingly, you may be a resident for sales tax purposes even though you may not be a resident for income tax purposes. See the instructions for Form ST-140 for more information.

You may not use this line to report:

- · any sales and use tax on business purchases if the business is registered for sales and use tax purposes. You must report this tax on the business's sales tax return.
- · any unpaid sales and use tax on motor vehicles, trailers, all-terrain vehicles, vessels, or snowmobiles. This tax is paid directly to the Department of Motor Vehicles (DMV). If you will not be registering or titling it at the DMV, you should remit the tax directly to the Tax Department using Form ST-130, Business Purchaser's Report of Sales and Use Tax, or Form ST-140.

An unpaid sales or use tax liability commonly arises if you made purchases through the Internet, by catalog, from television shopping channels, or on an Indian reservation, or if you purchased items or services subject to tax in another state and brought them back to New York for use here.

Example 1: You purchased a computer over the Internet that was delivered to your house in Monroe County, New York, from an out-of-state company and did not pay sales tax to that company.

Example 2: You purchased a book on a trip to New Hampshire that you brought back to your residence in Nassau County, New York, for use there.

You may also owe an additional local tax if you use property or services in another locality in New York State, other than the locality to which you paid tax. You owe use tax to the second locality if you were a resident of that locality at the time of the purchase and its rate of tax is higher than the rate of tax originally paid.

Failure to pay sales or use tax may result in the imposition of penalty and interest. The Tax Department conducts routine audits based on information received from third parties, including the U.S. Customs Service and other states.

If you owe sales or use tax, you may report the amount you owe on your personal income tax return rather than filing Form ST-140.

Using the sales and use tax chart below is an easy way to compute your liability for all your purchases of items or services costing less than \$1,000 each (excluding shipping and handling) that are not related to a business, rental real estate, or royalty activities.

You must use Form ST-140 to calculate your sales and use tax liability to be reported on this return if any of the following apply:

- You prefer to calculate the exact amount of sales and use tax
- You owe sales or use tax on an item or service costing \$1,000 or more (excluding shipping and handling).
- You owe sales or use tax for purchases related to a business not registered for sales tax purposes, rental real estate, or royalty activities.

Include the amount from Form ST-140, line 4, on Form IT-203, line 56. Do not submit Form ST-140 with your return.

If the amount reported on line 56 is \$1,700 or more, you must complete Form IT-135, Sales and Use Tax Report for Purchases of Items and Services Costing \$25,000 or More, and submit it with your return.

If you do not owe any sales or use tax, you must enter 0 on line 56. Do not leave line 56 blank.

For additional information on when you may owe sales or use tax to New York, see TB-ST-913, Use Tax for Individuals (including Estates and Trusts). For more information on taxable and exempt goods and services, see TB-ST-740, Quick Reference Guide for Taxable and Exempt Property and Services.

Sales and use tax chart -

If your federal adjusted gross income (line 19, Federal amount column) is: Enter on line 56: up to \$15,000 *.....\$ 9 \$ 15,001 - \$ 30,000 18 50,000 30,001 -30 50,001 -75,000 45 75,001 - 100,000 60 100,001 - 150,000 80 150.001 - 200,000 of income, or \$250, whichever amount is smaller

* This may be any amount up to \$15,000, including 0 or a negative amount.

You may use this chart for purchases of items or services costing less than \$1,000 each (excluding shipping and handling). You may not use this chart for purchases related to a business, rental real estate, or royalty activities, regardless of the amount.

If you maintained a permanent place of abode in New York State for sales and use tax purposes for only part of the year, multiply the tax amount from the chart by the number of months you maintained the permanent place of abode in New York State and divide the result by 12. (Count any period you maintained the abode for more than one-half month as one month.)



Step 7 – Add voluntary contributions

Line 57 (57a through 57j)

You may make voluntary contributions to the funds listed below. Enter the whole dollar amount (no cents, please) of your contribution(s) in the amount boxes (lines 57a through 57j). Enter the total amount of all your contributions combined on line 57.

Your contribution(s) will reduce your refund or increase your tax payment. You cannot change the amount(s) you give after you file your return.

Return a Gift to Wildlife

Your contribution will benefit New York's fish, wildlife, and marine resources, and you can receive a free issue of Conservationist magazine. Call 1 800 678-6399 for your free sample issue. For more information about New York State's environmental conservation programs, go to www.dec.ny.gov. For information about Conservationist, go to www.TheConservationist.org.

Missing and Exploited Children Clearinghouse (MECC) Fund (Missing/Exploited Children Fund)

Each year over 20,000 children are reported missing in New York State. Your contribution will benefit the New York State MECC (part of the Missing Persons Clearinghouse). This organization works with police agencies and parents to locate missing children and to promote child safety through education. Contributions are used to distribute educational materials, disseminate missing child alerts, and conduct investigative training for police officers. For additional information about services and free safety publications visit www.criminaljustice.ny.gov or call 1 800 FIND-KID (346-3543).

Breast Cancer Research and Education Fund (Breast Cancer Research Fund)

Your contribution will support ground-breaking research and education in New York State to prevent, treat, and cure breast cancer. Help make breast cancer a disease of the past. For more information, go to www.wadsworth.org/extramural/breastcancer. New York State will match your contribution to the Breast Cancer Research and Education Fund, dollar for dollar.

Alzheimer's Disease Fund (Alzheimer's Fund)

Contributions to this fund support services provided by the Alzheimer's Disease Program administered by the New York State Department of Health. This program is designed to provide education, counseling, respite, support groups, and other supportive services to people with Alzheimer's disease, their families, caregivers, and health care professionals.

United States Olympic Committee/Lake Placid Olympic **Training Center** (Olympic Fund)

Contributions to this fund help support the Olympic Training Center in Lake Placid. The \$16 million complex is one of just three U.S. Olympic training centers in the United States. The center is used primarily by U.S. athletes who are training to compete in future winter and summer Olympic and Paralympic sports. Individual contributions must be \$2. If you are married filing jointly and your spouse also wants to contribute, enter \$4.

Prostate and Testicular Cancer Research and Education Fund

Your contribution will advance prostate and testicular cancer research, support programs and education projects in New York State. New York State will match contributions to the Prostate and Testicular Cancer Research and Education Fund, dollar for

National September 11 Memorial & Museum at the World Trade Center (9/11 Memorial)

Your contribution will help sustain the National September 11 Memorial & Museum that commemorates and honors the thousands of people who died in the attacks of September 11, 2001, and February 26, 1993. The Memorial and Museum recognizes the endurance of those who survived, the courage of those who risked their lives to save others, and the compassion of all who supported us in our darkest hours. Help New York State, the nation, and the world remember by making a contribution. For more information, go to www.911memorial.org.

Volunteer Firefighting and Volunteer Emergency Services Recruitment and Retention Fund

(Volunteer Firefighting & EMS Recruitment Fund)

Contributions to this fund will help recruit and retain the men and women who make up our volunteer fire and volunteer emergency medical services units. Volunteer firefighters and volunteer emergency medical services workers are crucial to the effective operation of a municipality and for the safety and well-being of the citizens of this state. Volunteer firefighters and volunteer emergency medical services workers provide invaluable benefits to their local communities. Despite their importance, the number of volunteer firefighters and volunteer emergency medical services workers has declined significantly over the past few years. For more information, go to www.dhses.ny.gov/ofpc or contact the State Office of Fire Prevention and Control at (518) 474-6746.

Teen Health Education Fund

(Teen Health Education)

Contributions to this fund will be used to supplement educational programs in schools for awareness of health issues facing teens today. These issues include health programs with an established curriculum providing instruction on alcohol, tobacco, and other drug abuse prevention, teen obesity, and teen endometriosis.

Veterans Remembrance and Cemetery Maintenance and Operation Fund

(Veterans Remembrance)

Your contribution will help provide for the perpetual care of state veterans cemeteries. Contributions will be used for the purchase, leasing, and improvement of land for veterans cemeteries, the purchase and leasing of equipment and other materials needed for the maintenance of cemeteries, and other associated costs.

Step 8 – Enter your payments and credits

Line 60 – Part-year New York City school tax credit

If you are **not** a New York City part-year resident, you do not qualify to claim this credit. Go to line 61.

If you are a New York City part-year resident and marked the Yes box at item C on the front of Form IT-203 indicating that you can be claimed as a dependent on another taxpayer's federal return, or your income* is more than \$250,000, you do not qualify for this credit. Go to line 61.

If you are a New York City part-year resident and marked the No box at item C on the front of Form IT-203 indicating that you cannot be claimed as a dependent on another taxpayer's federal return and your income* is \$250,000 or less, determine your credit using the chart below. At item E on the front page of your Form IT-203, be sure you have entered the number of months you, and your spouse if applicable, lived in New York City.

If you are filing status ①, ③, or ④, determine your credit using the second column in the tax credit proration chart.

If you are filing status ⑤, determine your credit using the third column in the tax credit proration chart.

If you are filing status 2, and both spouses were part-year city residents, determine your credit using the third column in the tax credit proration chart. If both spouses do not have the same city resident period, determine the credit using the number of months for the spouse with the longer city resident period.

Example: You were a 5-month New York City resident and your spouse was an 8-month New York City resident. Your income* was less than \$250,000 and you marked filing status 2, married filing joint return. You are entitled to a credit of \$83 (using the 8-month period).

If one spouse was a New York City part-year resident and the other spouse was a city nonresident for the entire year, determine the part-year resident's credit using the second column and filing status 3. The nonresident spouse may not take a credit.

Part-year New York City school tax credit proration chart

,			
Resident period (number of months)	If your income* is \$250,000 or less, and		
	Your filing status is ①, ③ or ④, your credit** is:	Your filing status is ② or ⑤, your credit** is:	
1	\$ 5	\$ 10	
2	10	21	
3	16	31	
4	21	42	
5	26	52	
6	31	63	
7	36	73	
8	42	83	
9	47	94	
10	52	104	
11	57	115	
12	63	125	

^{*} Income, for purposes of determining your New York City school tax credit, means your federal AGI from Form IT-203, line 19 (Federal amount column), minus distributions from an individual retirement account and an individual retirement annuity, from Form IT-203, line 9 (Federal amount column), if they were included in your FAGI.

Line 61 – Other refundable credits

See the credit charts beginning on page 8 for a listing of credits that can be refunded. If you are claiming any refundable credits, complete the appropriate credit forms and Form IT-203-ATT. Transfer the amount of refundable credits to line 61. You must submit the completed credit forms and Form IT-203-ATT with

Lines 62, 63, and 64 – Total New York State, New York City, and Yonkers tax withheld

You must include the state copy of certain federal forms with vour return. See Note below.

Enter your **total** New York State (line 62), New York City (line 63), and Yonkers (line 64) tax withheld (if any) as shown on the following federal Forms:

- W-2, Wage and Tax Statement,
- 1099-R, Distributions From Pensions, Annuities, Retirement or Profit Sharing Plans, IRAs, Insurance Contracts, etc.,
- 1099-G, Certain Government Payments (used to report New York State unemployment compensation), and
- W-2G, Certain Gambling Winnings (used to report New York State lottery distributions).

Note: If you received any of the above forms, verify that your social security number is listed correctly. Include the state copy with your Form IT-203. You must include with your return all Forms W-2 you received (even if no New York tax was withheld), but only include Forms 1099-R, 1099-G, and W-2G that list NYS, NYC, or Yonkers withholding. You must also include any foreign wage statement you received for income earned while working abroad. (If there are any errors on these forms, contact the issuer, ask for corrected forms, and include them instead of the originals.)

Check your withholding for 2015

If, after completing your 2014 tax return, you want to change the amount of New York State, New York City, and Yonkers tax withheld from your paycheck, complete Form IT-2104, Employee's Withholding Allowance Certificate, and give it to your employer.

If your income is subject to allocation and you want to have your withholding adjusted to reflect the allocation, complete Form IT-2104.1, New York State, City of New York, and City of Yonkers Certificate of Nonresidence and Allocation of Withholding Tax, and give it to your employer.

If you change residence, or if you are a nonresident and the percentage of services you perform within the state or city changes substantially, you must notify your employer within 10 days.

Line 65 – Total estimated tax payments and amount paid with Form IT-370

Enter the total of:

- Your 2014 estimated income tax payments for New York State, New York City, and Yonkers (include your last installment even if paid in 2015). If you marked filing status ② but made separate 2014 estimated income tax payments (Form IT-2105), enter your combined total estimated income tax paid;
- Any amount of estimated income tax paid with Form IT-2663. Nonresident Real Property Estimated Income Tax Payment Form, and Form IT-2664, Nonresident Cooperative Unit

^{**} The statutory credit amounts have been rounded (see page 5).

Estimated Income Tax Payment Form, and any amount of estimated income tax paid on your behalf by a partnership, S corporation, or LLC of which you are a partner, shareholder, or member;

- Any amount of overpayment from your 2013 return that you applied to your 2014 estimated income tax (if this amount was adjusted by the Tax Department, use the adjusted amount);
 and
- Any amount you paid with Form IT-370, Application for Automatic Six-Month Extension of Time to File for Individuals (or Form IT-370-V, Payment Voucher for Form IT-370 Filed Online). If you marked filing status ② but you and your spouse filed separate Forms IT-370, enter the total amount you and your spouse paid.

Do not include any amounts you paid for the New York City unincorporated business tax. File New York City's Form NYC-202 or NYC-202S directly with the New York City Department of Finance.

You can check your balance and reconcile your estimated income tax account by going to our Web site or by writing us at:

NYS TAX DEPARTMENT ESTIMATED TAX UNIT W A HARRIMAN CAMPUS ALBANY NY 12227-0822

If you are a beneficiary of an estate or trust and are claiming your portion of any payment of estimated income taxes allocated to you by the estate or trust, include your amount on line 65 and submit a copy of the notification issued by the estate or trust with your return. This notification must include the name and identifying number of the estate or trust and the amount allocated to you.

Step 9 – Calculate your refund or the amount you owe

Line 67 – Amount overpaid

If you have to pay an estimated income tax penalty (see line 71 instructions), subtract the penalty from the overpayment and enter the net overpayment on line 67.

Your net overpayment can be:

- 1. refunded to you (enter amount on line 68);
- applied to your 2015 estimated income tax (enter on line 69);
- 3. divided between options 1 and 2.

If your estimated income tax penalty on line 71 is greater than your overpayment on line 67, enter the difference on line 70 (amount you owe).

Line 68 - Your refund

You must file a return to get a refund.

Enter the amount of overpayment you want refunded to you. You have three ways to receive your refund. You can choose **direct deposit** to have the funds deposited directly into your bank account, or you can choose to have a **debit card** or a **paper check** mailed to you. Mark an **X** in one box to indicate your choice.

Direct deposit

Direct deposit is the **fastest and easiest** way to get your refund.

If you choose direct deposit, enter your account information on line 73 for a fast and secure direct deposit of your refund (see line 73 instructions). Generally, the Tax Department will **not** notify you that your refund has been deposited. However, if the amount we deposit is different from the amount of refund you claimed, we will send you a written explanation of the adjustment within two weeks from the date your refund is deposited. If we cannot make the direct deposit for any reason (for example, you don't enter complete and correct account information at line 73), we will send your refund to the mailing address on your return.

Direct deposit of your refund is not available if the refund would go to an account outside the U.S. (see *Note* on banking rules on page 34).

Debit cards

Your debit card(s) will be sent to the mailing address entered on your return. Debit cards are secure, easy to use, and flexible.

- Secure: We've designed the cards so that only you can activate your card. The cards offer fraud and theft protection.
- Easy to use: Use the card like any other debit card. Most banks and retail locations that accept credit cards will accept your refund debit card. You can call toll free or go online to check your balance. Once activated, your card remains valid for 18 months.
- Flexible: The debit card allows you to use your refund in several different ways:
 - Take it as a cash withdrawal from a bank even if you don't have a bank account. You will need to show identification.
 - Use it to make purchases from stores that accept Debit MasterCards.
 - Deposit it into your bank account (if you plan to do this, you should consider choosing to get your refund by *direct deposit* instead).
 - Make ATM withdrawals.

Joint returns – If you filed a joint return, separate debit cards will be mailed together in one envelope to you and your spouse. One or both of you can activate your card(s) to access the refund. Once activated, either card can access the entire amount of the refund.

Fees – In most instances, there's no charge to you for using the debit card.

- Cash withdrawal from a bank: no fee if you want to take the
 entire amount of your refund in cash at one time (\$1 fee for
 each later withdrawal). You don't need to have a bank account,
 but you must present ID to the teller.
- Retail sales: never a fee
- ATMs: If you use the issuing bank's ATM network, there's no fee. Fees probably apply if you use another ATM network.

For more information about the debit card, visit this Web site: **www.bankofamerica.com/nyrefund**



Paper checks

The Tax Department will mail your refund check to the mailing address entered on your return. Paper checks for joint filers will be issued with both names and must be signed by both spouses. Paper checks take weeks to be processed, printed, and mailed.

If you don't have a bank account, you will likely be charged a fee to cash your check. You may want to consider a debit card refund instead; there are several ways to get or spend your money without fees (be sure to carefully read the fee schedule before using the card).

Collection of debts from your refund

We will keep all or part of your overpayment (refund) if you owe a New York State tax liability or a New York City or Yonkers personal income tax liability, if you owe past-due support or a past-due legally enforceable debt to the IRS, to a New York State agency, or to another state, if you defaulted on a governmental education, state university, or city university loan, or if you owe a New York City tax warrant judgment debt. We will refund any amount that exceeds your debt.

A New York State agency includes any state department, board, bureau, division, commission, committee, public authority, public benefit corporation, council, office, or other entity performing a governmental or proprietary function for the state or a social services district.

If you have questions about whether you owe a past-due legally enforceable debt to the IRS, to another state, or to a New York State agency, contact the IRS, the other state, or the New York State agency.

For New York State tax liabilities or New York City or Yonkers personal income tax liabilities, call (518) 457-5434 or write to: NYS Tax Department, Civil Enforcement Division, W A Harriman Campus, Albany NY 12227-4000.

Disclaiming of spouse's debt

If you marked filing status 2 and you do not want to apply your part of the overpayment to your spouse's debt because you are not liable for it, complete Form IT-280, Nonobligated Spouse Allocation, and submit it with your original return. We need the information on Form IT-280 to process your refund as guickly as possible. You cannot file an amended return to disclaim your spouse's debt after you have filed your original return.

We will notify you if we keep your overpayment because of a past-due legally enforceable debt to the IRS or a tax debt to another state. You cannot use Form IT-280 to disclaim liability for a legally enforceable debt to the IRS, or to disclaim a tax liability owed to another state. You must contact the other state to resolve your responsibility for the asserted liability.

Line 69 - Estimated tax

Enter the amount of overpayment from line 67 that you want applied to your New York State, New York City, and Yonkers estimated income tax for 2015. The total of lines 68 and 69 should equal the amount on line 67.

Line 70 – Amount you owe

Enter on line 70 the amount of tax you owe plus any estimated income tax penalty you owe (see line 71 instructions) and any other penalties and interest you owe (see line 72 instructions).

If you choose to pay by electronic funds withdrawal, mark an **X** in the box, enter your account information on line 73 and enter your electronic funds withdrawal information on line 74.

To avoid other penalties and interest, pay any tax you owe by April 15, 2015.

For additional information on penalties and interest, visit our Web

Line 71 – Estimated tax penalty

Begin with these steps to determine if you may owe an estimated income tax penalty.

- 1. Locate the amount of your 2013 New York AGI as shown on your 2013 return;
- 2. Locate the amount of your 2013 New York income tax; then
- 3. Calculate the amount of your 2014 prepayments (the amount of withholding and estimated tax payments you have already made for 2014).

In general, you are not subject to a penalty if your 2014 prepayments equal at least 100% of your 2013 income tax based on a 12-month return.

However:

- If your 2013 New York AGI was more than \$150,000 (or \$75,000 if you are married filing separately for 2014) and you are not a farmer or a fisherman, your prepayments must equal at least 110% of your 2013 income tax based on a 12-month return;
- You may owe a penalty if line 70 is \$300 or more and represents more than 10% of the income tax shown on your 2014 return: and
- · You may owe a penalty if you underpaid your estimated income tax liability for any payment period.

For more information, see Form IT-2105.9, Underpayment of Estimated Income Tax by Individuals and Fiduciaries.

If you owe an estimated income tax penalty, enter the penalty amount on line 71. Also add the same amount to any tax due and enter the total on line 70. It is possible for you to owe an estimated income tax penalty and also be due a refund. In that case, subtract the estimated income tax penalty amount from the overpayment and enter the net result on line 67. Do not include any other penalty or interest amounts on line 67. Be sure to submit Form IT-2105.9 with your return.

Line 72 – Other penalties and interest

If you owe a late filing penalty, late payment penalty, or interest, enter the penalty and interest amount on line 72. Also add the same amount to any tax due and enter the total on line 70. You may compute the penalty and interest using the Penalty and Interest Calculator on our Web site.

Payment options

By automatic bank withdrawal

You may authorize the Tax Department to make an electronic funds withdrawal from your bank account either by completing line 73, or on our Web site.

This payment option is not available if the funds for your payment would come from an account outside the U.S. (see *Note* on banking rules on page 34).

File now/Pay later! You must specify a future payment date up to and including April 15, 2015. If you file before April 15, money will not be withdrawn from your account before the date you specify. To avoid interest and penalties, you must authorize a withdrawal on or before the filing deadline. If you designate a weekend or a bank holiday, the payment will be withdrawn the next business day. See line 73 instructions.



By check or money order

If you owe more than one dollar, include full payment with your return. Make check or money order payable in U.S. funds to **New** York State Income Tax and write your social security number and 2014 Income Tax on it. Do not send cash.

You must submit Form IT-201-V if you are making a payment by check or money order. For additional information, see Form IT-201-V.

Fee for payments returned by banks

The law allows the Tax Department to charge a \$50 fee when a check, money order, or electronic payment is returned by a bank for nonpayment. However, if an electronic payment is returned as a result of an error by the bank or the department, the department won't charge the fee.

If your payment is returned, we will send a separate bill for \$50 for each return or other tax document associated with the returned payment.

By credit card

You can use your American Express Cards®, Discover®/Novus®, MasterCard®, or Visa® to pay the amount you owe on your New York State income tax return. You can pay your income taxes due with your return by credit card through the Internet. The credit card service provider will charge you a convenience fee to cover the cost of this service, and you will be told the amount before you confirm the credit card payment. Please note that the convenience fee, terms, and conditions may vary between the credit card service providers.

You can make your payment by credit card regardless of how you file your income tax return. For returns filed before the due date, you can make credit card payments any time up to the due date. For returns filed on or after the due date, you should make your credit card payment at the same time you file your return. Credit cards cannot be used to pay any tax due on an amended return.

For additional information on the credit card payment program and the credit card service providers available for your use, go to our Web site.

Follow the simple instructions to enter personal identifying information, the credit card number and expiration date, and the amount of the payment (line 70 of Form IT-203). Have a copy of your completed New York State income tax return available. You will be told the amount of the convenience fee that the credit card service provider will charge you to cover the cost of this service. At this point you may elect to accept or cancel the credit card transaction.

If you accept the credit card transaction you will be given a confirmation number. Keep this confirmation number as proof of payment.

Unable to pay?

To avoid interest and penalty charges, you must file and pay the amount due by April 15, 2015.

If you cannot pay in full, you should file your return on time, and pay as much of the tax due as possible by automatic bank withdrawal, check, or money order. Also consider alternative payment methods such as a commercial or private loan, or a credit card transaction to pay any remaining balance.

You will be billed for any unpaid tax plus interest (see *Amount* you owe). Pay the bill immediately if you can; if you cannot, call the number provided on the bill to make other arrangements. If you fail to pay the amount due, New York State may file a tax warrant, seize your assets, and/or garnishee your wages to ensure payment.

Line 73 – Account information

If you marked the box that indicates your payment (or refund) would come from (or go to) an account outside the U.S.; stop. Do not complete lines 73a, 73b, or 73c (see Note below). All others, supply the information requested for lines 73a, 73b, and 73c.

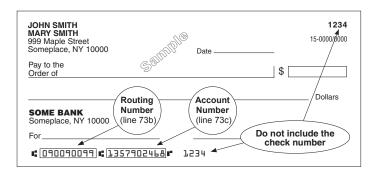
Note: Banking rules prohibit us from honoring requests for electronic funds withdrawal or direct deposit when the funds for your payment (or refund) would come from (or go to) an account outside the U.S. Therefore, if you marked this box, you must pay any amount you owe by check, money order, or credit card (see above); or if you are requesting a refund, we will send your refund to the mailing address on your return.

The following requirements apply to both direct deposit and electronic funds withdrawal:

On line 73a, mark an X in the box for the type of account:

- · If you mark personal or business checking, enter the account number shown on your checks. (On the sample check below, the account number is 1357902468. Do not include the check number.)
- · If you mark personal or business savings, you can get your savings account number from a preprinted savings account deposit slip, your passbook or other bank records, or from your bank.

Enter your bank's 9-digit routing number on line 73b. If the first two digits are not 01 through 12, or 21 through 32, the transaction will be rejected. On the sample check below, the routing number is 090090099.



Note: The routing and account numbers may appear in different places on your check.

If your check states that it is payable through a bank different from the one where you have your checking account, do not use the routing number on that check. Instead, contact your bank for the correct routing number to enter on line 73b.

Enter your account number on line 73c. The number can be up to 17 characters (both numbers and letters). Include hyphens (-) but omit spaces and special symbols. Enter the number from left to right and leave any unused boxes blank.

Contact your bank if you need to verify routing and account numbers or confirm that it will accept your direct deposit or process your electronic funds withdrawal.

If you encounter any problem with direct deposit to, or electronic withdrawal from, your account, call (518) 457-5181. Please allow six to eight weeks for processing your return.

Line 74 – Electronic funds withdrawal

Enter the date you want the Tax Department to make an electronic funds withdrawal from your bank account and the amount from line 70 you want electronically withdrawn. Enter a due date that is on or before the due date of your return. If we

receive your return after the due date or you do not enter a date. we will withdraw the funds on the day we accept your return.

Your confirmation will be your bank statement that includes a NYS Tax Payment line item.

We will only withdraw the amount that you authorize. If we determine that the amount you owe is different from the amount claimed on your return, we will issue you a refund for any amount overpaid or send you a bill for any additional amount owed. which may include penalty and interest.

You may revoke your electronic funds withdrawal authorization only by contacting the Tax Department at least 5 business days before the payment date.

If you complete the entries for electronic funds withdrawal, do not send a check or money order for the same amount due unless you receive a notice.

Step 10 – Sign and date your return

Third-party designee

Do you want to authorize a friend, family member, return preparer, or any other individual (third-party designee) to discuss this tax return and questions arising from it with the New York State Tax Department?

If No, mark an X in the No box.

If Yes, mark an X in the Yes box. Print the designee's name, phone number, and any five numbers the designee chooses as his or her personal identification number (PIN). If you want to authorize the paid preparer who signed your return to discuss it with the Tax Department, print the preparer's name and phone number in the spaces for the designee's name and phone number (you do not have to provide a PIN).

If you mark the Yes box, you (and your spouse, if filing a joint return) are authorizing the Tax Department to discuss with the designee any questions related to this return. You are also authorizing the designee to give and receive confidential taxpayer information relating to:

- this return, including missing information,
- any notices or bills arising from this filing that you share with the designee (they will not be sent to the designee),
- · any payments and collection activity arising from this filing, and
- · the status of your return or refund.

This authorization will not expire but will only cover matters relating to this return. If you decide to revoke this designee's authority at any time, call us (see Need help?).

You are not authorizing the designee to receive your refund, bind you to anything (including any additional tax liability), or otherwise represent you before the Tax Department. If you want someone to represent you or perform services for you beyond the scope of the third-party designee, you must designate the person using another method such as Form DTF-280, Tax Information Authorization, or a power of attorney. For additional information on third-party designees and other types of authorizations, visit our Web site.

Paid preparer's signature

If you pay someone to prepare your return, the paid preparer must also sign it and fill in the other blanks in the paid preparer's area of your return. A person who prepares your return and does not charge you should not fill in the paid preparer's area.

Paid preparer's responsibilities - Under the law, all paid preparers must sign and complete the paid preparer section of the return. Paid preparers may be subject to civil and/or criminal sanctions if they fail to complete this section in full.

When completing this section, enter your New York tax preparer registration identification number (NYTPRIN) if you are required to have one. If you are not required to have a NYTPRIN, enter in the NYTPRIN excl. code box one of the specified 2-digit codes listed below that indicates why you are exempt from the registration requirement. You must enter a NYTPRIN or an exclusion code. Also, you must enter your federal preparer tax identification number (PTIN) if you have one; if not, you must enter your social security number.

Code	Exemption type	Code	Exemption type
01	Attorney	02	Employee of attorney
03	CPA	04	Employee of CPA
05	PA (Public Accountant)	06	Employee of PA
07	Enrolled agent	08	Employee of enrolled agent
09	Volunteer tax preparer	10	Employee of business preparing that business' return

See our Web site for more information about the tax preparer registration requirements.

Your signature(s)

In the spaces provided at the bottom of page 4, sign and date your original return and enter your occupation. If you are married and filing a joint return, and you are not required to submit Form IT-203-C, you must both sign Form IT-203. If you are required to submit Form IT-203-C, only the spouse with New York source income must sign Form IT-203. Your return cannot be processed if you do not properly sign it and submit a signed Form IT-203-C, if required. Keep your signature(s) within the spaces provided.

If the return is for someone who died and there is no surviving spouse to sign it, print or type the name and address of the person signing it below the signature. For additional information about deceased taxpayers, see page 44.

Daytime phone number

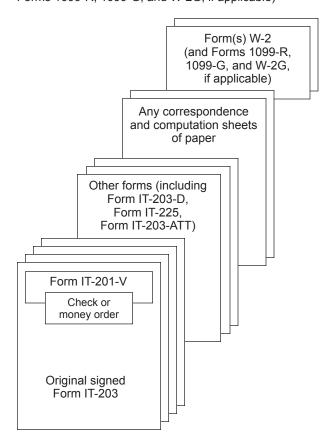
This entry will enable the Tax Department to correct minor errors or omissions by calling you rather than writing or sending back your return.



Step 11 – Finish your return

Take a moment to go over your return to avoid errors that may delay your refund. Finish your return as shown below. **Do not** staple any items to the return.

- 1) Make a copy of your return, and any other forms or papers you are submitting, for your records. You may be asked by the Tax Department to provide copies of these records after you have filed your income tax return.
- 2) Enclose the following in an envelope (see illustration):
 - your check or money order and Form IT-201-V if you owe tax and are not paying by another option
 - · your original, signed return
 - · other forms, including Form IT-203-D, Form IT-225, and Form IT-203-ATT
 - · any correspondence and computation sheets of paper
 - your wage and tax statements: federal Form(s) W-2 (and Forms 1099-R, 1099-G, and W-2G, if applicable)



3) Include the following on your envelope:

- · your return address
- enough postage (some returns require additional postage)
- the appropriate mailing address (see below)
- 4) Mail your return by April 15, 2015.
 - · If enclosing a payment (check or money order and Form IT-201-V), mail to:

STATE PROCESSING CENTER PO BOX 15555 **ALBANY NY 12212-5555**

· If not enclosing a payment, mail to: STATE PROCESSING CENTER PO BOX 61000 **ALBANY NY 12261-0001**

Private delivery services

If you choose, you may use a private delivery service, instead of the U.S. Postal Service, to mail in your form and tax payment. However, if, at a later date, you need to establish the date you filed or paid your tax, you cannot use the date recorded by a private delivery service unless you used a delivery service that has been designated by the U.S. Secretary of the Treasury or the Commissioner of Taxation and Finance. (Currently designated delivery services are listed in Publication 55. Designated Private Delivery Services. See Need help? for information on obtaining forms and publications.) If you have used a designated private delivery service and need to establish the date you filed your form, contact that private delivery service for instructions on how to obtain written proof of the date your form was given to the delivery service for delivery. See Publication 55 for where to send the forms covered by these instructions.

Privacy notification

New York State Law requires all government agencies that maintain a system of records to provide notification of the legal authority for any request, the principal purpose(s) for which the information is to be collected, and where it will be maintained. To view this information, visit our Web site, or, if you do not have Internet access, call and request Publication 54, Privacy Notification. See Need help? for the Web address and telephone number.

Instructions for Form IT-203-ATT, Other Tax Credits and Taxes

Purpose of Form IT-203-ATT

If you are claiming other New York State, New York City, or Yonkers credits that are not entered directly on Form IT-203, or if you are subject to other New York State taxes, you must complete Form IT-203-ATT and submit it with your Form IT-203.

Line instructions

Enter your name and social security number as they are listed on your Form IT-203. If you are filing a joint return, enter both names and the social security number of the taxpayer listed first on your Form IT-203.

Complete the appropriate form for each credit you are claiming (see the credit charts on pages 8 through 11 for a listing of credits) or to compute other taxes you may have to pay. Follow the form's instructions for how to enter the money amount(s) and code number(s) on Form IT-203-ATT.

You must submit all applicable credit forms and tax computations with Form IT-203.

See the specific instructions for lines 2, 7, 10, and 11 below.

Line A

If you (or an S corporation of which you are a shareholder, or partnership of which you are a partner) are convicted of an offense defined in New York State Penal Law Article 200 (Bribery Involving Public Servants and Related Offenses) or 496 (Corrupting the Government), or section 195.20 (Defrauding the Government), you must mark an \boldsymbol{X} in the Yes box. If you marked Yes, you are not eligible for any tax credit allowed under Tax Law Article 9, 9-A, 32, or 33, or any business tax credits allowed under Tax Law Article 22. A business tax credit allowed under Article 22 is a tax credit allowed to taxpayers under Article 22 that is substantially similar to a tax credit allowed to taxpayers under Article 9-A.

Line 2

If you received an accumulation distribution as a beneficiary of a trust, you may be allowed an accumulation distribution credit for your share of:

· New York State income taxes paid by the trust*, and

 any income tax imposed on the trust by another state, political subdivision within that state, or the District of Columbia on income sourced to the other jurisdiction.* However, this credit cannot be more than the percentage of tax due determined by dividing the portion of the income taxable to the trust in the other jurisdiction and taxable to the beneficiary in New York by the beneficiary's total New York Income.

The credit may not reduce your tax due to an amount less than would have been due if the accumulation distribution was excluded from your New York AGI. Submit a copy of the computation of your New York State accumulation distribution credit and enter the amount of the credit on line 2.

*These amounts should be provided to you by the trust.

Line 7 – Special instructions for residential fuel oil storage tank credit carryover and solar and wind energy credit carryover

Residential fuel oil storage tank credit carryover – There is no form for computing the residential fuel oil storage tank credit carryover. If you are using any unused credit from last year, you must submit a schedule showing how you computed the amount being used. Enter the amount and code *054* on a line between lines 7a-7n.

Solar and wind energy credit carryover – There is no form for computing the solar and wind energy credit carryover. If you are using any unused credit from last year, you must submit a schedule showing how you computed the amount being used. Enter the amount and code *052* on a line between lines 7a-7n.

Lines 10 and 11

If you wrote *EIC* in the box to the left of line 43 on Form IT-203 because you are having the IRS compute your earned income credit, write *EIC* in the box(es) (not in the money column(s)) to the left of line(s) 10 or 11; leave the money column(s) blank.

Instructions for Form IT-203-B, Nonresident and Part-Year Resident Income Allocation and College Tuition Itemized Deduction Worksheet

Schedule A – Allocation of wage and salary income to New York State

If any amount included on line 1 of Form IT-203 in the *Federal amount* column represents wage and salary income earned from work within New York State and outside of New York State while a nonresident, and that income does not depend directly on the volume of the business transacted (for example, hourly wages), you must complete Schedule A to compute the amount earned in New York State. For each job where such wages or salaries were earned both inside New York State and outside New York State, you must complete a separate Schedule A.

If you were married and both you and your spouse worked in New York State and earned wages subject to allocation, each of you must complete a separate Schedule A for each job with allocable wages. Work days are days on which you were required to perform the usual duties of your job. Any allowance for days worked outside New York State must be based upon the performance of services which, because of necessity (not convenience) of the employer, obligate the employee to out-of-state duties in the service of his or her employer. Such duties are those which, by their very nature can not be performed at the employer's place of business.

Applying the above principles, normal work days spent at home are considered days worked in New York State, and days spent working at home that are not normal work days are considered to be nonworking days. Under this rule, days worked at home are considered New York work days only if the employee's assigned or primary work location is at an established office or other bona fide place of business of the employer (a bona fide employer office) in New York State. If the employee's assigned or primary work location is at an established office or other bona fide place

Instructions for Form IT-203-B (continued)

of business of the employer outside New York State, then any normal work day worked at home would be treated as a day worked outside New York State.

If an employee's assigned or primary office is in New York State, any normal work day spent at the home office will be treated as a day worked outside the state if the employee's home office is a bona fide employer office. Any day spent at the home office that is not a normal work day would be considered a nonworking day. For more information on a bona fide employer office, see TSB-M-06(5)I, New York Tax Treatment of Nonresidents and Part-Year Residents Application of the Convenience of the Employer Test to Telecommuters and Others. This TSB-M is available on the Tax Department's Web site.

Line instructions

Line 1a – Enter the total number of days you were employed at this job during the year while you were a nonresident. If you were employed at the same job from January 1 through December 31, you would enter 365 (except in leap years). If the period of employment is less than a full year, enter the actual period of employment. If you were employed in and out of New York State for separate periods of 170 days by one employer and 195 days by another employer, you would enter 170 on the first Schedule A, line 1a, and enter 195 on the second Schedule A, line 2a.

Line 1b – Enter the total number of Saturdays and Sundays not worked during this period of employment.

Line 1c – Enter the total number of holidays (such as Christmas, Thanksgiving or Columbus Day) not worked during this period of employment.

Line 1d – Enter the total number of days you did not work because of sickness during this period of employment.

Line 1e – Enter the total number of days you did not work because you were on vacation during this period of employment.

Line 1f – Enter the total number of days you did not work for other reasons during this period of employment.

Line 1o – Enter the amount of wages, salaries, tips, etc. earned during the nonresident period. If you changed your residence into or out of New York State during the year, do not include any income earned during the resident period in this amount.

Line 1p – If you have to allocate wages or salaries received from more than one job, total the line p amounts from all Schedule A sections and include the total on Form IT-203, line 1, in the *New York State amount* column.

If you are married filing jointly, include the combined amounts of wages allocated to New York from the separate Schedule A sections completed by you and your spouse on Form IT-203, line 1, in the *New York State amount* column.

Failure to complete Schedule A and submit it with your Form IT-203 will result in a delay in the processing of your return.

Schedule B – Living quarters maintained in New York State by a nonresident

Complete this schedule if you marked the Yes box at item H on Form IT-203. If you or your spouse had living quarters available for your use in New York State during any part of 2014, (whether or not you personally used those living quarters for any part of the year) enter the address(es). These living quarters would

include a house, apartment, co-op or any other living quarters that are suitable for year-round use, maintained or paid for by you or your spouse, or any living quarters maintained for your use by another person, family member, or employer.

For example, if a company were to lease an apartment for the use of the company's president or chief executive officer, and the dwelling was principally available to that individual, the individual would be considered as maintaining living quarters in New York even though others might use the apartment on an occasional basis.

Enter the number of days you were in New York State, even if on personal business. (**Married filing jointly?** If both spouses spent days in New York State, enter the higher number of days.) Do not count days you traveled through New York State to use a common carrier such as an airplane, train, or bus.

Note: If you marked the Yes box at item H, and you spent 184 days or more (any part of a day is a day for this purpose) in New York State, you may be considered a resident for New York State income tax purposes. The determination of residency is based on the facts and circumstances of your own situation. See the definition of Resident, Nonresident, and Part-year resident in these instructions and the Nonresident Audit Guidelines available on our Web site.

In addition, if you marked the Yes box at item H and the living quarters were located in New York City or Yonkers, you may also be considered a resident of New York City or Yonkers for income tax filing purposes.

If you meet the definition of a resident of New York State, New York City, or Yonkers, you may **not** file Form IT-203. You must file Form IT-201, *Resident Income Tax Return*.

Schedule C – College tuition itemized deduction worksheet

If you, your spouse, or your dependent(s) were a student enrolled at or attending an institution of higher education, you may be entitled to a college tuition itemized deduction. The maximum deduction allowed is \$10,000 per eligible student.

You must complete Schedule C and submit Form IT-203-B with your return if you are claiming the college tuition itemized deduction.

Note: If a student is claimed as a dependent on another person's New York State tax return, only the person who claims the student as a dependent may claim the itemized deduction. If a student is **not** claimed as a dependent on another person's New York State tax return, only the student may claim the itemized deduction.

Eligible student includes the taxpayer, the taxpayer's spouse, and the taxpayer's dependent (for whom an exemption for New York State income tax purposes is allowed).

An *institution of higher education* means any institution of higher education or business, trade, technical, or other occupational school, located in or out of New York State. The institution must be recognized and approved by either the regents of the University of New York or a nationally recognized accrediting agency or association accepted by the regents. In addition, the institution or school must provide a course of study leading to the granting of a post-secondary degree, certificate, or diploma.

Where referenced on Schedule C and in these instructions, the term *college or university* includes all the above institutions.

Instructions for Form IT-203-B (continued)

Qualified college tuition expenses include tuition required for the enrollment or attendance of the eligible student at an institution of higher education. The expenses may be paid by cash, check, credit card, or with borrowed funds. The eligible student does not need to be enrolled in a degree program or attend full time for the expenses to qualify. However, only expenses for undergraduate enrollment or attendance qualify. Expenses for enrollment or attendance in a course of study leading to the granting of a postbaccalaureate or other graduate degree do not qualify.

Payments on behalf of an eligible student from a qualified state tuition program (such as **New York's** 529 college savings program) are considered qualified tuition expenses for purposes of the college tuition deduction. If you claim the student as a dependent, these payments are treated as paid by you.

Generally, qualified tuition expenses paid on behalf of an eligible student by someone other than the student (such as a relative) are treated as paid by the student. However, if the eligible student is claimed as a dependent on another person's New York State income tax return, only the person who claims the student as a dependent for income tax purposes may claim the deduction for college tuition expenses that were paid (or treated as paid) by the student. This is the case even if the expenses were paid from the student's earnings, gifts, inheritances, or savings.

If you or the eligible student claims a federal deduction or credit for qualified college tuition expenses, you can still use these expenses to compute the college tuition itemized deduction.

Qualified tuition expenses do not include:

- tuition paid through the receipt of scholarships or financial aid (for this purpose, financial aid does not mean student loans, other loans and grants that must be repaid either before or after the student ceases attending school);
- amounts paid for room and board, insurance, medical expenses (including student health fees), transportation, or other similar personal, living, or family expenses; or
- fees for course-related books, supplies, equipment, and nonacademic activities, even if the fees are required to be paid to the institution as a condition of enrollment or attendance.

Special rules

Limitation

The maximum amount of qualified college tuition expenses allowed for each eligible student is \$10,000. However, there is no limit on the number of eligible students for whom you may claim the itemized deduction.

Spouses filing separately

If you and your spouse are filing separate returns, you may each claim your separately computed college tuition itemized deduction. However, you must each claim your separately computed itemized deduction based only upon the amount of qualified college tuition expenses you paid (or that were treated as if paid by you) for yourself, your spouse, or a person who you claim as a dependent on your separate return. You cannot claim expenses for a dependent claimed by your spouse.

For more information on the college tuition itemized deduction, go to our Web site.

Line A – Enter the first and last name of the eligible student. List each eligible student only once on line A. If you are claiming the

college tuition itemized deduction for more than three students, submit a separate statement with your Form IT-203-B. Write your name and social security number on the statement.

Line C – If the eligible student is someone other than you or your spouse, the student must be claimed as a dependent on your New York State return. If the eligible student is you or your spouse, mark an **X** in the **No** box.

Lines D and E – Enter the EIN and name of the college or university to which qualified college tuition expenses were paid. Obtain the EIN from Form 1098-T, *Tuition Statement*, or contact the college or university.

If the eligible student attended more than one college or university during the tax year, enter the EIN and name of the last one attended.

Line F – If No, stop; these tuition expenses do not qualify for the deduction. Only expenses for undergraduate enrollment or attendance qualify.

Line G – Enter only qualified college tuition expenses paid for the eligible student in 2014.

If you paid qualified college tuition expenses in 2014 for an academic period that begins in 2015 or after, those expenses are considered eligible expenses for the 2014 college tuition itemized deduction.

Expenses reimbursed to you from your employer are not eligible for the college tuition itemized deduction. When figuring your itemized deduction, you must reduce the total of your qualified college tuition expenses by any scholarships or financial aid received or by any refunds of qualified expenses. If you have not received a refund, scholarship, or other form of financial aid before you file your tax return, reduce your qualified expenses by the amount that will be received if you can determine this amount. If the refund, scholarship, or financial aid is received after you have filed your return, you must file Form IT-203-X, Amended Nonresident and Part-Year Resident Income Tax Return. Compute the amount by which your deduction would have been reduced if the refund, scholarship, or financial aid had been received in the year for which you claimed the deduction.

Line H – Enter for each student listed on line A the lesser of \$10,000 or the amount of qualified college tuition expenses shown on line G.

If you paid qualified college tuition expenses to more than one college or university for the same eligible student, enter the total qualified expenses paid to all institutions during 2014 for that student on one line.

Instructions for Form IT-203-D, Nonresident and Part-Year Resident Itemized Deduction Schedule

General information

The starting point in computing your New York itemized deduction amount is your federal itemized deductions from federal *Schedule A*. However, differences between federal and New York State tax laws make it necessary to make certain adjustments to your federal itemized deductions in computing your New York itemized deduction.

The subtraction adjustments on line 9 reflect the fact that New York does not allow certain federal itemized deductions such as the federal deduction for state and local income taxes (or general sales tax, if applicable). Because of limits on certain federal deductions, and the overall limit on federal itemized deductions applicable to higher income taxpayers, it may be necessary for you to complete one or more worksheets to determine the amount of the New York subtraction adjustment.

The addition adjustments on lines 11 and 12 reflect the fact that New York allows certain deductions that are not allowed for federal purposes such as expenses for qualified college tuition expenses and expenses related to income that is exempt from federal tax but subject to New York tax.

Also, further adjustments may be required if you are subject to the New York itemized deduction adjustment for higher income taxpayers (line 14).

Before you begin, locate your federal *Schedule A*, and, if you were required to complete it, the federal itemized deduction worksheet in the instructions for Form 1040.

Line instructions

Lines 1 through 8

Enter the amounts from the designated lines of your federal *Schedule A* (Form 1040).

Line 9 - Subtraction adjustments A through F

To compute your New York itemized deduction, you must subtract certain amounts deducted on your federal return that cannot be deducted on your state return. Follow these steps:

- Add the amounts of the adjustments described in items A through F. If this total includes any of the adjustments described in items B through F, list them on a separate piece of paper marked *itemized deduction schedule - subtraction adjustments*. Identify the amount of each adjustment by letter (B through F) and submit that paper with your Form IT-203-D.
 - A State, local, and foreign *income* taxes (or general sales tax, if applicable) from federal *Schedule A*, lines 5 and 8.
 - B Ordinary and necessary expenses paid or incurred in connection with income, or property held for the production of income, which is exempt from New York income tax but only to the extent included in total federal itemized deductions.
 - C Amortization of bond premium attributable to 2014 on any bond whose interest income is exempt from New York income tax, but only to the extent included in total federal itemized deductions.
 - D Interest expense on money borrowed to purchase or carry bonds or securities whose interest is exempt from New York income tax, but only to the extent included in total federal itemized deductions.
 - E If you are a shareholder of a federal S corporation that could elect but did not elect to be a New York S corporation, any S corporation deductions included in

- your total federal itemized deductions. If an S corporation short year is involved, you must allocate those deductions.
- F Premiums paid for long-term care insurance to the extent deducted in determining federal taxable income (from line 5 of Worksheet 1 below).

	Long-term care adjustment	
1	Amount of long-term care premiums included on federal Schedule A, line 1	1
2	Amount from federal Schedule A, line 1	2
3	Divide line 1 by line 2 and round to the fourth decimal place	3
4	Amount from federal Schedule A, line 4	4
5	Multiply line 4 by line 3	5

Partners: Include on line 9 the subtractions described above that apply to your share of partnership deduction items. Obtain your share of partnership items from your Form IT-204-IP, lines 26a through 26f.

S corporation shareholders: If you are a shareholder of a federal S corporation that is a New York S corporation, or if you were not eligible to make the election to treat your corporation as a New York S corporation because the corporation is not subject to Article 9-A, general business corporation franchise tax, or Article 32, banking corporation franchise tax, include on line 9 subtractions B, C, D, and F described above that apply to your pro rata share of S corporation items of income, loss or, deduction. If the election to be a New York S corporation terminated during the tax year, you must allocate those items. Obtain your share of S corporation items from the S corporation.

If you are a shareholder of a federal S corporation that could, but did not, elect to be a New York S corporation, include subtraction E only.

- 2) If the amount on Form IT-203, line 19 (Federal amount column), is **equal to or less than** the applicable amount in Table 1 below based on your filing status, enter the total of your subtraction adjustments on line 9.
- If the amount on Form IT-203, line 19 (Federal amount column), is more than the applicable amount in Table 1 below based on your filing status, you must complete Worksheet 2 below.

Table 1	
Filing status A	pplicable amount
Single ①	\$ 254,200
Married filing joint return ②, or qualifying widow(er) ⑤ with a dependent child	305,050
Married filing separate return ③	152,525
Head of household @ (with qualifying person)	279,650

Instructions for Form IT-203-D (continued)

	Worksheet 2		
1	Enter amount from line 9 of the federal itemized deduction worksheet in the instructions for line 29 of federal Form 1040, Schedule A	1	
2	Enter amount from federal itemized deduction worksheet, line 3	2	
3	Divide line 1 by line 2 and round to the fourth decimal place	3	
4	Amount of subtraction adjustment A (described above)	4	
5	Amount of subtraction adjustments B and C described above that are included in total federal itemized deductions from federal Schedule A, line 29, before any federal disallowance. Also include that portion of the deductions under subtraction adjustment E that is included in lines 19, 27, and 28 of federal Schedule A (e.g., contributions)		
6	Add line 4 and line 5	6	
7	Multiply line 6 by line 3	7	
8	Subtract line 7 from line 6	8	
9	Enter the amount of subtraction adjustments D and E described above, excluding that portion of E included in line 5 above		
10	Enter the amount from Worksheet 1 , line 51	0	
11	Add lines 8, 9, and 10. Enter the total on Form IT-203-D, line 9.	11	

Line 10

Subtract line 9 from line 8 and enter the result.

If you made no entry on line 9, enter the amount from line 8 on line 10.

Line 11

Enter the amount from Form IT-203-B, Schedule C, line 2. You must first complete all of Schedule C in order to compute the college tuition itemized deduction. If you fail to complete Schedule C, your college tuition itemized deduction could be disallowed. See the instructions for Schedule C.

Line 12 – Addition adjustments G, H, and I

In computing your New York itemized deduction, you may add certain amounts that you were not entitled to deduct on your federal return but that you may deduct on your New York State return.

List any of the addition adjustments below that apply to you on a separate piece of paper marked *itemized deduction schedule - addition adjustments*. Identify the amount of each adjustment that applies to you by letter (G, H, and I). Add all of your addition adjustments and enter the total on line 12. Submit that paper with your Form IT-203-D.

G Interest expense on money borrowed to purchase or carry bonds or securities whose interest is subject to New York income tax, but exempt from federal income tax, if this interest expense was not deducted on your federal return or shown as a New York subtraction.

- H Ordinary and necessary expenses paid or incurred during 2014 in connection with income, or property held for the production of income, which is subject to New York income tax but exempt from federal income tax, if these expenses were not deducted on your federal return or shown as a New York subtraction.
- I Amortization of bond premium attributable to 2014 on any bond whose interest income is subject to New York income tax, but exempt from federal income tax, if this amortization was not deducted on your federal return or shown as a New York subtraction.

Partners: Include on line 12 the additions described above that apply to your share of partnership deduction items. Obtain your share of partnership items from your Form IT-204-IP, lines 24a through 24f.

S corporation shareholders: If you are a shareholder of a federal S corporation that is a New York S corporation for the tax year, or if you were not eligible to make the election to treat your corporation as a New York S corporation because the corporation is not subject to Article 9-A, general business corporation franchise tax, or Article 32, banking corporation franchise tax, include on line 12 additions G through I, described above, that apply to your pro rata share of S corporation items of income, loss, or deduction. If the election to be a New York S corporation terminated during the tax year, you must allocate those items. Obtain your share of S corporation items from the S corporation.

Line 13 - Add lines 10, 11, and 12 and enter the total on line 13.

If you made no entry on lines 11 and 12, enter the amount from line 10 on line 13.

(continued)

Instructions for Form IT-203-D (continued)

Line 14 - Itemized deduction adjustment

Enter the amount of your itemized deduction adjustment. If Form IT-203, line 32 is:

- \$100,000 or less, leave line 14 blank and go to line 15;
- more than \$100,000 but not more than \$475,000, fill in Worksheet 3 below;
- more than \$475,000 but not more than \$525,000, fill in Worksheet 4 below;
- more than \$525,000 but not more than \$1,000,000, enter 50% (.50) of line 13 on line 14;
- more than \$1,000,000 but not more than \$10,000,000, fill in Worksheet 5 below; or
- more than \$10,000,000, fill in Worksheet 6 below.

	Worksheet 5
1	Enter the amount from line 13 1
2	Enter 50% (.50) of your gifts to charity (line 4)
3	Subtract line 2 from line 1 3
	Enter this amount on line 14.

	Worksheet 6
1	Enter the amount from line 13 1
2	Enter 25% (.25) of your gifts to charity (line 4) 2 2
3	Subtract line 2 from line 1 3
	Enter this amount on line 14.

Line 15 – Compare the amount on line 15 to your New York standard deduction amount from the standard deduction table on page 26. For greater tax savings, enter the larger of these amounts on Form IT-203, line 33 and mark an **X** in the appropriate box, **Standard** or **Itemized**. If you choose the itemized deduction, you must submit Form IT-203-D with your return

If you are married and filing separate returns (filing status ③), see the caution for Form IT-203, line 33 on page 26.

Additional information

Definitions used to determine resident, nonresident, or part-year resident

You may have to pay income tax as a New York State resident even if you are not considered a resident for other purposes. For income tax purposes, your resident status depends on where you were domiciled and where you maintained a permanent place of abode during the tax year.

Domicile

In general, your *domicile* is the place you intend to have as your permanent home. Your domicile is, in effect, where your permanent home is located. It is the place you intend to return to after being away (as on vacation abroad, business assignment, educational leave, or military assignment).

You can have only one domicile. Your New York domicile does not change until you can demonstrate that you have abandoned your New York domicile and established a new permanent domicile outside New York State.

A change of domicile must be *clear and convincing*. Easily controlled factors such as where you vote, where your driver's license and registration are issued, or where your will is located are **not** primary factors in establishing domicile. To determine whether you have, in fact, changed your domicile, you should compare (1) the size, value, and nature of use of your first residence to the size, value, and nature of use of your newly acquired residence; (2) your employment and/or business connections in both locations; (3) the amount of time spent in both locations; (4) the physical location of items that have significant sentimental value to you in both locations; and (5) your close family ties in both locations. A change of domicile is *clear* and convincing only when your primary ties are clearly greater in the new location. When weighing your primary ties, keep in mind that some may weigh more heavily than others, depending upon your overall lifestyle. If required by the Tax Department, it is the taxpaver's responsibility to produce documentation showing the necessary intention to effect a change of domicile.

If you move to a new location but intend to stay there only for a limited amount of time (no matter how long), your domicile does not change. For example, Mr. Green of ABC Electronics in Newburgh, New York, was temporarily assigned to the Atlanta, Georgia branch office for two years. After his stay in Atlanta, he returned to his job in New York. His domicile did not change during his stay in Georgia; it remained New York State.

If your domicile is in New York State and you go to a foreign country because of a business assignment by your employer, or for study, research or any other purpose, your domicile does not change unless you show that you definitely do not intend to return to New York.

Permanent place of abode

In general, a permanent place of abode is a residence (a building or structure where a person can live) that you permanently maintain, whether you own it or not, that is suitable for year-round use. A permanent place of abode usually includes a residence your spouse owns or leases. For additional information, visit our Web site.

However, a residence maintained by a full-time student enrolled at an institution of higher education in an undergraduate degree program leading to a baccalaureate degree and occupied by the student while attending the institution is not a permanent place of abode with respect to that student. For additional information, see TSB-M-09(15)I, Amendment to the Definition of Permanent Place of Abode in the Personal Income Tax Regulations Relating to Certain Undergraduate Students.

Note: Special rules apply to military personnel and their spouses; see Publication 361, *New York State Income Tax Information For Military Personnel and Veterans*.

Resident

You are a New York State resident for income tax purposes if:

Your domicile is not New York State but you maintain a
permanent place of abode in New York State for more than
11 months of the year and spend 184 days or more (any part
of a day is a day for this purpose) in New York State during the
tax year. (In this instance, you must file Form IT-201, Resident
Income Tax Return.)

Note: If you maintain a permanent place of abode in New York State but are claiming to be a nonresident for tax purposes, you must be able to provide adequate records to substantiate that you did not spend more than 183 days of the tax year in New York State.

However, if you are a member of the armed forces, and your domicile is not New York State, you are not a resident under this definition. Also, if you are a military spouse domiciled in another state, but located in New York State solely to be with your spouse (who is a member of the armed services present in New York State in compliance with military orders), you are not considered a resident under this definition. For more information, see TSB-M-10(1)I, *Military Spouses Residency Relief Act*; or

 Your domicile is New York State. However, even if your domicile is New York, you are not a resident if you meet all three of the conditions in either Group A or Group B as follows:

Group A

- You did not maintain any permanent place of abode in New York State during the tax year; and
- You maintained a permanent place of abode outside New York State during the entire tax year; and
- 3) You spent **30 days or less** (any part of a day is a day for this purpose) in New York State during the tax year.

Group B

- You were in a foreign country for at least 450 days (any part of a day is a day for this purpose) during any period of 548 consecutive days; and
- You, your spouse (unless legally separated), and minor children spent 90 days or less (any part of a day is a day for this purpose) in New York State during this 548-day period; and
- 3) During the nonresident portion of the tax year in which the 548-day period begins, and during the nonresident portion of the tax year in which the 548-day period ends, you were present in New York State for no more than the number of days which bears the same ratio to 90 as the number of days in such portion of the tax year bears to 548. The following formula illustrates this condition:

Number of days in the nonresident portion \times 90 = Maximum of days in New Y

Maximum number of days allowed in New York State

Nonresident

You are a New York State nonresident if you were not a resident of New York State for any part of the year.

Part-year resident

You are a New York State part-year resident if you meet the definition of resident or nonresident for only part of the year.

New York City and Yonkers

For the definition of a **New York City** or **Yonkers** resident, nonresident, and part-year resident, see the definitions of a New York State resident, nonresident, and part-year resident, and substitute *New York City* or *Yonkers* in place of *New York State*.

Special accruals for full-year nonresidents

You are subject to special accrual rules in computing your New York State personal income tax for 2014 if you meet the following criteria:

- you were a resident of New York State on December 31, 2013, or you became a resident of New York State on January 1, 2015, and
- you had accrued income (see below) for 2014.
 You have accrued income for 2014 if either of the following apply:
 - you have an item of income that was fixed and determinable in a tax year prior to 2014, but you are reporting that income for federal income tax purposes in tax year 2014; or
 - you have an item of income from a non-New York source that was fixed and determinable in tax year 2014, but you will be reporting that income for federal income tax purposes in a tax year after 2014.

Income from a non-New York source is income that is not attributable to (1) a business, trade, profession, or occupation carried on in New York State, or (2) the ownership of any interest in real or tangible personal property in New York State.

If you are subject to the special accrual rules, see the instructions for Form IT-225, addition modification number A-115 and subtraction modification number S-129.

Special accruals for part-year residents

Income accrues to you as a taxpayer when the amount of income becomes fixed and determinable and you have an unrestricted right to receive it.

An accrued expense is a cost that has been incurred but not yet paid.

If you are an individual moving out of New York State, accrued income is income you earned during your New York State resident period but did not receive until after you became a nonresident of New York State.

If you moved out of New York State, you must accrue any item of income, gain, loss, or deduction that, under an accrual method of accounting, would be reportable at the time you changed your residence. This includes income or gain you elected to report on the installment basis. You must also include the total taxable amount of lump-sum distributions subject to the separate tax on lump-sum distributions (Form IT-230).

If you are an individual moving into New York State, accrued income is income you earned from a non-New York State source during your nonresident period but received after you became a New York State resident.

If you became a resident of New York State during the tax year, you must accrue any item of income, gain, loss, or deduction

that, under an accrual method of accounting, would be reportable at the time you changed your residence. However, no accrual is required or allowed for items of income, gain, loss, or deduction derived from or connected with New York State sources.

For any subsequent tax year, any item of income, gain, loss, or deduction accrued up to the time you changed your residence must be excluded in determining your New York source income, New York adjusted gross income, or total taxable amount of lump-sum distributions.

If you are subject to the special accrual rules, see the instructions for Form IT-225, addition modification number A-115 and subtraction modification number S-129.

Estates and trusts

Estates and trusts are subject to the New York State personal income tax. The fiduciary for an estate or trust must file Form IT-205, *Fiduciary Income Tax Return*. Each nonresident and part-year resident beneficiary of an estate or trust must include his or her share of the estate or trust income, if any portion of that income is derived from or connected with New York sources, on Form IT-203. For more information on responsibilities of beneficiaries, see *Beneficiaries* (estates and trusts) on page 23.

Deceased taxpayers

If a taxpayer died after 2013 and before filing a return for 2014, the taxpayer's spouse or personal representative may have to file and **sign** a return for that taxpayer. A personal representative can be an executor, administrator or anyone who is in charge of the deceased taxpayer's property. If a taxpayer did not have to file a federal return but had New York State tax withheld, a New York return must be filed to get a refund. If a joint federal income tax return was filed for the deceased taxpayer and the surviving spouse, a joint New York State return can be filed on Form IT-203. Write *Filing as surviving spouse* in the area where you sign the return. If someone else is the personal representative for the deceased spouse, he or she must also sign the return. The person who files the return for the deceased taxpayer should write the deceased taxpayer's date of death in the area indicated near the top of the return.

Partnerships/limited liability partnerships or companies

Partnerships, limited liability partnerships (LLPs) and limited liability companies (LLCs), limited liability investment companies (LLICs) and limited liability trust companies (LLTCs) that are treated as partnerships for federal purposes are not subject to the New York State personal income tax, but individual partners (members) of the partnerships are.

If your partnership has a partner who is a New York State resident, or if the partnership has any income from New York State sources, it must file Form IT-204, *Partnership Return*. If your partnership carried on a business in New York City, it may also have to file New York City's Form NYC-204, *Unincorporated Business Tax Return for Partnerships (including Limited Liability Companies)*. Since New York State does not administer the New York City unincorporated business tax, do not file your Form NYC-204 with your state return.

Innocent spouse relief

There are three forms of innocent spouse relief: innocent spouse, separation of liability, and equitable relief. You may qualify for relief from full or partial tax liability on a joint return as an *innocent spouse* if: (1) there is an understatement of tax on a joint return because of an omission or error involving income, deduction, credit, or basis; (2) you can show that when

you signed the return you did not know and had no reason to know of the understatement; and (3) taking into account all the facts and circumstances, it would be unfair to hold you liable for the understated tax. You may also request a separation of liability for any understated tax on a joint return if you and your spouse or former spouse are no longer married, or are legally separated, or have lived apart at all times during the 12-month period prior to the date of filing for relief. If you do not qualify as an innocent spouse or for separation of liability, you may qualify for equitable relief if you can show that, taking into account all the facts and circumstances, you should not be held liable for any understatement or underpayment of tax. For more information, see Form IT-285, Request for Innocent Spouse Relief (and Separation of Liability and Equitable Relief). You may use Form IT-285 only for innocent spouse relief under the three circumstances. Do not file Form IT-285 with your return.

If you want to disclaim your spouse's defaulted governmental education, state university, or city university loan or past-due support or past-due legally enforceable debt owed to a New York State agency or a New York City tax warrant judgement debt because you do not want to apply your part of a joint refund or refundable credit to a debt owed solely by your spouse, use Form IT-280, Nonobligated Spouse Allocation. You must complete Form IT-280 and submit it with your original return when filed. (Also see Disclaiming of spouse's debt on page 33.)

Members of the armed forces

If you are a New York State nonresident, your military pay is not subject to New York State tax and cannot be used to determine the amount of New York State personal income tax you must pay (see the instructions for Form IT-225, subtraction modification number S-119). However, although a military spouse's income is generally not considered to be New York source income (see Nonresidents – New York source income), the military spouse's income is used to determine the amount of New York State personal income tax you must pay (the income is included in the Federal amount column). Any other income that you receive from New York State sources while you are a nonresident may be subject to tax. If you have a civilian job in New York State during your off-duty hours, the income you receive is subject to income tax. Income or gain from property located in New York State, or from a business, trade, or profession carried on in this state is also subject to tax.

In addition, if you are a part-year New York State resident, certain combat pay that you received during your resident period may not be subject to tax (see the instructions for Form IT-225, subtraction modification number S-118).

For more information, see Publication 361, New York State Income Tax Information for Military Personnel and Veterans.

Exclusion of, or deduction from, foreign earned income

If you are entitled to claim a federal exclusion of, or deduction from, your foreign earned income (as stated under section 911 of the Internal Revenue Code (IRC)), you are also allowed to claim it on your New York State income tax return in the Federal amount column. You would also be allowed to claim that portion of the federal exclusion of, or deduction from, foreign earned income in the New York State amount column to the extent it relates to income reported in the New York State amount column. If you claim either the exclusion or the deduction, submit a copy of your federal Form 2555, Foreign Earned Income, or Form 2555-EZ, Foreign Earned Income Exclusion, with your New York State income tax return.

If you have not yet qualified for the exclusion or deduction but you have filed a federal return, you must also file a New York

State return. You should report all income, including income earned in any foreign country, reported on your federal return. If you later qualify for an exclusion or deduction, you can file an amended return on Form IT-203-X, *Amended Nonresident and Part-Year Resident Income Tax Return* (see *Other forms you may have to file*). Submit a copy of federal Form 2555 or 2555-EZ with your Form IT-203-X.

U.S. nonresident aliens

If you are a U.S. nonresident alien for federal income tax purposes and are required to file federal Form 1040NR, U.S. Nonresident Alien Income Tax Return, or federal Form 1040NR-EZ, U.S. Income Tax Return for Certain Nonresident Aliens with No Dependents, you may be required to file a New York State nonresident return, Form IT-203. See New York State nonresidents and part-year residents beginning on page 6.

If you must file a New York return and you checked filing status box 3, 4, or 5 on federal Form 1040NR, or box 2 on federal Form 1040NR-EZ, you must compute your New York State tax as married filing separately and mark an \boldsymbol{X} in box 3 at item A on your Form IT-203. It is important to note that some income items and line references used on Form IT-203 do not correspond with those shown on federal Form 1040NR or 1040NR-EZ. For example, line 12 of federal Form 1040NR or line 5 of federal Form 1040NR-EZ is used to report income from scholarships and fellowships. Since there is no corresponding line on the New York State nonresident return, report this income as other income on line 16 of Form IT-203.

Also, if you filed federal Form 1040NR you should claim the New York deduction (itemized or standard) that is more advantageous to you.

New York State net operating loss

Nonresident

The New York State net operating loss (NOL) to be included in the *New York State amount* column of a nonresident's Form IT-203 must be computed in the same manner as the corresponding federal deduction, but using only New York State items of income, gain, loss, and deduction in the computation. New York State modifications are **not** included in the computation of the NOL or in determining the amount of loss to be used in the carryback or carryover year.

It is possible, because of the above rules, for a nonresident to have a New York State NOL without having a federal NOL, or to have a New York State NOL that is larger or smaller than the corresponding federal NOL. A nonresident individual claiming a NOL for New York State purposes but not for federal income tax purposes must file Form IT-203.

Part-year resident

A part-year resident of New York State who incurs losses in the resident or nonresident period, or both, must make a separate NOL computation for each period (resident and nonresident), using only those items of income, gain, loss, or deduction attributable to each period. For the resident period, compute the NOL using only those items of income, gain, loss, and deduction that would have been reported if a separate federal return was filed for the period of New York State residence. For the nonresident period, compute the NOL using the above rules for nonresidents.

To report an NOL on Form IT-203, see the instructions for line 16, *Other income*, on page 22 and addition modification number A-215 in the instructions for Form IT-225.

File Form IT-203-X to claim a personal income tax refund based upon an NOL carryback. File Form IT-201-X to claim a refund based upon a **federal** NOL carryback to a tax year when you were a full-year New York State resident.

For more information on claiming a personal income tax refund based upon an NOL, see the instructions for Form IT-203-X or Form IT-201-X.

Stock options

If, as a New York State nonresident or part-year resident, you received stock options and the options you received are attributable to services performed in New York State, some or all of the federal income related to the options may be included in New York source income.

To determine the amount of federal income related to the options that must be included in New York source income, you should maintain records and documentation of your services performed in New York State. For additional information, see Form IT-203-F and its instructions.

Keep a copy of your tax records

Please remember to keep a copy of your completed income tax return. Also keep copies of any books, records, schedules, statements, or other related documents.

The Tax Department may ask you to provide copies of these records after you have filed your income tax returns.

You should retain copies of your return for at least seven years after you file your return.

Amending your return

Use Form IT-203-X if your original return was Form IT-203 and you were a nonresident or part-year resident of New York State. Also use Form IT-203-X if you mistakenly filed Form IT-201, but you were a nonresident or part-year resident. Use Form IT-201-X if you mistakenly filed Form IT-203 but you were a full-year resident of New York State. See *Other forms you may have to file*

Paid preparer information

For information relating to the Tax Preparer Registration Program, the signing of returns by a paid preparer (anyone you pay to prepare your return), e-file mandate for paid preparers, and other requirements relating to paid preparers, see Publication 58, *Information for Income Tax Return Preparers*, and our Web site.

School districts and code numbers

Albany - Erie

If you were a part-year resident of New York State, use this list to find the name and code number of the public school district located in the county where you were last a New York State resident. (If you were also a part-year resident of New York City, look for your listing after Nassau County.) Enter the school district name and code number at the top of the front of your return in the boxes provided. If you do not know the name of

your school district, contact the nearest public school to your New York State home.

You must enter your school district and code number even if you were absent temporarily, if the school your children attended was not in your school district, or if you had no children attending school. School aid may be affected if your school district or code number is not correct.

Albany

Albany 005 Berne-Knox-Westerlo 050 Bethlehem 051 Cairo-Durham 076 Cohoes 122 Duanesburg 153 Green Island 236 Greenville 240 Guilderland 246 Menands 388 Middleburgh 393 Mohonasen 402 Niskayuna 439 North Colonie (including Maplewood) 443 Ravena-Coeymans-Selkirk **524** Schalmont **568** Schoharie 572 South Colonie 595 Voorheesville 660 Watervliet 674

Allegany

Alfred-Almond 010 Andover 017 Arkport 021 Belfast 044 Bolivar-Richburg 054 Canaseraga 083 Canisteo-Greenwood 086 Cuba-Rushford 138 Dalton-Nunda (Keshequa) 320 Fillmore 192 Friendship 209 Genesee Valley 018 Hinsdale 277 Letchworth 339 Pioneer 498 Portville 512 Scio 575 Wellsville 683 Whitesville 702

Bronx

Bronx 068

Brooklyn (see Kings)

Broome

Afton 003 Bainbridge-Guilford 031 Binghamton 053 Chenango Forks 107 Chenango Valley 108 Cincinnatus 113 Deposit 146 Greene 238 Harpursville 259 Johnson City 313 Maine-Endwell 364 Marathon 372 Newark Valley 432 South Mountain-Hickory 720 Susquehanna Valley 627 Union-Endicott 651 Vestal 658 Whitney Point 703 Windsor 710

Cattaraugus

Allegany-Limestone 011 Cattaraugus-Little Valley 094 Cuba-Rushford 138 Ellicottville 181 Forestville 198 Franklinville 205 Frewsburg 208 Gowanda 230 Hinsdale 277 Olean 462 Pine Valley 497 Pioneer 498 Portville 512 Randolph 522 Salamanca 556 Springville-Griffith Institute 244 Ten Broeck Academy and Franklinville 205 West Valley 690

Cayuga

Auburn 025 Cato-Meridian 092 Groton 245 Hannibal 257 Homer **281** Jordan-Elbridge 315 Moravia 407 Oswego 472 Port Byron 507 Red Creek 525 Skaneateles 588 Southern Cayuga 609 Union Springs 650 Weedsport 681

Chautauqua

Bemus Point 048 Brocton 067 Cassadaga Valley 091 Chautauqua Lake 104 Clymer 119 Dunkirk 155 Falconer 189 Forestville 198 Fredonia 206 Frewsburg 208 Gowanda 230 Jamestown 306 Panama 479 Pine Valley 497 Randolph 522 Ripley 536 Sherman 583 Silver Creek 587 Southwestern 611 Westfield Academy and Central 692

Chemung

Corning-Painted Post 132 Elmira 182 Elmira Heights 183 Horseheads 287 Newfield 436 Odessa-Montour 460 Spencer-Van Etten 613 Watkins Glen 675 Waverly 676

Chenango

Afton 003 Bainbridge-Guilford 031 Brookfield 070 Chenango Forks 107 Cincinnatus 113 DeRuyter 141
Gilbertsville-Mount Upton 222 Greene 238 Harpursville 259 Norwich 455 Otselic Valley 606 Oxford Academy and Central 475 Sherburne-Earlville 582 Sidney 586 Unadilla Valley **422** Whitney Point **703**

Clinton

AuSable Valley 026 Beekmantown 043 Chateaugay 102 Chazy 105 Northeastern Clinton 418 Northern Adirondack 453 Peru **492** Plattsburgh 503 Saranac 560 Saranac Lake 561

Columbia

Chatham 103 East Greenbush 158 Germantown 221 Hudson 289 Ichabod Crane 294 New Lebanon 426 Pine Plains 496 Red Hook 526 Schodack 571 Taconic Hills 632 Webutuck 680

Cortland

Cincinnatus 113 Cortland 134 DeRuyter 141 Dryden 152 Fabius-Pompey 187 Greene 238 Groton 245 Homer 281 Marathon 372 McGraw 385 Newark Valley 432 Tully 646 Whitney Point 703

Delaware

Andes 016 Bainbridge-Guilford 031 Charlotte Valley 101 Delhi 144 Deposit 146 Downsville 150 Franklin 203 Gilboa-Conesville 223 Hancock 256

Delaware (continued)

Jefferson 310 Livingston Manor 349 Margaretville 375 Oneonta 464 Roscoe 545 Roxbury 547 Sidney 586 South Kortright 601 Stamford 620 Sullivan West 143 Unatego 649 Walton 663 Worcester 711

Dutchess

Arlington 022 Beacon 040 Carmel 089 Dover **149** Haldane 249 Hyde Park 293 Millbrook 396 Pawling 483 Pine Plains 496 Poughkeepsie 514 Red Hook 526 Rhinebeck 531 Spackenkill 612 Taconic Hills 632 Wappingers 665 Webutuck 680

Erie

Akron 004 Alden 007 Amherst 719 Attica 024 Buffalo 073 Cheektowaga 106 Cheektowaga-Sloan 589 Clarence 114 Cleveland Hill 115 Depew 145 East Aurora 156 Eden 171 Frontier 210 Gowanda 230 Grand Island 232 Hamburg 251 Holland 278 Iroquois 300 Kenmore-Town of Tonawanda 319 Lackawanna 326 Lake Shore 330 Lancaster 332

Maryvale 378 North Collins 442 Orchard Park 468 Pioneer 498 Silver Creek 587 Springville-Griffith Institute 244 Sweet Home 628 Tonawanda City 638 West Seneca 689 Williamsville 706

Essex - Nassau

Essex

AuSable Valley 026
Crown Point 137
Elizabethtown-Lewis 179
Keene 317
Lake Placid 328
Minerva 399
Moriah 408
Newcomb 434
Putnam 517
Saranac Lake 561
Schroon Lake 573
Ticonderoga 636
Westport 696
Willsboro 707

Franklin

AuSable Valley 026
Brasher Falls 058
Brushton-Moira 072
Chateaugay 102
Malone 365
Northern Adirondack 453
Salmon River 558
Saranac Lake 561
St. Regis Falls 619
Tupper Lake 647

Fulton

Amsterdam 015
Broadalbin-Perth 065
Dolgeville 148
Edinburg 173
Fonda-Fultonville 197
Fort Plain 201
Galway 212
Gloversville 227
Johnstown 314
Mayfield 383
Northville 454
Oppenheim-EphratahSt. Johnsville 467
Wheelerville 698

Genesee

Akron 004 Albion 006 Alden 007 Alexander 008 Attica 024 Batavia 036 Brockport 066 Byron-Bergen 075 Caledonia-Mumford 077 Elba 177 Iroquois 300 Le Roy 338 Medina 387 Oakfield-Alabama 458 Pavilion 482 Pembroke 487 Royalton-Hartland 548 Wyoming 714

Greene

Cairo-Durham 076
Catskill 093
Coxsackie-Athens 135
Gilboa-Conesville 223
Greenville 240
Hunter-Tannersville 291
Margaretville 375
Onteora 466
Ravena-Coeymans-Selkirk 524
Windham-Ashland-Jewett 709

Hamilton

Indian Lake 296 Inlet 298 Lake Pleasant 329 Long Lake 354 Northville 454 Piseco 499 Poland 506 Raquette Lake 523 Wells 682

Herkimer

Adirondack 002 Cherry Valley-Springfield 616 Dolgeville 148 Fort Plain 201 Frankfort-Schuyler 202 Herkimer 268 Holland Patent 279 Ilion-Mohawk 295 Little Falls 346 Mount Markham 412 New Hartford 424 Oppenheim-Ephratah-St. Johnsville 467 Owen D. Young (Van Hornesville) 474 Poland 506 Remsen 528 Richfield Springs 533 Sauquoit Valley 564 Town of Webb 639 West Canada Valley 685 Whitesboro 701

Jefferson

Alexandria 009
Belleville Henderson 045
Carthage 090
Copenhagen 129
General Brown 217
Gouverneur 229
Hammond 253
Indian River 297
LaFargeville 324
Lyme 356
Sackets Harbor 288
Sandy Creek 559
South Jefferson 600
Thousand Islands 634
Watertown 672

Kings (Brooklyn)

Brooklyn 071

Lewis

Adirondack 002
Beaver River 041
Camden 079
Carthage 090
Copenhagen 129
Harrisville 261
Lowville Academy and Central 355
Sandy Creek 559
South Jefferson 600
South Lewis 602

Livingston

Avon 029
Caledonia-Mumford 077
Canaseraga 083
Dalton-Nunda (Keshequa) 320
Dansville 140
Geneseo 218

Livingston (continued)

Honeoye 282
Honeoye Falls-Lima 283
Le Roy 338
Livonia 350
Mount Morris 413
Naples 420
Pavilion 482
Perry 490
Wayland-Cohocton 677
Wheatland-Chili 697
York 716

Madison

Brookfield 070 Canastota 084 Cazenovia 095 Chittenango 111 DeRuyter 141 East Syracuse-Minoa 167 Edmeston 174 Fabius-Pompey 187
Fayetteville-Manlius 370 Hamilton 252 Madison 361 Morrisville-Eaton 411 Mount Markham 412 Oneida 463 Otselic Valley 606 Sherburne-Earlville 582 Stockbridge Valley 624 Unadilla Valley 422 Vernon-Verona-Sherrill 584 Waterville 673

Manhattan (see New York)

Monroe

Avon **029** Brighton 063 Brockport 066 Byron-Bergen 075 Caledonia-Mumford 077 Churchville-Chili 112
East Irondequoit 160 East Rochester 165 Fairport 188 Gates Chili 216 Greece 235 Hilton 276 Holley 280 Honeoye Falls-Lima 283 Kendall 318 Penfield 488 Pittsford 500 Rochester 538 Rush-Henrietta 549 Spencerport 614 Victor 659 Wavne 678 Webster 679 West Irondequoit 299 Wheatland-Chili 697

Montgomery

Amsterdam 015
Broadalbin-Perth 065
Canajoharie 081
Cherry Valley-Springfield 616
Cobleskill-Richmondville 120
Duanesburg 153
Fonda-Fultonville 197
Fort Plain 201

Montgomery (continued)

Galway 212
Johnstown 314
Oppenheim-EphratahSt. Johnsville 467
Owen D. Young
(Van Hornesville) 474
Schalmont 568
Schoharie 572
Scotia-Glenville 576
Sharon Springs 579

Nassau

Amityville 014 Baldwin 032 Bellmore 046 Bellmore-Merrick CHS* Bethpage 052 Carle Place 088 Cold Spring Harbor 123 East Meadow 162 East Rockaway 166 East Williston 168 Elmont 184 Farmingdale 191 Floral Park-Bellerose 195 Franklin Square 204 Freeport 207 Garden City 214 Glen Cove 224 Great Neck 234 Hempstead 265 Herricks 270 Hewlett-Woodmere 272 Hicksville 273 Island Park 302 Island Trees 303 Jericho 311 Lawrence 337 Levittown 340 Locust Valley 352 Long Beach 353 Lynbrook 357 Malverne 366 Manhasset 368 Massapequa 379 Merrick 389 Mineola 398 New Hyde Park-Garden City Park **425** North Bellmore 441 North Merrick 444 North Shore 448 Oceanside 459 Oyster Bay-East Norwich 476 Plainedge 501 Plainview-Old Bethpage 502 Port Washington 511 Rockville Centre 539 Roosevelt 544 Roslyn 546 Seaford **577** Sewanhaka CHS* Syosset 630 Uniondale 652 Valley Stream CHS* Valley Stream 24 656 Valley Stream 24 656 Valley Stream 30 657 Wantagh 664 Westbury 691

* Do not use a high school district (CHS) in Bellmore-Merrick, Sewanhaka, or Valley Stream. Use the code number for the elementary school district where you live.

West Hempstead 687

New York - Staten Island

New York (Manhattan)

Manhattan 369

New York City (see individual counties)

(Niagara)

Akron 004 Barker 035 Lewiston-Porter 341 Lockport 351 Medina 387 Newfane 435 Niagara Falls 437 Niagara Wheatfield 438 North Tonawanda 450 Royalton-Hartland 548 Starpoint 621 Wilson 708

Oneida

Adirondack 002 Brookfield 070 Camden 079 Central Square 098 Clinton 117 Holland Patent 279 Madison 361 Mount Markham 412 New Hartford 424 New York Mills 430 Oneida 463 Oriskany 469 Poland 506 Remsen 528 Rome **541** Sauquoit Valley 564 Stockbridge Valley 624
Town of Webb 639 Utica 653 Vernon-Verona-Sherrill 584 Waterville 673 West Canada Valley 685 Westmoreland 695

Whitesboro 701 Onondaga

Baldwinsville 033 Cato-Meridian 092 Cazenovia 095 Central Square 098 Chittenango 111 DeRuyter 141 East Śyracuse-Minoa 167 Fabius-Pompey 187
Fayetteville-Manlius 370 Homer **281** Jamesville-Dewitt 307 Jordan-Elbridge 315 LaFayette 325 Liverpool 348 Lyncourt 358 Marcellus 373 Moravia 407 North Syracuse 449 Onondaga 465 Phoenix 494 Skaneateles 588 Solvay 593 Syracuse 631 Túlly 646 West Genesee 686

Westhill 694

Ontario

Bloomfield 157 Canandaigua 082 Geneva 219 Honeoye 282 Honeoye Falls-Lima 283 Livonia 350 Lyons 360 Manchester-Shortsville (Red Jacket) 527 Marcus Whitman 374 Naples 420 Newark 431 Palmyra-Macedon 478 Penn Yan 489 Phelps-Clifton Springs (Midlakes) 493 Pittsford 500 Victor 659 Wayland-Cohocton 677

Orange

Chester 110 Cornwall 133 Eldred 178 Florida 196 Goshen 228 Greenwood Lake 243 Highland Falls-Fort Montgomery 275 Kiryas Joel Village 725 Marlboro 377 Middletown 394 Minisink Valley 400 Monroe-Woodbury 403 Newburgh 433 North Rockland 445 Pine Bush 495 Port Jervis 510 Ramapo 626 Tuxedo 648 Valley 405 Wallkill 662 Warwick Valley 668 Washingtonville 669

Orleans

Albion 006 Barker 035 Brockport 066 Byron-Bergen 075 Holley 280 Kendall 318 Lyndonville 359 Medina 387 Oakfield-Alabama 458 Royalton-Hartland 548

Oswego

Altmar-Parish-Williamstown 012 Camden 079 Cato-Meridian 092 Central Square 098 Fulton 211 Hannibal 257 Mexico Academy and Central 390 Oswego 472 Phoenix 494 Pulaski Academy and Central 516 Sandy Creek 559

South Jefferson 600

Otsego

Bainbridge-Guilford 031 Charlotte Valley 101 Cherry Valley-Springfield 616 Cobleskill-Richmondville 120 Cooperstown 128 Edmeston 174 Franklin 203 Gilbertsville-Mount Upton 222 Laurens 336 Milford 395 Morris 409 Mount Markham 412 Oneonta 464 Owen D. Young (Van Hornesville) 474 Richfield Springs **533** Schenevus **570** Sharon Springs 579 Sidney 586 Unadilla Valley 422 Unatego 649 Worcester 711

Putnam

Brewster 060 Carmel 089 Garrison 215 Haldane 249 Lakeland 331 Mahopac 363 North Salem 447 Pawling 483 Putnam Valley 518 Wappingers 665

Queens

Queens 519

Rensselaer

Averill Park 027 Berlin 049 Brunswick (Brittonkill) 064 Cambridge 078 East Greenbush 158 Hoosick Falls 285 Hoosic Valley 284 Ichabod Crane 294 Lansingburgh 334 Mechanicville 386 New Lebanon 426 North Greenbush (Williams) 704 Rensselaer 530 Schodack 571 Stillwater 623 Trov **642** Wynantskill 713

Richmond (Staten Island)

Staten Island 622

Rockland

Clarkstown 423 East Ramapo 615 Nanuet 419 North Rockland 445 Nvack 457 Pearl River 484 Ramapo 626 South Orangetown 605

Saratoga

Amsterdam 015 Ballston Spa 034 Broadalbin-Perth 065 Burnt Hills-Ballston Lake 074 Corinth 131 Edinburg 173
Galway 212
Hadley-Luzerne 247
Hudson Falls 290 Mechanicville 386 Niskayuna 439 Northville 454 Saratoga Springs **562** Schuylerville **574** Scotia-Glenville 576 Shenendehowa 581 South Glens Falls 597 Stillwater 623 Waterford-Halfmoon 670

Schenectady

Amsterdam 015 Burnt Hills-Ballston Lake 074 Duanesburg 153 Galway 212 Mohonasen 402 Niskayuna 439 Schalmont 568 Schenectady 569 Schoharie 572 Scotia-Glenville 576 South Colonie 595

Schoharie

Berne-Knox-Westerlo 050 Cairo-Durham 076 Canaioharie 081 Charlotte Valley 101 Cobleskill-Richmondville 120 Duanesburg 153 Fonda-Fultonville 197 Gilboa-Conesville 223 Greenville 240 Jefferson 310 Middleburgh 393 Schoharie 572 Sharon Springs 579 Stamford 620

Schuyler

Bradford 057 Corning-Painted Post 132 Dundee 154 Hammondsport 254 Horseheads 287 Odessa-Montour 460 South Seneca 607 Spencer-Van Etten 613 Trumansburg 643 Watkins Glen 675

Seneca

Clyde-Savannah 118 Geneva 219 Lyons 360 Phelps-Clifton Springs (Midlakes) 493 Romulus 542 Seneca Falls 578 South Seneca 607 Trumansburg 643 Waterloo 671

Staten Island (see Richmond)

Steuben - Yates

Steuben

Addison 001 Alfred-Almond 010 Andover 017 Arkport 021 Avoca 028 Bath **037** Bradford 057 Campbell-Savona 080 Canaseraga 083 Canisteo-Greenwood 086 Corning-Painted Post 132 Dansville 140 Elmira 182 Hammondsport 254 Hornell 286 Jasper-Troupsburg 308 Naples **420** Penn Yan **489** Prattsburg **515** Wayland-Cohocton **677** Whitesville 702

St. Lawrence

Alexandria 009 Brasher Falls 058 Brushton-Moira 072 Canton 087 Clifton-Fine 116 Colton-Pierrepont 124 Edwards-Knox 724 Gouverneur 229 Hammond 253 Harrisville 261 Hermon-DeKalb 269 Heuvelton 271 Indian River 297 Lisbon 345 Madrid-Waddington 362 Massena 380 Morristown 410 Norwood-Norfolk 456 Ogdensburg 461
Parishville-Hopkinton 480
Potsdam 513 Salmon River 558 St. Regis Falls 619 Tupper Lake 647

Suffolk

Amagansett 013 Amityville 014 Babylon 030 Bayport-Blue Point 039 Bay Shore 038 Brentwood 059 Bridgehampton 062 Center Moriches 096 Central Islip 097 Cold Spring Harbor 123 Commack 125 Comsewogue 126 Connetquot 127 Copiague 130 Deer Park 142
East Hampton 159 East Islip 161 East Moriches 163 Eastport-South Manor 170 East Quogue 164 Elwood 186 Farmingdale 191 Fire Island 193 Fishers Island 194 Greenport 239 Half Hollow Hills 250 Hampton Bays 255

Suffolk (continued) Harborfields 258

Hauppauge 264

Huntington 292 Islip 304 Kings Park 321 Lindenhurst 344 Longwood 392 Mattituck-Cutchogue 382 Middle Country 391 Miller Place 397 Montauk 404 Mount Sinai 414 New Suffolk 429 North Babylon 440 Northport-East Northport 452 Oysterponds 477 Patchogue-Medford **481**Port Jefferson **509** Quoque 521 Remsenburg-Speonk **529** Riverhead **537** Rocky Point **540** Sachem 553 Sagaponack 555 Sag Harbor 554 Sayville **566**Shelter Island **580** Shoreham-Wading River 585 Smithtown 590 Southampton 608 South Country 596 South Huntington 599 Southold 610 Springs 617 Three Village 635
Tuckahoe Common 645 Wainscott 661 West Babylon 684 Westhampton Beach 693 West Islip 688
William Floyd 381 Wyandanch 712

Sullivan

Eldred 178
Ellenville 180
Fallsburg 190
Liberty 342
Livingston Manor 349
Minisink Valley 400
Monticello 406
Pine Bush 495
Port Jervis 510
Sullivan West 143
Roscoe 545
Tri-Valley 640

Tioga

Candor 085
Dryden 152
Ithaca 305
Maine-Endwell 364
Marathon 372
Newark Valley 432
Owego Apalachin 473
Spencer-Van Etten 613
Tioga 637
Union-Endicott 651
Vestal 658
Waverly 676
Whitney Point 703

Tompkins

Candor **085** Cortland **134** Dryden **152**

Tompkins (continued)

Groton 245 Homer 281 Ithaca 305 Lansing 333 Moravia 407 Newark Valley 432 Newfield 436 Odessa-Montour 460 Southern Cayuga 609 Spencer-Van Etten 613 Trumansburg 643

Ulster

Ellenville 180
Fallsburg 190
Highland 274
Kingston 322
Livingston Manor 349
Margaretville 375
Marlboro 377
New Paltz 427
Onteora 466
Pine Bush 495
Rondout Valley 543
Saugerties 563
Tri-Valley 640
Valley 405
Wallkill 662

Warren

Abraham Wing 226
Bolton 055
Corinth 131
Glens Falls 225
Hadley-Luzerne 247
Hudson Falls 290
Johnsburg 312
Lake George 327
Minerva 399
North Warren 451
Queensbury 520
Schroon Lake 573
Ticonderoga 636
Warrensburg 666

Washington

Argyle 020
Cambridge 078
Fort Ann 199
Fort Edward 200
Granville 233
Greenwich 241
Hartford 262
Hoosick Falls 285
Hoosic Valley 284
Hudson Falls 290
Lake George 327
Putnam 517
Salem 557
Schuylerville 574
Stillwater 623
Whitehall 700

Wayne]

Cato-Meridian 092
Clyde-Savannah 118
Gananda 213
Lyons 360
Marion 376
North Rose-Wolcott 446
Newark 431
Palmyra-Macedon 478
Penfield 488
Phelps-Cliffon Springs
(Midlakes) 493
Port Byron 507

Wayne (continued)

Red Creek 525 Sodus 592 Victor 659 Wayne 678 Webster 679 Williamson 705

Westchester

Ardsley 019 Bedford 042 Blind Brook 535 Briarcliff Manor 061 Bronxville 069 Byram Hills 023 Chappaqua 100 Croton-Harmon 136 Dobbs Ferry 147 Eastchester 169 Edgemont 172 Elmsford 185 Greenburgh Central 7 237 Harrison 260 Hastings-on-Hudson 263 Hendrick Hudson 267 Irvington 301 Katonah-Lewisboro 316 Lakeland 331 Mamaroneck 367 Mount Pleasant 417 Mount Vernon 416 New Rochelle 428 North Salem 447 Ossining **471** Peekskill **485** Pelham 486 Pleasantville 504 Pocantico Hills 505 Port Chester 508 Putnam Valley 518 Rye 551 Rye Neck 552 Scarsdale 567 Somers 594 Tarrytowns 633 Tuckahoe Union Free 644 Valhalla 654 White Plains 699 Yonkers 715

Yorktown 717 Wyoming

Alden 007
Alexander 008
Attica 024
Dalton-Nunda (Keshequa) 320
Fillmore 192
Holland 278
Iroquois 300
Letchworth 339
Pavilion 482
Perry 490
Pioneer 498
Warsaw 667
Wyoming 714
York 716

Yates

Dundee 154 Geneva 219 Marcus Whitman 374 Naples 420 Penn Yan 489 Prattsburg 515

\$0 - \$5,999



2014 New York **State** Tax Table

If your New York adjusted gross income (line 32 of Form IT-203) is more than \$104,600, you cannot use these tables. See *Tax computation* — *New York AGI of more than \$104,600* beginning on page 60 to compute your tax. Failure to follow these instructions may result in your having to pay interest and penalty if the income tax you report on your return is less than the correct amount.

In this **New York State** tax table, the *taxable income* column is the amount from Form IT-203, line 37.

Example: Mr. and Mrs. Jones are filing a joint return. Their taxable income on line 37 of Form IT-203 is \$38,275. First, they find the 38,250 - 38,300 income line. Next, they find the column for Married filing jointly and read down the column. The amount shown where the income line and filing status column meet is \$1,826. This is the tax amount they must write on line 38 of Form IT-203.

	If line (taxa incom	able	A	And you are –							
	At But least less than		Single or Married filing separately	Married filing jointly*	Head of a household						
			Your Ne	w York Sta	te tax is:						
→	38,200 38,250 38,300 38,350	38,250 38,300 38,350 38,400	2,136 2,139 2,142 2,145	1,823 1,826 1,829 1,832	1,969 1,973 1,976 1,979						

If line (taxa income	able	A	nd you are	· –	If line (taxa income	ble	Α	nd you are) –	If line (taxa income	ble	Aı	And you are –		
At least	But less than	Single or Married filing separately	Married filing jointly*	Head of a household	At least	But less than	Single or Married filing separately	Married filing jointly*	Head of a household	At least	But less than	Single or Married filing separately	Married filing jointly*	Head of a household	
-			w York Sta												
\$0 13	\$13 25	\$0 1	\$0 1	\$0 1	2,0			w York Sta			000		w York Sta		
25	50	2	2	2	2,000	2,050	81	81	81	4,000	4,050	161	161	161	
50	100	3	3	3	2,050	2,100	83	83	83	4,050	4,100	163	163	163	
100	150	5	5	5	2,100	2,150	85	85	85	4,100	4,150	165	165	165	
150	200	7	7	7	2,150	2,200	87	87	87	4,150	4,200	167	167	167	
200	250	9	9	9	2,200	2,250	89	89	89	4,200	4,250	169	169	169	
250	300	11	11	11	2,250	2,300	91	91	91	4,250	4,300	171	171	171	
300	350	13	13	13	2,300	2,350	93	93	93	4,300	4,350	173	173	173	
350	400	15	15	15	2,350	2,400	95	95	95	4,350	4,400	175	175	175	
400	450	17	17	17	2,400	2,450	97	97	97	4,400	4,450	177	177	177	
450	500	19	19	19	2,450	2,500	99	99	99	4,450	4,500	179	179	179	
500	550	21	21	21	2,500	2,550	101	101	101	4,500	4,550	181	181	181	
550	600	23	23	23	2,550	2,600	103	103	103	4,550	4,600	183	183	183	
600	650	25	25	25	2,600	2,650	105	105	105	4,600	4,650	185	185	185	
650	700	27	27	27	2,650	2,700	107	107	107	4,650	4,700	187	187	187	
700	750	29	29	29	2,700	2,750	109	109	109	4,700	4,750	189	189	189	
750	800	31	31	31	2,750	2,800	111	111	111	4,750	4,800	191	191	191	
800	850	33	33	33	2,800	2,850	113	113	113	4,800	4,850	193	193	193	
850	900	35	35	35	2,850	2,900	115	115	115	4,850	4,900	195	195	195	
900	950	37	37	37	2,900	2,950	117	117	117	4,900	4,950	197	197	197	
950	1,000	39	39	39	2,950	3,000	119	119	119	4,950	5,000	199	199	199	
1,0	00	Your Nev	w York Stat	e tax is:	3,0	00	Your Nev	v York Stat	e tax is:	5,00	00	Your Nev	v York Stat	e tax is:	
1,000	1,050	41	41	41	3,000	3,050	121	121	121	5,000	5,050	201	201	201	
1,050	1,100	43	43	43	3,050	3,100	123	123	123	5,050	5,100	203	203	203	
1,100	1,150	45	45	45	3,100	3,150	125	125	125	5,100	5,150	205	205	205	
1,150	1,200	47	47	47	3,150	3,200	127	127	127	5,150	5,200	207	207	207	
1,200	1,250	49	49	49	3,200	3,250	129	129	129	5,200	5,250	209	209	209	
1,250	1,300	51	51	51	3,250	3,300	131	131	131	5,250	5,300	211	211	211	
1,300	1,350	53	53	53	3,300	3,350	133	133	133	5,300	5,350	213	213	213	
1,350	1,400	55	55	55	3,350	3,400	135	135	135	5,350	5,400	215	215	215	
1,400	1,450	57	57	57	3,400	3,450	137	137	137	5,400	5,450	217	217	217	
1,450	1,500	59	59	59	3,450	3,500	139	139	139	5,450	5,500	219	219	219	
1,500	1,550	61	61	61	3,500	3,550	141	141	141	5,500	5,550	221	221	221	
1,550	1,600	63	63	63	3,550	3,600	143	143	143	5,550	5,600	223	223	223	
1,600	1,650	65	65	65	3,600	3,650	145	145	145	5,600	5,650	225	225	225	
1,650	1,700	67	67	67	3,650	3,700	147	147	147	5,650	5,700	227	227	227	
1,700	1,750	69	69	69	3,700	3,750	149	149	149	5,700	5,750	229	229	229	
1,750	1,800	71	71	71	3,750	3,800	151	151	151	5,750	5,800	231	231	231	
1,800	1,850	73	73	73	3,800	3,850	153	153	153	5,800	5,850	233	233	233	
1,850	1,900	75	75	75	3,850	3,900	155	155	155	5,850	5,900	235	235	235	
1,900	1,950	77	77	77	3,900	3,950	157	157	157	5,900	5,950	237	237	237	
1,950	2,000	79	79	79	3,950	4,000	159	159	159	5,950	6,000	239	239	239	

^{*} This column must also be used by a qualifying widow(er)

\$6,000 - \$14,999



						11011	TOIK SI	ato 107	Table					- I
If line		Λ.	nd you are		If line		Δ	nd you are	· –	If lin (taxa		Δ	nd you are	
income			you are	, =	incom		^	you are	•	incom			you are	•
At least	But less than	Single or Married filing separately	Married filing jointly*	Head of a household	At least	But less than	Single or Married filing separately	Married filing jointly*	Head of a household	At least	But less than	Single or Married filing separately	Married filing jointly*	Head of a household
6,0	00	Your Nev	w York Stat	e tax is:	9,0	00	Your Nev	v York Stat	e tax is:	12,0	000	Your Nev	v York Stat	e tax is:
6,000	6,050	241	241	241	9,000	9,050	365	361	361	12,000	12,050	504	481	481
6,050	6,100	243	243	243	9,050	9,100	367	363	363	12,050	12,100	507	483	483
6,100	6,150	245	245	245	9,100	9,150	369	365	365	12,100	12,150	509	485	485
6,150	6,200	247	247	247	9,150	9,200	371	367	367	12,150	12,200	512	487	487
6,200	6,250	249	249	249	9,200	9,250	374	369	369	12,200	12,250	515	489	489
6,250	6,300	251	251	251	9,250	9,300	376	371	371	12,250	12,300	517	491	491
6,300	6,350	253	253	253	9,300	9,350	378	373	373	12,300	12,350	520	493	493
6,350	6,400	255	255	255	9,350	9,400	380	375	375	12,350	12,400	523	495	495
6,400	6,450	257	257	257	9,400	9,450	383	377	377	12,400	12,450	525	497	497
6,450	6,500	259	259	259	9,450	9,500	385	379	379	12,450	12,500	528	499	499
6,500	6,550	261	261	261	9,500	9,550	387	381	381	12,500	12,550	530	501	501
6,550	6,600	263	263	263	9,550	9,600	389	383	383	12,550	12,600	533	503	503
6,600	6,650	265	265	265	9,600	9,650	392	385	385	12,600	12,650	536	505	505
6,650	6,700	267	267	267	9,650	9,700	394	387	387	12,650	12,700	538	507	508
6,700	6,750	269	269	269	9,700	9,750	396	389	389	12,700	12,750	541	509	510
6,750	6,800	271	271	271	9,750	9,800	398	391	391	12,750	12,800	544	511	512
6,800	6,850	273	273	273	9,800	9,850	401	393	393	12,800	12,850	546	513	514
6,850	6,900	275	275	275	9,850	9,900	403	395	395	12,850	12,900	549	515	517
6,900	6,950	277	277	277	9,900	9,950	405	397	397	12,900	12,950	551	517	519
6,950	7,000	279	279	279	9,950	10,000	407	399	399	12,950	13,000	554	519	521
7,0			w York Stat		10,0			v York Stat	e tax is:	13,0		1	v York Stat	
7,000	7,050	281	281	281	10,000	10,050	410	401	401	13,000	13,050	557	521	523
7,050	7,100	283	283	283	10,050	10,100	412	403	403	13,050	13,100	559	523	526
7,100	7,150	285	285	285	10,100	10,150	414	405	405	13,100	13,150	562	525	528
7,150	7,200	287	287	287	10,150	10,200	416	407	407	13,150	13,200	565	527	530
7,200	7,250	289	289	289	10,200	10,250	419	409	409	13,200	13,250	567	529	532
7,250	7,300	291	291	291	10,250	10,300	421	411	411	13,250	13,300	570	531	535
7,300	7,350	293	293	293	10,300	10,350	423	413	413	13,300	13,350	572	533	537
7,350	7,400	295	295	295	10,350	10,400	425	415	415	13,350	13,400	575	535	539
7,400	7,450	297	297	297	10,400	10,450	428	417	417	13,400	13,450	578	537	541
7,450	7,500	299	299	299	10,450	10,500	430	419	419	13,450	13,500	580	539	544
7,500	7,550	301	301	301	10,500	10,550	432	421	421	13,500	13,550	583	541	546
7,550	7,600	303	303	303	10,550	10,600	434	423	423	13,550	13,600	585	543	548
7,600	7,650	305	305	305	10,600	10,650	437	425	425	13,600	13,650	588	545	550
7,650	7,700	307	307	307	10,650	10,700	439	427	427	13,650	13,700	591	547	553
7,700	7,750	309	309	309	10,700	10,750	441	429	429	13,700	13,750	594	549	555
7,750	7,800	311	311	311	10,750	10,800	443	431	431	13,750	13,800	597	551	557
7,800 7,850 7,900 7,950	7,850 7,900 7,950 8,000	313 315 317 319	313 315 317 319	313 315 317 319	10,800 10,850 10,900 10,950	10,850 10,900 10,950 11,000	446 448 450 452	433 435 437 439	433 435 437 439	13,800 13,850 13,900 13,950	13,900 13,950	600 603 606 609	553 555 557 559	559 562 564 566
8,0	00	Your Nev	w York Stat	e tax is:	11,0	000	Your Nev	v York Stat	e tax is:	14,0	000	Your Nev	v York Stat	e tax is:
8,000 8,050 8,100 8,150	8,050 8,100 8,150 8,200	321 323 325 327	321 323 325 327	321 323 325 327	11,000 11,050 11,100 11,150	11,050 11,100 11,150 11,200	455 457 459 461	441 443 445 447	441 443 445 447	14,000 14,050 14,100 14,150	14,100 14,150 14,200	612 615 618 621	561 563 565 567	568 571 573 575
8,200 8,250 8,300 8,350	8,250 8,300 8,350 8,400	329 331 333 335	329 331 333 335	329 331 333 335	11,200 11,250 11,300 11,350	11,250 11,300 11,350 11,400	464 466 468 470	449 451 453 455	449 451 453 455		14,350 14,400	624 627 630 633	569 571 573 575	577 580 582 584
8,400 8,450 8,500 8,550	8,450 8,500 8,550 8,600	338 340 342 344	337 339 341 343	337 339 341 343	11,400 11,450 11,500 11,550	11,450 11,500 11,550 11,600	473 475 478 481	457 459 461 463	457 459 461 463	14,500 14,550	14,600	636 639 642 644	577 579 581 583	586 589 591 593
8,600	8,650	347	345	345	11,600	11,650	483	465	465	14,600		647	585	595
8,650	8,700	349	347	347	11,650	11,700	486	467	467	14,650		650	587	598
8,700	8,750	351	349	349	11,700	11,750	488	469	469	14,700		653	589	600
8,750	8,800	353	351	351	11,750	11,800	491	471	471	14,750		656	591	602
8,800	8,850	356	353	353	11,800	11,850	494	473	473	14,800	14,950	659	593	604
8,850	8,900	358	355	355	11,850	11,900	496	475	475	14,850		662	595	607
8,900	8,950	360	357	357	11,900	11,950	499	477	477	14,900		665	597	609
8,950	9,000	362	359	359	11,950	12,000	502	479	479	14,950		668	599	611

^{*} This column must also be used by a qualifying widow(er)



-								ate la	· iabio						
If lin (taxa incom	able	А	nd you are	-	If lin (taxa incom	able	A	nd you are	-	(tax	e 37 able e) is –	Ar	nd you are	; –	
At least	But less than	Single or Married filing separately	Married filing jointly*	Head of a household	At least	But less than	Single or Married filing separately	Married filing jointly*	Head of a household	At least	But less than	Single or Married filing separately	Married filing jointly*	Head of a household	
15,	000	Your Nev	w York Stat	e tax is:	18,	000	Your New York State tax		e tax is:	s: 21,000		Your New York State		e tax is:	
15,000 15,050 15,100 15,150	15,050 15,100 15,150 15,200	671 674 677 680	601 603 605 607	613 616 618 620	18,000 18,050 18,100 18,150	18,050 18,100 18,150 18,200	848 851 854 857	728 730 732 734	754 757 760 762	21,000 21,050 21,100 21,150	21,050 21,100 21,150 21,200	1,026 1,030 1,033 1,036	863 865 867 869	917 920 923 926	
15,200 15,250 15,300 15,350	15,250 15,300 15,350 15,400	683 686 689 692	609 611 613 615	622 625 627 629	18,200 18,250 18,300 18,350	18,250 18,300 18,350 18,400	860 863 866 869	737 739 741 743	765 767 770 773	21,200 21,250 21,300 21,350	21,250 21,300 21,350 21,400	1,039 1,042 1,046 1,049	872 874 876 878	929 932 935 937	
15,400 15,450 15,500 15,550	15,450 15,500 15,550 15,600	695 698 701 703	617 619 621 623	631 634 636 638	18,400 18,450 18,500 18,550	18,450 18,500 18,550 18,600	872 875 878 880	746 748 750 752	775 778 781 783	21,400 21,450 21,500 21,550	21,450 21,500 21,550 21,600	1,052 1,055 1,059 1,062	881 883 885 887	940 943 946 949	
15,600 15,650 15,700 15,750	15,650 15,700 15,750 15,800	706 709 712 715	625 627 629 631	640 643 645 647	18,600 18,650 18,700 18,750	18,650 18,700 18,750 18,800	883 886 889 892	755 757 759 761	786 788 791 794	21,600 21,650 21,700 21,750	21,650 21,700 21,750 21,800	1,065 1,068 1,071 1,075	890 892 894 896	952 955 958 961	
15,800 15,850 15,900 15,950	15,850 15,900 15,950 16,000	718 721 724 727	633 635 637 639	649 652 654 656	18,800 18,850 18,900 18,950	18,850 18,900 18,950 19,000	895 898 901 904	764 766 768 770	796 799 802 804	21,800 21,850 21,900 21,950	21,850 21,900 21,950 22,000	1,078 1,081 1,084 1,088	899 901 903 905	964 967 970 973	
16,	000	Your Nev	w York Stat	e tax is:	19,	000	Your Nev	v York Stat	e tax is:	22,0	000	Your New	York Stat	e tax is:	
	16,050 16,100 16,150 16,200	730 733 736 739	641 643 645 647	658 661 663 665	19,000 19,050 19,100 19,150	19,050 19,100 19,150 19,200	907 910 913 916	773 775 777 779	807 809 812 815	22,000 22,050 22,100 22,150	22,050 22,100 22,150 22,200	1,091 1,094 1,097 1,100	908 910 912 914	976 979 982 985	
16,200 16,250 16,300 16,350	16,250 16,300 16,350 16,400	742 745 748 751	649 651 653 655	667 670 672 674	19,200 19,250 19,300 19,350	19,250 19,300 19,350 19,400	919 922 925 928	782 784 786 788	817 820 823 825	22,200 22,250 22,300 22,350	22,250 22,300 22,350 22,400	1,104 1,107 1,110 1,113	917 919 921 923	988 991 994 996	
16,400 16,450 16,500 16,550	16,450 16,500 16,550 16,600	754 757 760 762	657 659 661 663	676 679 681 683	19,400 19,450 19,500 19,550	19,450 19,500 19,550 19,600	931 934 937 939	791 793 795 797	828 830 833 836	22,400 22,450 22,500 22,550	22,450 22,500 22,550 22,600	1,117 1,120 1,123 1,126	926 928 930 932	999 1,002 1,005 1,008	
16,600 16,650 16,700 16,750	16,650 16,700 16,750 16,800	765 768 771 774	665 667 669 671	685 688 690 692	19,600 19,650 19,700 19,750	19,650 19,700 19,750 19,800	942 945 948 951	800 802 804 806	838 841 844 846	22,600 22,650 22,700 22,750	22,650 22,700 22,750 22,800	1,129 1,133 1,136 1,139	935 937 939 941	1,011 1,014 1,017 1,020	
16,850 16,900	16,850 16,900 16,950 17,000	777 780 783 786	674 676 678 680	694 697 699 701	19,800 19,850 19,900 19,950	19,900 19,950	954 957 960 963	809 811 813 815	849 851 854 857	22,800 22,850 22,900 22,950	22,900 22,950	1,142 1,146 1,149 1,152	944 946 948 950	1,023 1,026 1,029 1,032	
	000		w York Stat	e tax is:		000		w York Stat	e tax is:	23,0		Your New	York Stat	1	
17,050 17,100	17,050 17,100 17,150 17,200	789 792 795 798	683 685 687 689	703 706 708 710	20,000 20,050 20,100 20,150	20,050 20,100 20,150 20,200	966 969 972 975	818 820 822 824	859 862 865 867	23,000 23,050 23,100 23,150	23,100 23,150 23,200	1,155 1,159 1,162 1,165	953 956 958 961	1,035 1,038 1,041 1,044	
17,250 17,300	17,250 17,300 17,350 17,400	801 804 807 810	692 694 696 698	712 715 718 720	20,200 20,250 20,300 20,350	20,250 20,300 20,350 20,400	978 981 984 987	827 829 831 833	870 872 875 878	23,200 23,250 23,300 23,350	23,300 23,350	1,168 1,171 1,175 1,178	963 966 969 971	1,047 1,050 1,053 1,055	
17,500	17,450 17,500 17,550 17,600	813 816 819 821	701 703 705 707	723 725 728 731	20,400 20,450 20,500 20,550	20,450 20,500 20,550 20,600	990 993 996 998	836 838 840 842	881 884 887 890	23,400 23,450 23,500 23,550	23,500 23,550	1,181 1,184 1,188 1,191	974 977 979 982	1,058 1,061 1,064 1,067	
17,600 17,650 17,700 17,750	17,700 17,750	824 827 830 833	710 712 714 716	733 736 739 741	20,600 20,650 20,700 20,750	20,650 20,700 20,750 20,800	1,001 1,004 1,007 1,010	845 847 849 851	893 896 899 902	23,600 23,650 23,700 23,750	23,700 23,750	1,194 1,197 1,200 1,204	984 987 990 992	1,070 1,073 1,076 1,079	
17,800 17,850 17,900 17,950	17,900 17,950	836 839 842 845	719 721 723 725	744 746 749 752	20,800 20,850 20,900 20,950	20,850 20,900 20,950 21,000	1,013 1,017 1,020 1,023	854 856 858 860	905 908 911 914	23,800 23,850 23,900 23,950	23,900 23,950	1,207 1,210 1,213 1,217	995 998 1,000 1,003	1,082 1,085 1,088 1,091	

^{*} This column must also be used by a qualifying widow(er)



							TOIK SL			If line 37				
If lin (taxa		Α	nd you are	· –	If lin (tax	able	A	nd you are	· –		e 37 able	Ar	nd you are	
incom	e) is –		ı	ı	incom	e) is -		ı	ı	incom	e) is -			
At least	But less than	Single or Married filing separately	Married filing jointly*	Head of a household	At least	But less than	Single or Married filing separately	Married filing jointly*	Head of a household	At least	But less than	Single or Married filing separately	Married filing jointly*	Head of a household
24,	000	Your Nev	w York Stat	e tax is:	27,	000	Your Nev	w York Stat	e tax is:	30,0	000	Your Nev	York Stat	e tax is:
24,050 24,100	24,150 24,200	1,220 1,223 1,226 1,229	1,005 1,008 1,011 1,013	1,094 1,097 1,100 1,103	27,000 27,050 27,100 27,150	27,050 27,100 27,150 27,200	1,413 1,417 1,420 1,423	1,163 1,166 1,168 1,171	1,271 1,274 1,277 1,280	30,000 30,050 30,100 30,150	30,050 30,100 30,150 30,200	1,607 1,610 1,613 1,616	1,340 1,343 1,346 1,348	1,448 1,451 1,454 1,457
	24,350 24,400	1,233 1,236 1,239 1,242	1,016 1,019 1,021 1,024	1,106 1,109 1,112 1,114	27,200 27,250 27,300 27,350	27,250 27,300 27,350 27,400	1,426 1,429 1,433 1,436	1,174 1,177 1,180 1,183	1,283 1,286 1,289 1,291	30,200 30,250 30,300 30,350	30,250 30,300 30,350 30,400	1,620 1,623 1,626 1,629	1,351 1,354 1,357 1,360	1,460 1,463 1,466 1,468
24,500 24,550	24,450 24,500 24,550 24,600	1,246 1,249 1,252 1,255	1,026 1,029 1,032 1,034	1,117 1,120 1,123 1,126	27,400 27,450 27,500 27,550	27,450 27,500 27,550 27,600	1,439 1,442 1,446 1,449	1,186 1,189 1,192 1,195	1,294 1,297 1,300 1,303	30,400 30,450 30,500 30,550	30,450 30,500 30,550 30,600	1,633 1,636 1,639 1,642	1,363 1,366 1,369 1,372	1,471 1,474 1,477 1,480
1		1,258 1,262 1,265 1,268	1,037 1,040 1,042 1,045	1,129 1,132 1,135 1,138	27,600 27,650 27,700 27,750	27,650 27,700 27,750 27,800	1,452 1,455 1,458 1,462	1,198 1,201 1,204 1,207	1,306 1,309 1,312 1,315	30,600 30,650 30,700 30,750	30,650 30,700 30,750 30,800	1,645 1,649 1,652 1,655	1,375 1,378 1,381 1,384	1,483 1,486 1,489 1,492
24,900		1,271 1,275 1,278 1,281	1,047 1,050 1,053 1,055	1,141 1,144 1,147 1,150	27,800 27,850 27,900 27,950	27,850 27,900 27,950 28,000	1,465 1,468 1,471 1,475	1,210 1,213 1,216 1,219	1,318 1,321 1,324 1,327	30,800 30,850 30,900 30,950	30,850 30,900 30,950 31,000	1,658 1,662 1,665 1,668	1,387 1,390 1,393 1,396	1,495 1,498 1,501 1,504
25,	000	Your Nev	w York Stat	e tax is:		000	Your Nev	w York Stat	e tax is:	31,0		Your Nev	York Stat	e tax is:
25,000 25,050 25,100 25,150	25,050 25,100 25,150 25,200	1,284 1,288 1,291 1,294	1,058 1,061 1,063 1,066	1,153 1,156 1,159 1,162	28,000 28,050 28,100 28,150	28,050 28,100 28,150 28,200	1,478 1,481 1,484 1,487	1,222 1,225 1,228 1,230	1,330 1,333 1,336 1,339	31,000 31,050 31,100 31,150	31,050 31,100 31,150 31,200	1,671 1,675 1,678 1,681	1,399 1,402 1,405 1,407	1,507 1,510 1,513 1,516
25,200 25,250 25,300 25,350	25,250 25,300 25,350 25,400	1,297 1,300 1,304 1,307	1,068 1,071 1,074 1,076	1,165 1,168 1,171 1,173	28,200 28,250 28,300 28,350	28,250 28,300 28,350 28,400	1,491 1,494 1,497 1,500	1,233 1,236 1,239 1,242	1,342 1,345 1,348 1,350	31,200 31,250 31,300 31,350	31,250 31,300 31,350 31,400	1,684 1,687 1,691 1,694	1,410 1,413 1,416 1,419	1,519 1,522 1,525 1,528
25,400 25,450 25,500 25,550	25,450 25,500 25,550 25,600	1,310 1,313 1,317 1,320	1,079 1,082 1,084 1,087	1,176 1,179 1,182 1,185	28,400 28,450 28,500 28,550	28,450 28,500 28,550 28,600	1,504 1,507 1,510 1,513	1,245 1,248 1,251 1,254	1,353 1,356 1,359 1,362	31,400 31,450 31,500 31,550	31,450 31,500 31,550 31,600	1,697 1,700 1,704 1,707	1,422 1,425 1,428 1,431	1,531 1,534 1,537 1,541
25,600 25,650 25,700 25,750	25,650 25,700 25,750 25,800	1,323 1,326 1,329 1,333	1,089 1,092 1,095 1,097	1,188 1,191 1,194 1,197	28,600 28,650 28,700 28,750	28,650 28,700 28,750 28,800	1,516 1,520 1,523 1,526	1,257 1,260 1,263 1,266	1,365 1,368 1,371 1,374	31,600 31,650 31,700 31,750	31,650 31,700 31,750 31,800	1,710 1,713 1,716 1,720	1,434 1,437 1,440 1,443	1,544 1,547 1,550 1,553
25,850 25,900	25,850 25,900 25,950 26,000	1,336 1,339 1,342 1,346	1,100 1,103 1,105 1,108	1,200 1,203 1,206 1,209	28,800 28,850 28,900 28,950	28,900 28,950	1,529 1,533 1,536 1,539	1,269 1,272 1,275 1,278	1,377 1,380 1,383 1,386	31,800 31,850 31,900 31,950	31,900 31,950	1,723 1,726 1,729 1,733	1,446 1,449 1,452 1,455	1,557 1,560 1,563 1,566
26,	000	Your Nev	w York Stat	e tax is:	29,	000	Your Nev	w York Stat	e tax is:	32,0	000	Your Nev	York Stat	e tax is:
26,050 26,100	26,050 26,100 26,150 26,200	1,349 1,352 1,355 1,358	1,110 1,113 1,116 1,118	1,212 1,215 1,218 1,221	29,000 29,050 29,100 29,150	29,050 29,100 29,150 29,200	1,542 1,546 1,549 1,552	1,281 1,284 1,287 1,289	1,389 1,392 1,395 1,398	32,000 32,050 32,100 32,150	32,100 32,150 32,200	1,736 1,739 1,742 1,745	1,458 1,461 1,464 1,466	1,570 1,573 1,576 1,579
26,250 26,300	26,250 26,300 26,350 26,400	1,362 1,365 1,368 1,371	1,121 1,124 1,126 1,129	1,224 1,227 1,230 1,232	29,200 29,250 29,300 29,350	29,250 29,300 29,350 29,400	1,555 1,558 1,562 1,565	1,292 1,295 1,298 1,301	1,401 1,404 1,407 1,409	32,300 32,350	32,250 32,300 32,350 32,400	1,749 1,752 1,755 1,758	1,469 1,472 1,475 1,478	1,582 1,586 1,589 1,592
26,450 26,500	26,450 26,500 26,550 26,600	1,375 1,378 1,381 1,384	1,131 1,134 1,137 1,139	1,235 1,238 1,241 1,244	29,400 29,450 29,500 29,550	29,450 29,500 29,550 29,600	1,568 1,571 1,575 1,578	1,304 1,307 1,310 1,313	1,412 1,415 1,418 1,421	32,400 32,450 32,500 32,550	32,450 32,500 32,550 32,600	1,762 1,765 1,768 1,771	1,481 1,484 1,487 1,490	1,595 1,599 1,602 1,605
26,650	26,650 26,700 26,750 26,800	1,387 1,391 1,394 1,397	1,142 1,145 1,147 1,150	1,247 1,250 1,253 1,256	29,600 29,650 29,700 29,750	29,650 29,700 29,750 29,800	1,581 1,584 1,587 1,591	1,316 1,319 1,322 1,325	1,424 1,427 1,430 1,433	32,600 32,650 32,700 32,750	32,650 32,700 32,750 32,800	1,774 1,778 1,781 1,784	1,493 1,496 1,499 1,502	1,608 1,611 1,615 1,618
26,850 26,900	26,850 26,900 26,950 27,000	1,400 1,404 1,407 1,410	1,152 1,155 1,158 1,160	1,259 1,262 1,265 1,268	29,800 29,850 29,900 29,950	29,850 29,900 29,950 30,000	1,594 1,597 1,600 1,604	1,328 1,331 1,334 1,337	1,436 1,439 1,442 1,445	32,800 32,850 32,900 32,950	32,850 32,900 32,950 33,000	1,787 1,791 1,794 1,797	1,505 1,508 1,511 1,514	1,621 1,624 1,628 1,631

^{*} This column must also be used by a qualifying widow(er)

\$33,000 - \$41,999



If lin (taxa incom	able	А	nd you are	· –	If lin (taxa incom	able	A	nd you are	; –	If lin (taxa incom	able	Aı	nd you are) –
At least	But less than	Single or Married filing separately	Married filing jointly*	Head of a household	At least	But less than	Single or Married filing separately	Married filing jointly*	Head of a household	At least	But less than	Single or Married filing separately	Married filing jointly*	Head of a household
33,	000	Your Nev	w York Stat	e tax is:	36,	000	Your Nev	v York Stat	e tax is:	39,0	000	Your Nev	York Stat	te tax is:
33,000 33,050 33,100 33,150	33,050 33,100 33,150 33,200	1,800 1,804 1,807 1,810	1,517 1,520 1,523 1,525	1,634 1,637 1,640 1,644	36,000 36,050 36,100 36,150	36,050 36,100 36,150 36,200	1,994 1,997 2,000 2,003	1,694 1,697 1,700 1,702	1,828 1,831 1,834 1,837	39,000 39,050 39,100 39,150	39,050 39,100 39,150 39,200	2,187 2,191 2,194 2,197	1,871 1,874 1,877 1,879	2,021 2,024 2,027 2,031
33,200 33,250 33,300 33,350	33,250 33,300 33,350 33,400	1,813 1,816 1,820 1,823	1,528 1,531 1,534 1,537	1,647 1,650 1,653 1,657	36,200 36,250 36,300 36,350	36,250 36,300 36,350 36,400	2,007 2,010 2,013 2,016	1,705 1,708 1,711 1,714	1,840 1,844 1,847 1,850	39,200 39,250 39,300 39,350	39,250 39,300 39,350 39,400	2,200 2,203 2,207 2,210	1,882 1,885 1,888 1,891	2,034 2,037 2,040 2,044
33,400 33,450 33,500 33,550	33,450 33,500 33,550 33,600	1,826 1,829 1,833 1,836	1,540 1,543 1,546 1,549	1,660 1,663 1,666 1,670	36,400 36,450 36,500 36,550	36,450 36,500 36,550 36,600	2,020 2,023 2,026 2,029	1,717 1,720 1,723 1,726	1,853 1,857 1,860 1,863	39,400 39,450 39,500 39,550	39,450 39,500 39,550 39,600	2,213 2,216 2,220 2,223	1,894 1,897 1,900 1,903	2,047 2,050 2,053 2,057
33,600 33,650 33,700 33,750	33,650 33,700 33,750 33,800	1,839 1,842 1,845 1,849	1,552 1,555 1,558 1,561	1,673 1,676 1,679 1,682	36,600 36,650 36,700 36,750	36,650 36,700 36,750 36,800	2,032 2,036 2,039 2,042	1,729 1,732 1,735 1,738	1,866 1,869 1,873 1,876	39,600 39,650 39,700 39,750	39,650 39,700 39,750 39,800	2,226 2,229 2,232 2,236	1,906 1,909 1,912 1,915	2,060 2,063 2,066 2,069
33,800 33,850 33,900 33,950	33,850 33,900 33,950 34,000	1,852 1,855 1,858 1,862	1,564 1,567 1,570 1,573	1,686 1,689 1,692 1,695	36,800 36,850 36,900 36,950	36,850 36,900 36,950 37,000	2,045 2,049 2,052 2,055	1,741 1,744 1,747 1,750	1,879 1,882 1,886 1,889	39,800 39,850 39,900 39,950	39,850 39,900 39,950 40,000	2,239 2,242 2,245 2,249	1,918 1,921 1,924 1,927	2,073 2,076 2,079 2,082
34,	000	Your Nev	w York Stat	e tax is:	37,	000	Your Nev	v York Stat	te tax is:	40,0	000	Your Nev	York Stat	te tax is:
34,000 34,050 34,100 34,150	34,050 34,100 34,150 34,200	1,865 1,868 1,871 1,874	1,576 1,579 1,582 1,584	1,699 1,702 1,705 1,708	37,000 37,050 37,100 37,150	37,050 37,100 37,150 37,200	2,058 2,062 2,065 2,068	1,753 1,756 1,759 1,761	1,892 1,895 1,898 1,902	40,000 40,050 40,100 40,150	40,050 40,100 40,150 40,200	2,252 2,255 2,258 2,261	1,930 1,933 1,936 1,938	2,086 2,089 2,092 2,095
34,200 34,250 34,300 34,350	34,250 34,300 34,350 34,400	1,878 1,881 1,884 1,887	1,587 1,590 1,593 1,596	1,711 1,715 1,718 1,721	37,200 37,250 37,300 37,350	37,250 37,300 37,350 37,400	2,071 2,074 2,078 2,081	1,764 1,767 1,770 1,773	1,905 1,908 1,911 1,915	40,200 40,250 40,300 40,350	40,250 40,300 40,350 40,400	2,265 2,268 2,271 2,274	1,941 1,944 1,947 1,950	2,098 2,102 2,105 2,108
34,400 34,450 34,500 34,550	34,450 34,500 34,550 34,600	1,891 1,894 1,897 1,900	1,599 1,602 1,605 1,608	1,724 1,728 1,731 1,734	37,400 37,450 37,500 37,550	37,450 37,500 37,550 37,600	2,084 2,087 2,091 2,094	1,776 1,779 1,782 1,785	1,918 1,921 1,924 1,928	40,400 40,450 40,500 40,550	40,450 40,500 40,550 40,600	2,278 2,281 2,284 2,287	1,953 1,956 1,959 1,962	2,111 2,115 2,118 2,121
34,600 34,650 34,700 34,750	34,650 34,700 34,750 34,800	1,903 1,907 1,910 1,913	1,611 1,614 1,617 1,620	1,737 1,740 1,744 1,747	37,600 37,650 37,700 37,750	37,650 37,700 37,750 37,800	2,097 2,100 2,103 2,107	1,788 1,791 1,794 1,797	1,931 1,934 1,937 1,940	40,600 40,650 40,700 40,750	40,650 40,700 40,750 40,800	2,290 2,294 2,297 2,300	1,965 1,968 1,971 1,974	2,124 2,127 2,131 2,134
34,850 34,900	34,850 34,900 34,950 35,000	1,916 1,920 1,923 1,926	1,623 1,626 1,629 1,632	1,750 1,753 1,757 1,760	37,800 37,850 37,900 37,950	37,900 37,950	2,110 2,113 2,116 2,120	1,800 1,803 1,806 1,809	1,944 1,947 1,950 1,953	40,800 40,850 40,900 40,950	40,900 40,950	2,303 2,307 2,310 2,313	1,977 1,980 1,983 1,986	2,137 2,140 2,144 2,147
35,	000	Your Nev	w York Stat	e tax is:	38,	000	Your Nev	v York Stat	e tax is:	41,0	000	Your Nev	V York Stat	te tax is:
35,050	35,050 35,100 35,150 35,200	1,929 1,933 1,936 1,939	1,635 1,638 1,641 1,643	1,763 1,766 1,769 1,773	38,000 38,050 38,100 38,150	38,050 38,100 38,150 38,200	2,123 2,126 2,129 2,132	1,812 1,815 1,818 1,820	1,957 1,960 1,963 1,966	41,000 41,050 41,100 41,150	41,100	2,316 2,320 2,323 2,326	1,989 1,992 1,995 1,997	2,150 2,153 2,156 2,160
35,250	35,350	1,942 1,945 1,949 1,952	1,646 1,649 1,652 1,655	1,776 1,779 1,782 1,786	38,200 38,250 38,300 38,350	38,250 38,300 38,350 38,400	2,136 2,139 2,142 2,145	1,823 1,826 1,829 1,832	1,969 1,973 1,976 1,979	41,200 41,250 41,300 41,350	41,300	2,329 2,332 2,336 2,339	2,000 2,003 2,006 2,009	2,163 2,166 2,169 2,173
35,450	35,550	1,955 1,958 1,962 1,965	1,658 1,661 1,664 1,667	1,789 1,792 1,795 1,799	38,400 38,450 38,500 38,550	38,450 38,500 38,550 38,600	2,149 2,152 2,155 2,158	1,835 1,838 1,841 1,844	1,982 1,986 1,989 1,992	41,400 41,450 41,500 41,550	41,500	2,342 2,345 2,349 2,352	2,012 2,015 2,018 2,021	2,176 2,179 2,182 2,186
35,650 35,700	35,650 35,700 35,750 35,800	1,968 1,971 1,974 1,978	1,670 1,673 1,676 1,679	1,802 1,805 1,808 1,811	38,600 38,650 38,700 38,750	38,650 38,700 38,750 38,800	2,161 2,165 2,168 2,171	1,847 1,850 1,853 1,856	1,995 1,998 2,002 2,005	41,600 41,650 41,700 41,750	41,700	2,355 2,358 2,361 2,365	2,024 2,027 2,030 2,033	2,189 2,192 2,195 2,198
35,800 35,850 35,900 35,950	35,900 35,950	1,981 1,984 1,987 1,991	1,682 1,685 1,688 1,691	1,815 1,818 1,821 1,824	38,800 38,850 38,900 38,950	38,850 38,900 38,950 39,000	2,174 2,178 2,181 2,184	1,859 1,862 1,865 1,868	2,008 2,011 2,015 2,018	41,800 41,850 41,900 41,950	41,900 41,950	2,368 2,371 2,374 2,378	2,036 2,039 2,042 2,045	2,202 2,205 2,208 2,211

^{*} This column must also be used by a qualifying widow(er)

\$42,000 - \$50,999



	1						York St	ate la	Table			1		1
If line (taxa income	ble	Α	nd you are) –	If lin (taxa incom	able	A	nd you are	• -	(tax	e 37 able ie) is –	A	nd you are	• –
At least	But less than	Single or Married filing separately	Married filing jointly*	Head of a household	At least	But less than	Single or Married filing separately	Married filing jointly*	Head of a household	At least	But less than	Single or Married filing separately	Married filing jointly*	Head of a household
42,0	000	Your Nev	v York Stat	e tax is:	45,	000	Your New York State tax i			48,0	000	Your Nev	v York Stat	e tax is:
42,150		2,381 2,384 2,387 2,390	2,049 2,052 2,055 2,058	2,215 2,218 2,221 2,224	45,000 45,050 45,100 45,150	45,050 45,100 45,150 45,200	2,574 2,578 2,581 2,584	2,242 2,245 2,248 2,252	2,408 2,411 2,414 2,418	48,000 48,050 48,100 48,150	48,050 48,100 48,150 48,200	2,768 2,771 2,774 2,777	2,436 2,439 2,442 2,445	2,602 2,605 2,608 2,611
42,250 42,300 42,350		2,394 2,397 2,400 2,403	2,061 2,065 2,068 2,071	2,227 2,231 2,234 2,237	45,200 45,250 45,300 45,350	45,250 45,300 45,350 45,400	2,587 2,590 2,594 2,597	2,255 2,258 2,261 2,265	2,421 2,424 2,427 2,431	48,200 48,250 48,300 48,350	48,250 48,300 48,350 48,400	2,781 2,784 2,787 2,790	2,448 2,452 2,455 2,458	2,614 2,618 2,621 2,624
42,450 42,500 42,550		2,407 2,410 2,413 2,416	2,074 2,078 2,081 2,084	2,240 2,244 2,247 2,250	45,400 45,450 45,500 45,550	45,450 45,500 45,550 45,600	2,600 2,603 2,607 2,610	2,268 2,271 2,274 2,277	2,434 2,437 2,440 2,444	48,400 48,450 48,500 48,550	48,450 48,500 48,550 48,600	2,794 2,797 2,800 2,803	2,461 2,465 2,468 2,471	2,627 2,631 2,634 2,637
42,650 42,700 42,750	42,650 42,700 42,750 42,800	2,419 2,423 2,426 2,429	2,087 2,090 2,094 2,097	2,253 2,256 2,260 2,263	45,600 45,650 45,700 45,750	45,650 45,700 45,750 45,800	2,613 2,616 2,619 2,623	2,281 2,284 2,287 2,290	2,447 2,450 2,453 2,456	48,600 48,650 48,700 48,750	48,650 48,700 48,750 48,800	2,806 2,810 2,813 2,816	2,474 2,477 2,481 2,484	2,640 2,643 2,647 2,650
42,800 42,850 42,900 42,950	42,850 42,900 42,950 43,000	2,432 2,436 2,439 2,442	2,100 2,103 2,107 2,110	2,266 2,269 2,273 2,276	45,800 45,850 45,900 45,950	45,850 45,900 45,950 46,000	2,626 2,629 2,632 2,636	2,294 2,297 2,300 2,303	2,460 2,463 2,466 2,469	48,800 48,850 48,900 48,950	48,850 48,900 48,950 49,000	2,819 2,823 2,826 2,829	2,487 2,490 2,494 2,497	2,653 2,656 2,660 2,663
43,0	000	Your Nev	v York Stat	e tax is:	46,	000	Your Nev	v York Stat	e tax is:	49,0	000	Your Nev	v York Stat	e tax is:
43,050	43,050 43,100 43,150 43,200	2,445 2,449 2,452 2,455	2,113 2,116 2,119 2,123	2,279 2,282 2,285 2,289	46,000 46,050 46,100 46,150	46,050 46,100 46,150 46,200	2,639 2,642 2,645 2,648	2,307 2,310 2,313 2,316	2,473 2,476 2,479 2,482	49,000 49,050 49,100 49,150	49,050 49,100 49,150 49,200	2,832 2,836 2,839 2,842	2,500 2,503 2,506 2,510	2,666 2,669 2,672 2,676
43,250	43,250 43,300 43,350 43,400	2,458 2,461 2,465 2,468	2,126 2,129 2,132 2,136	2,292 2,295 2,298 2,302	46,200 46,250 46,300 46,350	46,250 46,300 46,350 46,400	2,652 2,655 2,658 2,661	2,319 2,323 2,326 2,329	2,485 2,489 2,492 2,495	49,200 49,250 49,300 49,350	49,250 49,300 49,350 49,400	2,845 2,848 2,852 2,855	2,513 2,516 2,519 2,523	2,679 2,682 2,685 2,689
43,400 43,450 43,500 43,550	43,450 43,500 43,550 43,600	2,471 2,474 2,478 2,481	2,139 2,142 2,145 2,148	2,305 2,308 2,311 2,315	46,400 46,450 46,500 46,550	46,450 46,500 46,550 46,600	2,665 2,668 2,671 2,674	2,332 2,336 2,339 2,342	2,498 2,502 2,505 2,508	49,400 49,450 49,500 49,550	49,450 49,500 49,550 49,600	2,858 2,861 2,865 2,868	2,526 2,529 2,532 2,535	2,692 2,695 2,698 2,702
43,600 43,650 43,700 43,750		2,484 2,487 2,490 2,494	2,152 2,155 2,158 2,161	2,318 2,321 2,324 2,327	46,600 46,650 46,700 46,750		2,677 2,681 2,684 2,687	2,345 2,348 2,352 2,355	2,511 2,514 2,518 2,521		49,650 49,700 49,750 49,800	2,871 2,874 2,877 2,881	2,539 2,542 2,545 2,548	2,705 2,708 2,711 2,714
43,800 43,850 43,900 43,950	43,900 43,950	2,497 2,500 2,503 2,507	2,165 2,168 2,171 2,174	2,331 2,334 2,337 2,340	46,850	46,850 46,900 46,950 47,000	2,690 2,694 2,697 2,700	2,358 2,361 2,365 2,368	2,524 2,527 2,531 2,534	49,850 49,900	49,850 49,900 49,950 50,000	2,884 2,887 2,890 2,894	2,552 2,555 2,558 2,561	2,718 2,721 2,724 2,727
44,0	000	Your Nev	v York Stat	e tax is:		000	Your Nev	w York Stat	e tax is:	50,0			v York Stat	e tax is:
44,000 44,050 44,100 44,150	44,100 44,150	2,510 2,513 2,516 2,519	2,178 2,181 2,184 2,187	2,344 2,347 2,350 2,353	47,000 47,050 47,100 47,150	47,100 47,150	2,703 2,707 2,710 2,713	2,371 2,374 2,377 2,381	2,537 2,540 2,543 2,547	50,000 50,050 50,100 50,150	50,100 50,150	2,897 2,900 2,903 2,906	2,565 2,568 2,571 2,574	2,731 2,734 2,737 2,740
44,200 44,250 44,300 44,350	44,350	2,523 2,526 2,529 2,532	2,190 2,194 2,197 2,200	2,356 2,360 2,363 2,366	47,200 47,250 47,300 47,350	47,400	2,716 2,719 2,723 2,726	2,384 2,387 2,390 2,394	2,550 2,553 2,556 2,560	50,200 50,250 50,300 50,350	50,250 50,300 50,350 50,400	2,910 2,913 2,916 2,919	2,577 2,581 2,584 2,587	2,743 2,747 2,750 2,753
		2,536 2,539 2,542 2,545	2,203 2,207 2,210 2,213	2,369 2,373 2,376 2,379	47,400 47,450 47,500 47,550	47,450 47,500 47,550 47,600	2,729 2,732 2,736 2,739	2,397 2,400 2,403 2,406	2,563 2,566 2,569 2,573	50,400 50,450 50,500 50,550	50,450 50,500 50,550 50,600	2,923 2,926 2,929 2,932	2,590 2,594 2,597 2,600	2,756 2,760 2,763 2,766
44,600 44,650 44,700 44,750	44,700 44,750	2,548 2,552 2,555 2,558	2,216 2,219 2,223 2,226	2,382 2,385 2,389 2,392	47,600 47,650 47,700 47,750	47,650 47,700 47,750 47,800	2,742 2,745 2,748 2,752	2,410 2,413 2,416 2,419	2,576 2,579 2,582 2,585	50,600 50,650 50,700 50,750	50,650 50,700 50,750 50,800	2,935 2,939 2,942 2,945	2,603 2,606 2,610 2,613	2,769 2,772 2,776 2,779
44,800 44,850 44,900 44,950	44,900 44,950	2,561 2,565 2,568 2,571	2,229 2,232 2,236 2,239	2,395 2,398 2,402 2,405	47,800 47,850 47,900 47,950	47,850 47,900 47,950 48,000	2,755 2,758 2,761 2,765	2,423 2,426 2,429 2,432	2,589 2,592 2,595 2,598	50,800 50,850 50,900 50,950	50,850 50,900 50,950 51,000	2,948 2,952 2,955 2,958	2,616 2,619 2,623 2,626	2,782 2,785 2,789 2,792

^{*} This column must also be used by a qualifying widow(er)



- Y-							TOIR OL	orto ia	· iabio					
If lin (taxa incom	able	А	nd you are	· –	If lin (tax incom	able	A	nd you are	-	(tax	e 37 able e) is –	Ar	nd you are	e –
At least	But less than	Single or Married filing separately	Married filing jointly*	Head of a household	At least	But less than	Single or Married filing separately	Married filing jointly*	Head of a household	At least	But less than	Single or Married filing separately	Married filing jointly*	Head of a household
51,	000	Your Nev	v York Stat	e tax is:	54,	000	Your Nev	w York Stat	e tax is:	57,0	000	Your New York State		te tax is:
51,000 51,050 51,100 51,150	51,050 51,100 51,150 51,200	2,961 2,965 2,968 2,971	2,629 2,632 2,635 2,639	2,795 2,798 2,801 2,805	54,000 54,050 54,100 54,150	54,050 54,100 54,150 54,200	3,155 3,158 3,161 3,164	2,823 2,826 2,829 2,832	2,989 2,992 2,995 2,998	57,000 57,050 57,100 57,150	57,050 57,100 57,150 57,200	3,348 3,352 3,355 3,358	3,016 3,019 3,022 3,026	3,182 3,185 3,188 3,192
51,200 51,250 51,300 51,350	51,250 51,300 51,350 51,400	2,974 2,977 2,981 2,984	2,642 2,645 2,648 2,652	2,808 2,811 2,814 2,818	54,200 54,250 54,300 54,350	54,250 54,300 54,350 54,400	3,168 3,171 3,174 3,177	2,835 2,839 2,842 2,845	3,001 3,005 3,008 3,011	57,200 57,250 57,300 57,350	57,250 57,300 57,350 57,400	3,361 3,364 3,368 3,371	3,029 3,032 3,035 3,039	3,195 3,198 3,201 3,205
51,400 51,450 51,500 51,550	51,450 51,500 51,550 51,600	2,987 2,990 2,994 2,997	2,655 2,658 2,661 2,664	2,821 2,824 2,827 2,831	54,400 54,450 54,500 54,550	54,450 54,500 54,550 54,600	3,181 3,184 3,187 3,190	2,848 2,852 2,855 2,858	3,014 3,018 3,021 3,024	57,400 57,450 57,500 57,550	57,450 57,500 57,550 57,600	3,374 3,377 3,381 3,384	3,042 3,045 3,048 3,051	3,208 3,211 3,214 3,218
51,600 51,650 51,700 51,750	51,650 51,700 51,750 51,800	3,000 3,003 3,006 3,010	2,668 2,671 2,674 2,677	2,834 2,837 2,840 2,843	54,600 54,650 54,700 54,750	54,650 54,700 54,750 54,800	3,193 3,197 3,200 3,203	2,861 2,864 2,868 2,871	3,027 3,030 3,034 3,037	57,600 57,650 57,700 57,750	57,650 57,700 57,750 57,800	3,387 3,390 3,393 3,397	3,055 3,058 3,061 3,064	3,221 3,224 3,227 3,230
51,800 51,850 51,900 51,950	51,850 51,900 51,950 52,000	3,013 3,016 3,019 3,023	2,681 2,684 2,687 2,690	2,847 2,850 2,853 2,856	54,800 54,850 54,900 54,950	54,850 54,900 54,950 55,000	3,206 3,210 3,213 3,216	2,874 2,877 2,881 2,884	3,040 3,043 3,047 3,050	57,800 57,850 57,900 57,950	57,850 57,900 57,950 58,000	3,400 3,403 3,406 3,410	3,068 3,071 3,074 3,077	3,234 3,237 3,240 3,243
52,	000	Your Nev	v York Stat	e tax is:	55,	000	Your Nev	w York Stat	e tax is:	58,0	000	Your New	/ York Stat	te tax is:
52,000 52,050 52,100 52,150	52,050 52,100 52,150 52,200	3,026 3,029 3,032 3,035	2,694 2,697 2,700 2,703	2,860 2,863 2,866 2,869	55,000 55,050 55,100 55,150	55,050 55,100 55,150 55,200	3,219 3,223 3,226 3,229	2,887 2,890 2,893 2,897	3,053 3,056 3,059 3,063	58,000 58,050 58,100 58,150	58,050 58,100 58,150 58,200	3,413 3,416 3,419 3,422	3,081 3,084 3,087 3,090	3,247 3,250 3,253 3,256
52,200 52,250 52,300 52,350	52,250 52,300 52,350 52,400	3,039 3,042 3,045 3,048	2,706 2,710 2,713 2,716	2,872 2,876 2,879 2,882	55,200 55,250 55,300 55,350	55,250 55,300 55,350 55,400	3,232 3,235 3,239 3,242	2,900 2,903 2,906 2,910	3,066 3,069 3,072 3,076	58,200 58,250 58,300 58,350	58,250 58,300 58,350 58,400	3,426 3,429 3,432 3,435	3,093 3,097 3,100 3,103	3,259 3,263 3,266 3,269
52,400 52,450 52,500 52,550	52,450 52,500 52,550 52,600	3,052 3,055 3,058 3,061	2,719 2,723 2,726 2,729	2,885 2,889 2,892 2,895	55,400 55,450 55,500 55,550	55,450 55,500 55,550 55,600	3,245 3,248 3,252 3,255	2,913 2,916 2,919 2,922	3,079 3,082 3,085 3,089	58,400 58,450 58,500 58,550	58,450 58,500 58,550 58,600	3,439 3,442 3,445 3,448	3,106 3,110 3,113 3,116	3,272 3,276 3,279 3,282
52,600 52,650 52,700 52,750	52,650 52,700 52,750 52,800	3,064 3,068 3,071 3,074	2,732 2,735 2,739 2,742	2,898 2,901 2,905 2,908	55,600 55,650 55,700 55,750	55,650 55,700 55,750 55,800	3,258 3,261 3,264 3,268	2,926 2,929 2,932 2,935	3,092 3,095 3,098 3,101	58,600 58,650 58,700 58,750	58,650 58,700 58,750 58,800	3,451 3,455 3,458 3,461	3,119 3,122 3,126 3,129	3,285 3,288 3,292 3,295
52,850 52,900	52,850 52,900 52,950 53,000	3,077 3,081 3,084 3,087	2,745 2,748 2,752 2,755	2,911 2,914 2,918 2,921	55,800 55,850 55,900 55,950	55,850 55,900 55,950 56,000	3,271 3,274 3,277 3,281	2,939 2,942 2,945 2,948	3,105 3,108 3,111 3,114	58,800 58,850 58,900 58,950	58,900 58,950	3,464 3,468 3,471 3,474	3,132 3,135 3,139 3,142	3,298 3,301 3,305 3,308
53,	000	Your Nev	v York Stat	e tax is:	56,	000	Your Nev	w York Stat	e tax is:	59,0	000	Your New	/ York Stat	te tax is:
53,050 53,100 53,150	53,050 53,100 53,150 53,200	3,090 3,094 3,097 3,100	2,758 2,761 2,764 2,768	2,924 2,927 2,930 2,934	56,000 56,050 56,100 56,150	56,050 56,100 56,150 56,200	3,284 3,287 3,290 3,293	2,952 2,955 2,958 2,961	3,118 3,121 3,124 3,127	59,100 59,150	59,100 59,150 59,200	3,477 3,481 3,484 3,487	3,145 3,148 3,151 3,155	3,311 3,314 3,317 3,321
53,250 53,300	53,250 53,300 53,350 53,400	3,103 3,106 3,110 3,113	2,771 2,774 2,777 2,781	2,937 2,940 2,943 2,947	56,200 56,250 56,300 56,350	56,250 56,300 56,350 56,400	3,297 3,300 3,303 3,306	2,964 2,968 2,971 2,974	3,130 3,134 3,137 3,140	59,200 59,250 59,300 59,350	59,300 59,350 59,400	3,490 3,493 3,497 3,500	3,158 3,161 3,164 3,168	3,324 3,327 3,330 3,334
53,450 53,500 53,550	53,450 53,500 53,550 53,600	3,116 3,119 3,123 3,126	2,784 2,787 2,790 2,793	2,950 2,953 2,956 2,960	56,400 56,450 56,500 56,550	56,450 56,500 56,550 56,600	3,310 3,313 3,316 3,319	2,977 2,981 2,984 2,987	3,143 3,147 3,150 3,153	59,400 59,450 59,500 59,550	59,500 59,550 59,600	3,503 3,506 3,510 3,513	3,171 3,174 3,177 3,180	3,337 3,340 3,343 3,347
53,650 53,700 53,750	53,750 53,800	3,129 3,132 3,135 3,139	2,797 2,800 2,803 2,806	2,963 2,966 2,969 2,972	56,600 56,650 56,700 56,750	56,650 56,700 56,750 56,800	3,322 3,326 3,329 3,332	2,990 2,993 2,997 3,000	3,156 3,159 3,163 3,166	59,600 59,650 59,700 59,750	59,800	3,516 3,519 3,522 3,526	3,184 3,187 3,190 3,193	3,350 3,353 3,356 3,359
	53,850 53,900 53,950 54,000	3,142 3,145 3,148 3,152	2,810 2,813 2,816 2,819	2,976 2,979 2,982 2,985	56,800 56,850 56,900 56,950	56,850 56,900 56,950 57,000	3,335 3,339 3,342 3,345	3,003 3,006 3,010 3,013	3,169 3,172 3,176 3,179	59,800 59,850 59,900 59,950	59,900 59,950	3,529 3,532 3,535 3,539	3,197 3,200 3,203 3,206	3,363 3,366 3,369 3,372

^{*} This column must also be used by a qualifying widow(er)



If lin (taxa incom	able	Α	nd you are	, –	If line (taxa income	able	Α	nd you are	· –	If lin (taxa incom	able	А	And you are –		
At least	But less than	Single or Married filing separately	Married filing jointly*	Head of a household	At least	But less than	Single or Married filing separately	Married filing jointly*	Head of a household	At least	But less than	Single or Married filing separately	Married filing jointly*	Head of a household	
60,	000	Your Nev	w York Stat	te tax is:	62,0	000	Your Nev	w York Stat	e tax is:	64,0	000	Your Nev	v York Stat	te tax is:	
60,000 60,050 60,100 60,150	60,050 60,100 60,150 60,200	3,542 3,545 3,548 3,551	3,210 3,213 3,216 3,219	3,376 3,379 3,382 3,385	62,000 62,050 62,100 62,150	62,050 62,100 62,150 62,200	3,671 3,674 3,677 3,680	3,339 3,342 3,345 3,348	3,505 3,508 3,511 3,514	64,000 64,050 64,100 64,150	64,050 64,100 64,150 64,200	3,800 3,803 3,806 3,809	3,468 3,471 3,474 3,477	3,634 3,637 3,640 3,643	
60,200 60,250 60,300 60,350	60,250 60,300 60,350 60,400	3,555 3,558 3,561 3,564	3,222 3,226 3,229 3,232	3,388 3,392 3,395 3,398	62,200 62,250 62,300 62,350	62,250 62,300 62,350 62,400	3,684 3,687 3,690 3,693	3,351 3,355 3,358 3,361	3,517 3,521 3,524 3,527	64,200 64,250 64,300 64,350	64,250 64,300 64,350 64,400	3,813 3,816 3,819 3,822	3,480 3,484 3,487 3,490	3,646 3,650 3,653 3,656	
60,400 60,450 60,500 60,550	60,450 60,500 60,550 60,600	3,568 3,571 3,574 3,577	3,235 3,239 3,242 3,245	3,401 3,405 3,408 3,411	62,400 62,450 62,500 62,550	62,450 62,500 62,550 62,600	3,697 3,700 3,703 3,706	3,364 3,368 3,371 3,374	3,530 3,534 3,537 3,540	64,400 64,450 64,500 64,550	64,450 64,500 64,550 64,600	3,826 3,829 3,832 3,835	3,493 3,497 3,500 3,503	3,659 3,663 3,666 3,669	
60,600 60,650 60,700 60,750	60,650 60,700 60,750 60,800	3,580 3,584 3,587 3,590	3,248 3,251 3,255 3,258	3,414 3,417 3,421 3,424	62,600 62,650 62,700 62,750	62,650 62,700 62,750 62,800	3,709 3,713 3,716 3,719	3,377 3,380 3,384 3,387	3,543 3,546 3,550 3,553	64,600 64,650 64,700 64,750	64,650 64,700 64,750 64,800	3,838 3,842 3,845 3,848	3,506 3,509 3,513 3,516	3,672 3,675 3,679 3,682	
60,800 60,850 60,900 60,950	60,850 60,900 60,950 61,000	3,593 3,597 3,600 3,603	3,261 3,264 3,268 3,271	3,427 3,430 3,434 3,437	62,800 62,850 62,900 62,950	62,850 62,900 62,950 63,000	3,722 3,726 3,729 3,732	3,390 3,393 3,397 3,400	3,556 3,559 3,563 3,566	64,800 64,850 64,900 64,950	64,850 64,900 64,950 65,000	3,851 3,855 3,858 3,861	3,519 3,522 3,526 3,529	3,685 3,688 3,692 3,695	
61,	000	Your Nev	w York Stat	e tax is:	63,0	000	Your Nev	v York Stat	e tax is:	65,0	000 or m	ore:		'	
61,000 61,050 61,100 61,150	61,050 61,100 61,150 61,200	3,606 3,610 3,613 3,616	3,274 3,277 3,280 3,284	3,440 3,443 3,446 3,450	63,000 63,050 63,100 63,150	63,050 63,100 63,150 63,200	3,735 3,739 3,742 3,745	3,403 3,406 3,409 3,413	3,569 3,572 3,575 3,579				3		
61,200 61,250 61,300 61,350	61,250 61,300 61,350 61,400	3,619 3,622 3,626 3,629	3,287 3,290 3,293 3,297	3,453 3,456 3,459 3,463	63,200 63,250 63,300 63,350	63,250 63,300 63,350 63,400	3,748 3,751 3,755 3,758	3,416 3,419 3,422 3,426	3,582 3,585 3,588 3,592	5		compu York State			
61,400 61,450 61,500 61,550	61,450 61,500 61,550 61,600	3,632 3,635 3,639 3,642	3,300 3,303 3,306 3,309	3,466 3,469 3,472 3,476	63,400 63,450 63,500 63,550	63,450 63,500 63,550 63,600	3,761 3,764 3,768 3,771	3,429 3,432 3,435 3,438	3,595 3,598 3,601 3,605	tá	using the New York State tax rate schedule on page 59.				
61,600 61,650 61,700 61,750	61,650 61,700 61,750 61,800	3,645 3,648 3,651 3,655	3,313 3,316 3,319 3,322	3,479 3,482 3,485 3,488	63,600 63,650 63,700 63,750	63,650 63,700 63,750 63,800	3,774 3,777 3,780 3,784	3,442 3,445 3,448 3,451	3,608 3,611 3,614 3,617			James .			
61,800 61,850 61,900 61,950	61,850 61,900 61,950 62,000	3,658 3,661 3,664 3,668	3,326 3,329 3,332 3,335	3,492 3,495 3,498 3,501	63,800 63,850 63,900 63,950	63,850 63,900 63,950 64,000	3,787 3,790 3,793 3,797	3,455 3,458 3,461 3,464	3,621 3,624 3,627 3,630			nount on line 32 is more 04,600, see page 60.			

^{*} This column must also be used by a qualifying widow(er)

New York State tax rate schedule



If your New York AGI amount on Form IT-203, line 32, is more than \$104,600, see pages 60, 61, and 62 to compute your New York State tax.

Ma	Married filing jointly and qualifying widow(er) – filing status ② and ⑤										
lf I	ine 37 is:										
0	ver	but not over	Th	e tax i	s:						
\$	0	\$16,700				4%	of li	ne 3	7		
	16,700	22,950	\$	668	plus	4.5%	of th	e ex	cess	over	\$16,700
	22,950	27,150		949	plus	5.25%	"	"	"	"	22,950
	27,150	41,800	-	1,170	plus	5.9%	"	"	"	"	27,150
	41,800	156,900	2	2,034	plus	6.45%	"	"	"	"	41,800
	156,900	313,850	(9,458	plus	6.65%	"	"	"	"	156,900
	313,850	2,092,800	19	9,895	plus	6.85%	"	"	"	"	313,850
2,	,092,800		141	1,753	plus	8.82%	"	"	"	"	2,092,800

Si	Single and married filing separately – filing status ① and ③									
lf I	ine 37 is:									
C	ver	but not over	The tax i	is:						
\$	0	\$ 8,300			4%	of li	ne 3	7		
	8,300	11,450	\$332	plus	4.5%	of th	е ех	cess	over	\$ 8,300
	11,450	13,550	474	plus	5.25%	"	"	"	"	11,450
	13,550	20,850	584	plus	5.9%	"	"	"	"	13,550
	20,850	78,400	1,015	plus	6.45%	"	"	"	"	20,850
	78,400	209,250	4,727	plus	6.65%	"	"	"	"	78,400
	209,250	1,046,350	13,428	plus	6.85%	"	"	"	"	209,250
1	,046,350		70,770	plus	8.82%	"	"	"	"	1,046,350

lf I	ine 37 is:										
0	over	but not over	Th	e tax i	s:						
\$	0	\$12,550				4%	of li	ne 3	7		
	12,550	17,200	\$	502	plus	4.5%	of th	е ех	cess	over	\$12,550
	17,200	20,350		711	plus	5.25%	"	"	"	"	17,200
	20,350	31,350		877	plus	5.9%	"	"	"	"	20,350
	31,350	104,600	1	,526	plus	6.45%	"	"	"	"	31,350
	104,600	261,550	6	3,250	plus	6.65%	"	"	"	"	104,600
	261,550	1,569,550	16	6,687	plus	6.85%	"	"	"	"	261,550
1.	,569,550		106	3,285	plus	8.82%	"	"	"	"	1,569,550

Tax computation - New York AGI of more than \$104,600

New York State tax

Find your New York State tax by using the correct tax computation worksheet within your filing status (see below and pages 61 and 62).

Married filing jointly and qualifying widow(er)

	lax computation worksheet 1
mo \$1	your New York AGI (line 32) is more than \$104,600, but not ore than \$2,092,800, and your taxable income (line 37) is 56,900 or less, then you must compute your tax using this orksheet.
1	Enter your New York AGI from line 32 1
2	Enter your taxable income from line 37 2
3	Multiply line 2 by 6.45% (.0645) (Stop: If the line 1 amount is \$154,600 or more, skip lines 4 through 8 and enter the line 3 amount on line 9)
4	Enter your New York State tax on the line 2 amount from the New York State tax rate schedule on page 59
5	Subtract line 4 from line 3 5
6	Enter the excess of line 1 over \$104,600 6
7	Divide line 6 by \$50,000 and round the result to the fourth decimal place
8	Multiply line 5 by line 7 8
9	Add lines 4 and 8 9 9

Tax computation worksheet 2

If your New York AGI (line 32) is more than \$156,900, but not more than \$2,092,800, and your taxable income (line 37) is more than \$156,900 but not more than \$313,850, then you must compute your tax using this worksheet.

CO	mpute your tax using this worksheet.		
1	Enter your New York AGI from line 32	1	
2	Enter your taxable income from line 37	2	
3	Multiply line 2 by 6.65% (.0665) (Stop: If the line 1 amount is \$206,900 or more, skip lines 4 through 10 and enter the line 3 amount on line 11)	3	
4	Enter your New York State tax on the line 2 amount from the New York State tax rate schedule on page 59	4	
5	Subtract line 4 from line 3	5	
6	Enter \$662 on line 6	6	662
7	Subtract line 6 from line 5	7	
8	Enter the excess of line 1 over \$156,900	8	
9	Divide line 8 by \$50,000 and round the result to the fourth decimal place	9	
10	Multiply line 7 by line 9	10	
11	Add lines 4, 6, and 10	11	

- Tax computation worksheet 3

If your New York AGI (line **32**) is **more than \$313,850**, **but not more than \$2,092,800**, and your taxable income (line **37**) is **more than \$313,850**, then you must compute your tax using this worksheet.

WC	insticct.		
1	Enter your New York AGI from line 32	1	
2	Enter your taxable income from line 37	2	
3	Multiply line 2 by 6.85% (.0685) (Stop: If the line 1 amount is \$363,850 or more, skip lines 4 through 10 and enter the line 3 amount on line 11)	3	
4	Enter your New York State tax on the line 2 amount from the New York State tax rate schedule on page 59	4	
5	Subtract line 4 from line 3	5	
6	Enter \$976 on line 6	6	976
7	Subtract line 6 from line 5	7	
8	Enter the excess of line 1 over \$313,850	8	
9	Divide line 8 by \$50,000 and round the result to the fourth decimal place	9	
10	Multiply line 7 by line 9	10	
11	Add lines 4, 6, and 10	11	

Tay	computation	workshoot 4
Iax	COMBULATION	WUINSHEEL 4

(Stop: If the line 1 amount is \$2,142,800 or more, skip lines 4 through 10 and enter

Enter here and on line 38.

- line 6. If line 2 is more than \$156,900 but not more than \$313,850, enter \$976 on line 6. If line 2 is more than \$313,850, enter \$1604 on line 6.
- - 1 Add lines 4, 6, and 1011 _ Enter here and on line 38.

Tax computation - New York AGI of more than \$104,600 (continued)

Single and married filing separately

Tax computation worksheet 5
If your New York AGI (line 32) is more than \$104,600 , but not more than \$1,046,350 , and your taxable income (line 37) is \$209,250 or less , then you must compute your tax using this worksheet.
1 Enter your New York AGI from line 32 1
2 Enter your taxable income from line 37 2
Multiply line 2 by 6.65% (.0665) (Stop: If the line 1 amount is \$154,600 or more, skip lines 4 through 8 and enter the line 3 amount on line 9)
4 Enter your New York State tax on the line 2 amount from the New York State tax rate schedule on page 59
5 Subtract line 4 from line 3 5
6 Enter the excess of line 1 over \$104,600 6
7 Divide line 6 by \$50,000 and round the result to the fourth decimal place
8 Multiply line 5 by line 7 8
9 Add lines 4 and 8 9

Tax computation worksheet 6

If your New York AGI (line 32) is more than \$209,250, but not more than \$1,046,350, and your taxable income (line 37) is more than \$209,250, then you must compute your tax using this worksheet.

	rksheet.	
1	Enter your New York AGI from line 32 1	-
2	Enter your taxable income from line 37 2	
3	Multiply line 2 by 6.85% (.0685) (Stop: If the line 1 amount is \$259,250 or more, skip lines 4 through 10 and enter the line 3 amount on line 11)	_
4	Enter your New York State tax on the line 2 amount from the New York State tax rate schedule on page 59]
5	Subtract line 4 from line 3 5	
6	Enter \$487 on line 6	
7	Subtract line 6 from line 5 7	_
8	Enter the excess of line 1 over \$209,250 8	_
9	Divide line 8 by \$50,000 and round the result to the fourth decimal place 9	
10	Multiply line 7 by line 910	
11	Add lines 4, 6, and 10	-

Tax computation worksheet 7 -If your New York AGI (line 32) is more than \$1,046,350, then you must compute your tax using this worksheet. 1 Enter your New York AGI from line 32 1 _____ 2 Enter your taxable income from line 37 2 _____ 3 Multiply line 2 by 8.82% (.0882) (Stop: If the line 1 amount is \$1,096,350 or more, skip lines 4 through 10 and enter the line 3 amount on line 11) 3 _____ 4 Enter your New York State tax on the line 2 amount from the New York State tax rate schedule on page 59 4 5 Subtract line 4 from line 3 5 __ 6 If line 2 is **\$209,250 or less**, enter \$487 on line 6. If line 2 is more than \$209,250, enter \$905 on line 6. 6 Subtract line 6 from line 5 7 __ 8 Enter the excess of line 1 over \$1,046,350 8 __ Divide line 8 by \$50,000 and round the result to the fourth decimal place 9 _ Multiply line 7 by line 910 Enter here and on line 38.

Tax computation - New York AGI of more than \$104,600 (continued)

Head of household

Tax computation worksheet 8
If your New York AGI (line 32) is more than \$104,600 , but not more than \$1,569,550 , and your taxable income (line 37) is \$261,550 or less , then you must compute your tax using this worksheet.
1 Enter your New York AGI from line 32 1
2 Enter your taxable income from line 37 2
Multiply line 2 by 6.65% (.0665) (Stop: If the line 1 amount is \$154,600 or more, skip lines 4 through 8 and enter the line 3 amount on line 9)
4 Enter your New York State tax on the line 2 amount from the New York State tax rate schedule on page 59
5 Subtract line 4 from line 3 5
6 Enter the excess of line 1 over \$104,600 6
7 Divide line 6 by \$50,000 and round the result to the fourth decimal place
8 Multiply line 5 by line 7 8
9 Add lines 4 and 8 9 9

Tax computation worksheet 9

If your New York AGI (line 32) is more than \$261,550, but not more than \$1,569,550, and your taxable income (line 37) is more than \$261,550, then you must compute your tax using this worksheet.

worksheet.					
1	Enter your New York AGI from line 32	1			
2	Enter your taxable income from line 37	2			
3	Multiply line 2 by 6.85% (.0685) (Stop: If the line 1 amount is \$311,550 or more, skip lines 4 through 10 and enter the line 3 amount on line 11)	3			
4	Enter your New York State tax on the line 2 amount from the New York State tax rate schedule on page 59	4			
5	Subtract line 4 from line 3	5			
6	Enter \$706 on line 6	6	706		
7	Subtract line 6 from line 5	7			
8	Enter the excess of line 1 over \$261,550	8			
9	Divide line 8 by \$50,000 and round the result to the fourth decimal place				
10	Multiply line 7 by line 91	0			
11	Add lines 4, 6, and 10	1			

Tax computation worksheet 10 -If your New York AGI (line 32) is more than \$1,569,550, then you must compute your tax using this worksheet. 1 Enter your New York AGI from line 32 1 ___ 2 Enter your taxable income from line 37 2 ___ 3 Multiply line 2 by 8.82% (.0882) (Stop: If the line 1 amount is \$1,619,550 or more, skip lines 4 through 10 and enter the line 3 amount on line 11) 3 _____ 4 Enter your New York State tax on the line 2 amount from the New York State tax rate schedule on page 59 4 5 Subtract line 4 from line 3 5 6 If line 2 is **\$261,550 or less**, enter \$706 on line 6. If line 2 is more than \$261,550, enter \$1229 on line 6. 6 Subtract line 6 from line 5 7 ____ 8 Enter the excess of line 1 over \$1,569,550 8 __ Divide line 8 by \$50,000 and round the result to the fourth decimal place 9 _ Multiply line 7 by line 910

Enter here and on line 38.

Index

1099-G information	5
Account information	18 46 32 33
Business income or loss	18
Capital gain or loss Child and dependent care credit (NYS/NYC) Child's investment income College tuition credit/itemized deduction Common words and phrases Credits for businesses Credits for individuals	19 28 7 38 5 10 8
Debit cards Deceased taxpayers Definitions: resident, nonresident, or part-year resident Dependent exemption Direct deposit Disability income exclusion Disclaiming of spouse's debt Domicile	32 44 43 26 32 25 33 43
E-file	44 31 33
Family tax relief credit	8 21 22 14 45
Household credit (NYS)	27
Income percentage Innocent spouse relief Interest and penalties Interest income Interest income – State and local bonds and obligations IRA distributions Itemized deduction	28 44 33 18 23 19 26
Line instructions – Form IT-203	17 37 37 40
Lottery distributions 6, Lump-sum distributions	
MABSTOA pensions	ver 45 33 28 6
Online Services Ordinary dividends Other forms you may have to file Other gains and losses Other income	5 18 12 19 22

Other New York state taxes		28
Paid preparers (signature) (information)	35, 41,	46 44
Partnerships, limited liability partnerships, and limited liability companies		44
Part-year NYC resident tax		28
Part-year NYC school tax credit		31
Part-year resident income allocation worksheet		16
Part-year Yonkers resident income tax surcharge		29
Payment options		33
Penalties and interest		33
Pensions and annuities		
Pension and annuity income exclusion		24
Pensions of New York State and local governments and		
the federal government		24
Permanent place of abode	•••	43
Privacy notification		36
Private delivery services		36
Property tax freeze credit	•••	33
Public employee 414(h) retirement contributions	•••	23
QEZE (qualified empire zone enterprise)		11
Refundable credits (NYS and NYC)		31
Refund options		32
Collection of debts from your refund		33
Rounding	•••	5
Sales or use tax		29
School district names and codes	•••	47
S corporation shareholders		23
Signatures		35
Social security number		13
Special condition codes		14
Special accruals – full-year nonresidents		44
part-year residents		44
Standard deduction		26
Statute of limitations back	CO	ver
Subtractions	24-	-25
Tax computation – New York AGI of more than \$104,600	60	62
Tax due (amount you owe)		-02 33
Tax rate schedule (New York State)	•••	59
Tax table (New York State)	•••	51
Tax withheld (New York State, New York City, and Yonkers).	•••	31
Taxable income	•••	26
Taxes (other taxes (NYS and NYC))	•••	28
Third-party designee	•••	35
U.S. citizens abroad back		
U.S. nonresident aliens		45
Unemployment compensation		21
Voluntary contributions		30
Wage salaries, tips, etc.		17
When to file/Important dates back		
Where to file		
Who must file		6
Withholding allowances		31
· ·		00
Yonkers nonresident earnings tax		28

IT-203-I (2014) Instructions

New York State Department of Taxation and Finance Nonresident and Part-Year Resident Income Tax Return



When to file/Important dates

April 15, 2015

Date by which you must file your 2014 New York State income tax return and pay any amounts you owe without interest or penalty. If you cannot file by this date, you can get an automatic 6-month extension of time to file (to October 15, 2015) by filing IT-370, Application for Automatic Six-Month Extension of Time to File for

Individuals (see Need help? below).

June 15, 2015

Date by which you must file your 2014 New York State income tax return if you qualify to file your federal income tax return on June 15, 2015, because:

- 1) you are a U.S. citizen or resident alien and live outside the U.S. and Puerto Rico and your main place of business or post of duty is outside the U.S. and Puerto Rico, or
- 2) you are in the military service outside the U.S. and Puerto Rico when your 2014 return is due. The time to pay your New York State, New York City and Yonkers income tax, and any New York State or local sales or use tax is similarly automatically extended.

Military Personnel — For more information on extensions of time to file, see Publication 361, New York State Income Tax Information for Military Personnel and Veterans.

October 15, 2015

Date by which you must file your 2014 income tax return to avoid penalties and interest computed from the original due date if you filed IT-370, Application for Automatic Six-Month Extension of Time to File for Individuals, and paid any tax you owed.

April 15, 2015 June 15, 2015 **September 15, 2015** January 15, 2016

Your estimated MCTMT payments will now be due on these dates with your estimated income tax payments. These are the due dates for 2015 estimated tax payments. Generally, you must pay estimated income tax if you expect to owe at least \$300 of New York State or New York City or Yonkers income tax after deducting tax withheld and credits you are entitled to claim, or any amount of MCTMT.

Statute of limitations

Generally, you must file a claim for a credit or refund of an overpayment of income tax within the later of three years from the time you filed the return or two years from the time you paid the tax. If you did not file a return, you must file the claim for a credit or refund within two years from the time you paid the tax.

Need help?



Visit our Web site at www.tax.ny.gov

- get information and manage your taxes online
- check for new online services and features



Telephone assistance

Automated income tax refund status: (518) 457-5149

Personal Income Tax Information Center: (518) 457-5181

To order forms and publications: (518) 457-5431

Text Telephone (TTY) Hotline (for persons with

hearing and speech disabilities using a TTY): (518) 485-5082

Persons with disabilities: In compliance with the Americans with Disabilities Act, we will ensure that our lobbies, offices, meeting rooms, and other facilities are accessible to persons with disabilities. If you have questions about special accommodations for persons with disabilities, call the information center.

Where to file

If enclosing a payment (check or money order with Form IT-201-V), mail your return to:

STATE PROCESSING CENTER PO BOX 15555 **ALBANY NY 12212-5555**

If not enclosing a payment, mail your return to:

STATE PROCESSING CENTER PO BOX 61000 **ALBANY NY 12261-0001**

If you choose to use a private delivery service instead of the U.S. Postal Service to file your return, see page 36 for additional information.

